

MUTUAL FUND SERIES TRUST

AlphaCentric SWBC Municipal Opportunities Fund Class A: MUNAX Class C: MUNCX Class I: MUNIX

(the "Fund")

Supplement dated January 26, 2024 to the Prospectus, Summary Prospectus and Statement of Additional Information, each dated August 1, 2023.

The Board of Trustees of Mutual Fund Series Trust has concluded that it is in the best interests of the Fund and its shareholders that the Fund cease operations. The Board has determined to close the Fund and redeem all outstanding shares on or about February 27, 2024 ("Liquidation Date").

Effective immediately, the Fund will not accept any new investments and may no longer pursue its stated investment objective. The Fund will begin liquidating its portfolio and will invest in cash equivalents until all shares have been redeemed. Any capital gains will be distributed as soon as practicable to shareholders and reinvested in additional shares, unless you have previously requested payment in cash. Shares of the Fund are otherwise not available for purchase.

ANY SHAREHOLDERS WHO HAVE NOT REDEEMED OR EXCHANGED THEIR SHARES OF THE FUND PRIOR TO FEBRUARY 27, 2024 WILL HAVE THEIR SHARES AUTOMATICALLY REDEEMED AS OF THAT DATE, AND PROCEEDS WILL BE SENT TO THE ADDRESS OR ACCOUNT OF RECORD. If you have questions or need assistance, please contact the Fund at 1-844-223-8637.

IMPORTANT INFORMATION FOR RETIREMENT PLAN INVESTORS

If you are a retirement plan investor, you should consult your tax advisor regarding the consequences of a redemption of Fund shares. If you receive a distribution from an Individual Retirement Account or a Simplified Employee Pension (SEP) IRA, you must roll the proceeds into another Individual Retirement Account within sixty (60) days of the date of the distribution in order to avoid having to include the distribution in your taxable income for the year. If you receive a distribution from a 403(b)(7) Custodian Account (Tax-Sheltered account) or a Keogh Account, you must roll the distribution into a similar type of retirement plan within sixty (60) days in order to avoid disqualification of your plan and the severe tax consequences that it can bring. If you are the trustee of a Qualified Retirement Plan, you may reinvest the money in any way permitted by the plan and trust agreement.

You should read this Supplement in conjunction with the Prospectus, any Summary Prospectus and the Statement of Additional Information for the Fund, each dated August 1, 2023, as supplemented, which provide information that you should know about the Fund before investing. These documents are available upon request and without charge by calling the Fund toll-free at 1-844-223-8637 or by writing to 4221 North 203rd Street, Suite 100, Elkhorn, Nebraska 68022.

Please retain this Supplement for future reference.



ALPHACENTRIC INCOME OPPORTUNITIES FUND CLASS A: IOFAX CLASS C: IOFCX CLASS I: IOFIX

ALPHACENTRIC LIFESCI HEALTHCARE FUND CLASS A: LYFAX CLASS C: LYFCX CLASS I: LYFIX

ALPHACENTRIC SWBC MUNICIPAL OPPORTUNITIES FUND CLASS A: MUNAX CLASS C: MUNCX CLASS I: MUNIX

ALPHACENTRIC PREMIUM OPPORTUNITY FUND CLASS A: HMXAX CLASS C: HMXCX CLASS I: HMXIX

ALPHACENTRIC ROBOTICS AND AUTOMATION FUNDCLASS A: GNXAX CLASS C: GNXCX CLASS I: GNXIX

ALPHACENTRIC SYMMETRY STRATEGY FUND CLASS A: SYMAX CLASS C: SYMCX CLASS I: SYMIX

PROSPECTUS AUGUST 1, 2023

This Prospectus provides important information about the Funds that you should know before investing. Please read it carefully and keep it for future reference.

Neither the Commodity Futures Trading Commission nor the Securities and Exchange Commission has approved or disapproved these securities or determined if this Prospectus is truthful or complete. Any representation to the contrary is a criminal offense.

TABLE OF CONTENTS

FUND SUMMARY: ALPHACENTRIC INCOME OPPORTUNITIES FUND	1
FUND SUMMARY: ALPHACENTRIC LIFESCI HEALTHCARE FUND	8
FUND SUMMARY: ALPHACENTRIC SWBC MUNICIPAL OPPORTUNITIES FUND.	15
FUND SUMMARY: ALPHACENTRIC PREMIUM OPPORTUNITY FUND	22
FUND SUMMARY: ALPHACENTRIC ROBOTICS AND AUTOMATION FUND	27
FUND SUMMARY: ALPHACENTRIC SYMMETRY STRATEGY FUND	33
ADDITIONAL INFORMATION ABOUT THE FUNDS' PRINCIPAL INVESTMENT STRATEGIES AND RELATED RISKS	40
HOW TO BUY SHARES	73
HOW TO REDEEM SHARES	<i>78</i>
VALUING THE FUNDS' ASSETS	81
DIVIDENDS, DISTRIBUTIONS AND TAXES	81
MANAGEMENT OF THE FUNDS	82
FINANCIAL HIGHLIGHTS	87
APPENDIX A: INTERMEDIARY-SPECIFIC SALES CHARGE	
REDUCTIONS AND WAIVERS	
PRIVACY NOTICE	110
FOR MORE INFORMATION	112

FUND SUMMARY: ALPHACENTRIC INCOME OPPORTUNITIES FUND

Investment Objective: The Fund's objective is current income.

Fees and Expenses of the Fund: This table describes the fees and expenses that you may pay if you buy, hold, and sell shares of the Fund. You may pay other fees, such as brokerage commissions and other fees to financial intermediaries, which are not reflected in the table and Example below. You may qualify for sales charge discounts on purchases of Class A shares if you and your family invest, or agree to invest in the future, at least \$50,000 in the Fund. More information about these and other discounts is available from your financial professional and is included in the section of the Fund's prospectus entitled How to Buy Shares on page 73 and Appendix A – Intermediary-Specific Sales Charge Reductions and Waivers, and in the sections of the Fund's Statement of Additional Information entitled Reduction of Up-Front Sales Charge on Class A Shares on page 56 and Waiver of Up-Front Sales Charge on Class A Shares on page 57.

Shareholder Fees	Class	Class	Class
(fees paid directly from your investment)	A	C	I
Maximum Sales Charge (Load) Imposed on Purchases (as a % of offering price)	4.75%	None	None
Maximum Deferred Sales Charge (Load)	1.00%1	None	None
Maximum Sales Charge (Load) Imposed on Reinvested Dividends and other Distributions	None	None	None
Redemption Fee	None	None	None
Annual Fund Operating Expenses (expenses that you pay each year as a percentage of the value of your investment)			-
Management Fees	1.30%	1.30%	1.30%
Distribution and Service (12b-1) Fees	0.25%	1.00%	None
Other Expenses	0.63%	0.63%	0.63%
Interest Expense	0.16%	0.16%	0.16%
Remaining Other Expenses	0.47%	0.47%	0.47%
Total Annual Fund Operating Expenses	2.18%	2.93%	1.93%
Fee Waiver and/or Expense Reimbursement ²	(0.28)%	(0.28)%	(0.28)%
Total Annual Fund Operating Expenses After Fee Waiver and/or Expense Reimbursement	1.90%	2.65%	1.65%

The 1.00% maximum deferred sales charge may be assessed in the case of investments at or above the \$1 million breakpoint (where you do not pay an initial sales charge) on shares redeemed within eighteen months of purchase.

Example: This Example is intended to help you compare the cost of investing in the Fund with the cost of investing in other mutual funds. The Example assumes that you invest \$10,000 in the Fund for the time periods indicated, and then hold or redeem all of your shares at the end of those periods. The Example only accounts for the Fund's expense limitation in place through its expiration period, July 31, 2024, and then depicts the Fund's total annual expenses thereafter. The Example also assumes that your investment has a 5% return each year and that the Fund's operating expenses remain the same. Although your actual costs may be higher or lower, based on these assumptions your costs would be:

Year	Class A	Class C	Class I
1	\$659	\$268	\$168
3	\$1,099	\$880	\$579
5	\$1,565	\$1,518	\$1,016
10	\$2,848	\$3,232	\$2,231

<u>Portfolio Turnover</u>: The Fund pays transaction costs, such as commissions, when it buys and sells securities (or "turns over" its portfolio). A higher portfolio turnover may indicate higher transaction costs and may result in higher taxes when Fund shares are held in a taxable

AlphaCentric Advisors LLC (the "Advisor") has contractually agreed to waive management fees and/or reimburse expenses of the Fund to the extent necessary to limit total annual fund operating expenses (excluding brokerage costs; underlying fund expenses; borrowing costs, such as (a), interest and (b) dividends on securities sold short; taxes; and, extraordinary expenses) at 1.74%, 2.49% and 1.49% of the Class A Shares Class, C Shares and Class I Shares, respectively, through July 31, 2024. This agreement may be terminated by the Trust's Board of Trustees only on 60 days' written notice to the Advisor, by the Advisor with the consent of the Board of Trustees, or upon the termination of the Management Agreement between the Trust and the Advisor. Fee waivers and expense reimbursements are subject to possible recoupment by the Advisor from the Fund in future years on a rolling three-year basis (within the three years after the fees have been waived or reimbursed) so long as such recoupment does not cause the Fund's expense ratio (after the repayment is taken into account) to exceed the lesser of either: (i) the Fund's expense limitation at the time such expenses were waived or (ii) the Fund's current expense limitation at the time of recoupment.

account. These costs, which are not reflected in annual fund operating expenses or in the Example, affect the Fund's performance. The portfolio turnover rate of the Fund for the fiscal year ended March 31, 2023 was 0% of the average value of its portfolio.

Principal Investment Strategies:

The Fund seeks to achieve its investment objective by primarily investing in asset-backed fixed income securities, such as securities backed by credit card receivables, automobiles, aircraft, student loans, equipment leases, and agency and non-agency residential and commercial mortgages. Asset-backed securities in which the Fund may invest also include collateralized debt obligations ("CDOs"), collateralized loan obligations ("CLOs") and privately-offered collateralized loans. The allocation of the Fund's investments in these various asset classes depends on the view of the Fund's investment sub-advisor, Garrison Point Capital, LLC ("Sub-Advisor"), as to which asset classes offer the best risk-adjusted values in the marketplace at a given time. However, the Fund expects to focus its investments in non-agency residential mortgage backed securities. Under normal circumstances, the Fund invests over 25% of its assets in residential mortgage-backed securities (agency and non-agency) and commercial mortgage-backed securities. The Fund may be 100% invested in debt securities.

The Fund may also invest in corporate debt securities; U.S. Treasury and agency securities; structured notes; real estate investment trusts ("REITs"); preferred stock; repurchase and reverse repurchase agreements; investment companies that invest in fixed income securities (including affiliated and unaffiliated funds); and over-the-counter and exchange-traded derivative instruments. The Fund uses derivatives for hedging purposes. The Fund may hedge against rising interest rates through interest rate swaps, interest rate-linked futures and options. The Fund may hedge against rising default rates through credit default swaps, total return swaps linked to an asset or asset class that is representative of the default risks faced by the Fund, and credit spread options. The Fund may also use one or more of these derivatives as a substitute for a security or asset class (commonly referred to as "a substitution hedge"). In addition, the Fund may take short positions in exchange-traded funds ("ETFs") including inverse and leveraged ETFs to hedge interest rate and general market risks as well as to capitalize on an expected decline in security prices.

The Fund may invest in securities of any maturity or duration. The Fund does not limit its investments to a particular credit quality and may invest in distressed asset backed securities and other below investment grade securities (commonly referred to as "junk") without limitation. Below investment grade securities are those rated below Baa3 by Moody's Investor Services or equivalently by another nationally recognized statistical rating organization as well as non-rated securities. The Fund may invest in securities backed by sub-prime mortgages. The Fund may hold up to 15% of its net assets in illiquid investments.

In selecting securities for investment, the Sub-Advisor favors investments it believes are undervalued and have the potential to produce consistent returns in most interest rate environments. The Sub-Advisor selects those securities for investment that it believes offer the best risk/return opportunity based on its analyses of a variety of factors including collateral quality, duration, structure, excess interest, credit support, potential for greater upside and less downside capture, liquidity, and market conditions. The Sub-Advisor attempts to diversify geographically and, with respect to asset backed securities, among servicing institutions. The Fund intends to hold the securities in its portfolio until maturity but may sell the securities held in its portfolio when the opportunity to capture outsized returns exists, or when necessitated by asset flows into or out of the Fund.

Distribution Policy: The Fund's distribution policy is to make twelve monthly distributions to shareholders. The Fund may, at the discretion of management, target a specific level of monthly distributions (including any return of capital) from time to time. Shareholders receiving periodic payments from the Fund may be under the impression that they are receiving net profits. However, all or a portion of a distribution may consist of a return of capital. Shareholders should not assume that the source of a distribution from the Fund is net profit. For more information about the Fund's distribution policy, please turn to "Additional Information About the Funds' Principal Investment Strategies and Related Risks – Principal Investment Strategies – AlphaCentric Income Opportunities Fund – Distribution Policy and Goals" section in this Prospectus.

Principal Risks of Investing in the Fund:

As with any mutual fund, there is no guarantee that the Fund will achieve its objective. Investment markets are unpredictable, and there will be certain market conditions where the Fund will not meet its investment objective and will lose money. The Fund's net asset value ("NAV") and returns will vary and you could lose money on your investment in the Fund and those losses could be significant.

The following summarizes the principal risks of investing in the Fund. These risks could adversely affect the net asset value, total return and the value of the Fund and your investment.

Acquired Funds Risk. Because the Fund may invest in other investment companies such as ETFs, the value of your investment will fluctuate in response to the performance of the acquired funds. Investing in acquired funds involves certain additional expenses and certain tax results that would not arise if you invested directly in the securities of the acquired funds.

Affiliated Investment Company Risk. The Fund may invest in affiliated underlying funds (the "Affiliated Funds"), unaffiliated underlying funds, or a combination of both. The Advisor, therefore, is subject to conflicts of interest in allocating the Fund's assets among the Affiliated Funds. The Advisor will receive more revenue to the extent it selects Affiliated Fund rather than an unaffiliated fund for inclusion in the Fund's portfolio. In addition, the Advisor may have an incentive to allocate the Fund's assets to those Affiliated Funds for which the net advisory fees payable to the Advisor are higher than the fees payable by other Affiliated Funds.

Asset-Backed and Mortgage-Backed Security Risk. When the Fund invests in mortgage-backed securities and asset-backed securities, including CLOs and CDOs, the Fund is subject to the risk that, if the underlying borrowers fail to pay interest or repay principal, the assets backing these securities may not be sufficient to support payments on the securities. Subordinate security classes (tranches) are highly sensitive to default and recovery rates on the underlying pool of assets because the more senior classes are generally entitled to receive payment before the subordinate classes. The liquidity of these assets may decrease over time.

Mortgage-backed securities represent participating interests in pools of residential mortgage loans, some of which are guaranteed by the U.S. government, its agencies or instrumentalities. However, the guarantee of these types of securities relates to the principal and interest payments and not the market value of such securities. In addition, the guarantee only relates to the mortgage-backed securities held by the Fund and not the purchase of shares of the Fund.

Mortgage-backed securities do not have a fixed maturity and their expected maturities may vary when interest rates rise or fall. An increased rate of prepayments on the Fund's mortgage-backed securities will result in an unforeseen loss of interest income to the Fund as the Fund may be required to reinvest assets at a lower interest rate. A decreased rate of prepayments lengthens the expected maturity of a mortgage-backed security. The prices of mortgage-backed securities may decrease more than prices of other fixed-income securities when interest rates rise. The liquidity of mortgage-backed securities may change over time.

CDOs and CLOs Risk. CDOs and CLOs are securities backed by an underlying portfolio of debt and loan obligations, respectively. CDOs and CLOs issue classes or "tranches" that vary in risk and yield and may experience substantial losses due to actual defaults, decrease of market value due to collateral defaults and removal of subordinate tranches, market anticipation of defaults and investor aversion to CDO and CLO securities as a class. The risks of investing in CDOs and CLOs depend largely on the tranche invested in and the type of the underlying debts and loans in the tranche of the CDO or CLO, respectively, in which the Fund invests. CDOs and CLOs also carry risks including, but not limited to, interest rate risk and credit risk.

Concentration Risk. Concentration risk results from maintaining exposure to the performance of the residential and commercial mortgages held in the mortgage-backed securities in which the Fund will invest. The risk of concentrating in these types of investments is that the Fund will be susceptible to the risks associated with mortgage-backed securities as discussed above.

Credit Default Swap Risk. Credit default swaps ("CDS") are typically two-party financial contracts that transfer credit exposure between the two parties. Under a typical CDS, one party (the "seller") receives pre-determined periodic payments from the other party (the "buyer"). The seller agrees to make compensating specific payments to the buyer if a negative credit event occurs, such as the bankruptcy or default by the issuer of the underlying debt instrument. The use of CDS involves investment techniques and risks different from those associated with ordinary portfolio security transactions, such as potentially heightened counterparty, concentration and exposure risks.

Credit Risk. Credit risk is the risk that the issuer of a security and other instrument will not be able to make principal and interest payments when due. Credit risk may be substantial for the Fund, particularly with respect to the non-agency residential mortgage-backed securities in which the Fund invests.

Derivatives Risk. The use of derivative instruments involves risks different from, or possibly greater than, the risks associated with investing directly in securities and other traditional investments. These risks include (i) the risk that the counterparty to a derivative transaction may not fulfill its contractual obligations; (ii) risk of mispricing or improper valuation; and (iii) the risk that changes in the value of the derivative may not correlate perfectly with the underlying asset, rate or index. Derivative prices are highly volatile and may fluctuate substantially during a short period of time. Such prices are influenced by numerous factors that affect the markets, including, but not limited to: changing supply and demand relationships; government programs and policies; national and international political and economic events, changes in interest rates, inflation and deflation and changes in supply and demand relationships. Trading derivative instruments involves risks different from, or possibly greater than, the risks associated with investing directly in securities.

Distribution Policy Risk. The Fund may, at the discretion of management, target a specific level of monthly distributions (including any return of capital) from time to time. *Shareholders receiving periodic payments from the Fund may be under the impression that they are receiving net profits. However, all or a portion of a distribution may consist of a return of capital (i.e., from your original investment). Shareholders should not assume that the source of a distribution from the Fund is net profit.* Shareholders should note that return of capital will reduce the tax basis of their shares and potentially increase the taxable gain, if any, upon disposition of their shares.

Fixed Income Risk. When the Fund invests in fixed income securities, the value of your investment in the Fund will fluctuate with changes in interest rates. Typically, a rise in interest rates causes a decline in the value of fixed income securities owned by the Fund.

In general, the market price of fixed income securities with longer maturities will increase or decrease more in response to changes in interest rates than shorter-term securities. Other risk factors include credit risk (the debtor may default) and prepayment risk (the debtor may pay its obligation early, reducing the amount of interest payments). These risks could affect the value of a particular investment by the Fund, possibly causing the Fund's share price and total return to be reduced and fluctuate more than other types of investments.

Extension Risk. Extension risk is the risk that an issuer will exercise its right to repay principal on a fixed rate obligation held by the Fund later than expected. Extension risk may impact the Fund's profits and/or require it to pay higher yields than were expected.

Futures Contract Risk. The Fund's use of futures involves risks different from, or possibly greater than, the risks associated with investing directly in securities and other traditional investments. These risks include (i) leverage risk (ii) risk of mispricing or improper valuation; and (iii) the risk that changes in the value of the futures contract may not correlate perfectly with the underlying index. Investments in futures involve leverage, which means a small percentage of assets invested in futures can have a disproportionately large impact on the Fund. This risk could cause the Fund to lose more than the principal amount invested. Futures contracts may become mispriced or improperly valued when compared to the adviser's expectation and may not produce the desired investment results. Additionally, changes in the value of futures contracts may not track or correlate perfectly with the underlying index because of temporary, or even long-term, supply and demand imbalances and because futures do not pay dividends unlike the stocks upon which they are based.

Hedging Risk. Hedging is a strategy in which the Fund uses securities or derivatives to reduce the risks associated with other Fund holdings. There can be no assurance that the Fund's hedging strategy will reduce risk or that hedging transactions will be either available or cost effective. The Fund is not required to use hedging and may choose not to do so.

Industry Concentration Risk. A fund that concentrates its investments in an industry or group of industries is more vulnerable to adverse market, economic, regulatory, political or other developments affecting such industry or group of industries than a fund that invests its assets more broadly.

Inverse ETF Risk. Investments in inverse ETFs will prevent the Fund from participating in market-wide or sector-wide gains and may not prove to be an effective hedge. Because of mathematical compounding, and because inverse ETFs have a single day investment objective to track the performance of a multiple of an index, the performance of an inverse ETF for periods greater than a single day is likely to be greater than or less than the actual multiple of the index even before accounting for the ETF's fees and expenses. Compounding will cause longer term results to vary significantly from the stated multiple of the index particularly during periods of higher index volatility.

Junk Bond Risk. Lower-quality bonds, known as "high yield" or "junk" bonds, present greater risk than bonds of higher quality, including an increased risk of default. An economic downturn or period of rising interest rates could adversely affect the market for these bonds and reduce the Fund's ability to sell its bonds. The lack of a liquid market for these bonds could decrease the Fund's share price.

Leverage Risk. The use of leverage by the Fund, such as borrowing money to purchase securities or the use of options, will cause the Fund to incur additional expenses and magnify the Fund's gains or losses.

Leveraged ETF Risk. Investing in leveraged ETFs will amplify the Fund's gains and losses. Most leveraged ETFs "reset" daily. Due to the effect of compounding, their performance over longer periods of time can differ significantly from the performance of their underlying index or benchmark during the same period of time. A leveraged ETF will lose money when the level of the underlying index is flat. Longer holding periods, higher index volatility, and greater leverage each exacerbate the impact of compounding on the Fund's returns.

Liquidity Risk. Liquidity risk exists when particular investments are difficult to sell. Although most of the Fund's securities must be liquid at the time of investment, the Fund may purchase illiquid investments and securities may become illiquid after purchase by the Fund, particularly during periods of market turmoil. When the Fund holds illiquid investments, the Fund's investments may be harder to value, especially in changing markets, and if the Fund is forced to sell these investments to meet redemptions or for other cash needs, the Fund may suffer a loss. In addition, when there is illiquidity in the market for certain securities, the Fund, due to limitations on investments in illiquid investments, may be unable to achieve its desired level of exposure to a certain sector. Some investments held by the Fund may be difficult to sell, or illiquid, particularly during times of market turmoil. Illiquid investments may also be difficult to value. If the Fund is forced to sell an illiquid asset to meet redemption requests or other cash needs, the Fund may be forced to sell at a loss.

Management Risk. The portfolio manager's judgments about the attractiveness, value and potential appreciation of particular stocks or other securities in which the Fund invests or sells short may prove to be incorrect and there is no guarantee that the portfolio manager's judgment will produce the desired results.

Market Risk. Overall market risks may also affect the value of the Fund. Factors such as domestic economic growth and market conditions, interest rate levels and political events affect the securities markets.

Options Risk. There are risks associated with the Fund's options-based hedging strategy. This strategy involves the sale and purchase of call and put options on ETFs, indices, interest rates and volatility. Generally, options may not be an effective hedge because they may have imperfect correlation to the value of the Fund's portfolio securities. Additionally, the underlying reference instrument on which the option is based may have imperfect correlation to the value of the Fund's portfolio securities. As the buyer of a call option, the Fund risks losing the entire premium invested in the option if the underlying reference instrument does not rise above the strike price, which means the option will expire worthless. As the buyer of a put option, the Fund risks losing the entire premium invested in the option if the underlying reference instrument does not fall below the strike price, which means the option will expire worthless. Additionally, purchased options may decline in value due to changes in price of the underlying reference instrument, passage of time and changes in volatility. As a seller (writer) of a put option, the Fund will lose money if the value of the underlying reference instrument falls below the strike price. As a seller (writer) of a call option, the Fund will lose money if the value of the underlying reference instrument rises above the strike price. The Fund's losses are potentially large in a written put transaction and potentially unlimited in an unhedged written call transaction. Option premiums are treated as short-term capital gains and when distributed to shareholders, are usually taxable as ordinary income, which may have a higher tax rate than long-term capital gains for shareholders holding Fund shares in a taxable account. Options are also subject to leverage and volatility risk, liquidity risk, tracking risk, and sub-strategy risk.

Options Market Risk. Markets for options and options on futures may not always operate on a fair and orderly basis. At times, prices for options and options on futures may not represent fair market value and prices may be subject to manipulation, which may be extreme under some circumstances. The dysfunction and manipulation of volatility and options markets may make it difficult for the fund to effectively implement its investment strategy and achieve its objectives and could potentially lead to significant losses.

Over-the-Counter ("OTC") **Trading Risk.** Certain of the derivatives in which the Fund may invest may be traded (and privately negotiated) in the OTC market. While the OTC derivatives market is the primary trading venue for many derivatives, it is largely unregulated. As a result, and similar to other privately negotiated contracts, the Fund is subject to counterparty credit risk with respect to such derivative contracts.

Preferred Stock Risk. The value of preferred stocks will fluctuate with changes in interest rates. Typically, a rise in interest rates causes a decline in the value of preferred stock. Preferred stocks are also subject to credit risk, which is the possibility that an issuer of preferred stock will fail to make its dividend payments.

Prepayment Risk. Prepayment risk is the risk that principal on a debt obligation may be repaid earlier than anticipated. Prepayment risk may impact the Fund's profits and/or require it to pay higher yields than were expected.

Real Estate and REIT Risk. The Fund is subject to the risks of the real estate market as a whole, such as taxation, regulations and economic and political factors that negatively impact the real estate market and the direct ownership of real estate. These may include decreases in real estate values, overbuilding, rising operating costs, interest rates and property taxes. In addition, some real estate related investments are not fully diversified and are subject to the risks associated with financing a limited number of projects. Investing in REITs involves certain unique risks in addition to those associated with the real estate sector generally. REITs whose underlying properties are concentrated in a particular industry or region are also subject to risks affecting such industries and regions. REITs (especially mortgage REITs) are also subject to interest rate risks. By investing in REITs through the Fund, a shareholder will bear expenses of the REITs in addition to Fund expenses.

Regulatory Risk. Changes in the laws or regulations of the United States or other countries, including any changes to applicable tax laws and regulations, could impair the ability of the Fund to achieve its investment objective and could increase the operating expenses of the Fund.

Repurchase and Reverse Repurchase Agreements Risk. The Fund may enter into repurchase agreements in which it purchases a security (known as the "underlying security") from a securities dealer or bank. In the event of a bankruptcy or other default by the seller of a repurchase agreement, the Fund could experience delays in liquidating the underlying security and losses in the event of a decline in the value of the underlying security while the Fund is seeking to enforce its rights under the repurchase agreement. Reverse repurchase agreements involve the sale of securities held by the Fund with an agreement to repurchase the securities at an agreed-upon price, date and interest payment, and involve the risk that (i) the other party may fail to return the securities in a timely manner, or at all, and (ii) the market value of assets that are required to be repurchased decline below the purchase price of the asset that has to be sold, resulting in losses to the Fund.

Security Risk. The value of the Fund may decrease in response to the activities and financial prospects of an individual security in the Fund's portfolio.

Structured Note Risk. Structured notes are subject to credit risk, default risk, adverse changes in the index or reference asset to which payments are linked, and may involve leverage risk.

Sub-Prime Mortgage Risk. Lower-quality notes, such as those considered "sub-prime" are more likely to default than those considered "prime" by a rating evaluation agency or service provider. An economic downturn or period of rising interest rates could adversely affect the market for sub-prime notes and reduce the Fund's ability to sell these securities. The lack of a liquid market for these securities

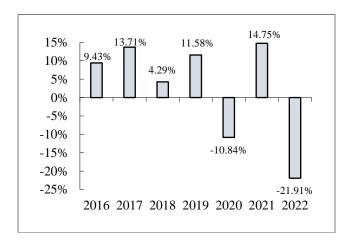
could decrease the Fund's share price. Additionally, borrowers may seek bankruptcy protection which would delay resolution of security holder claims and may eliminate or materially reduce liquidity.

U.S. Agency Securities Risk. The Fund may invest in U.S. government or agency obligations. Securities issued or guaranteed by federal agencies and U.S. government sponsored entities are not usually backed by the full faith and credit of the U.S. government.

Volatility Risk. Using derivatives that can create leverage, which can amplify the effects of market volatility on the Fund's share price and make the Fund's returns more volatile, which means that the Fund's performance may be subject to substantial short term changes up or down.

Performance: The bar chart shown below provides an indication of the risks of investing in the Fund by showing the total return of its Class A shares for each full calendar year since inception. Although Class C and Class I shares have similar annual returns to Class A shares because the classes are invested in the same portfolio of securities, the returns for Class C and Class I shares are different from Class A shares because Class C and Class I shares have different expenses than Class A shares. The accompanying table shows how the Fund's average annual returns compare over time with those of a broad-based market index. Sales charges are reflected in the information shown below in the table, but the information shown in the bar chart does not reflect sales charges and, if it did, returns would be lower. How the Fund has performed in the past (before and after taxes) is not necessarily an indication of how it will perform in the future. Updated performance information is available at no cost by calling 1-844-ACFUNDS (844-223-8637).

AlphaCentric Income Opportunities Fund Annual Total Returns



During the period shown in the bar chart, the highest return for a quarter was 20.92% (quarter ended June 30, 2020), and the lowest return for a quarter was (36.22)% (quarter ended March 31, 2020). The Fund's Class Shares A year-to-date return for the period ended June 30, 2023 was (2.14)%.

AlphaCentric Income Opportunities Fund Average Annual Total Returns (for the periods ended December 31, 2022)

			Since Inception
Class A Shares	1 Year	5 Year	(5/28/15)
Return Before Taxes	(25.64)%	(2.40)%	2.63%
Return After Taxes on Distributions	(26.36)%	(3.75)%	1.04%
Return After Taxes on Distributions and Sale of Fund Shares	(15.15)%	(2.29)%	1.39%
Class C Shares			
Return Before Taxes	(22.51)%	(2.19)%	2.52%
Class I Shares			
Return Before Taxes	(21.68)%	(1.21)%	3.55%
Bloomberg US Aggregate Bond Index (reflects no deduction for fees, expenses or taxes)	(13.01)%	0.02%	0.78%

After-tax returns are calculated using the highest historical individual federal marginal income tax rate and do not reflect the impact of state and local taxes. Actual after-tax returns depend on a shareholder's tax situation and may differ from those shown. After-tax returns

are not relevant for shareholders who hold Fund shares in tax-deferred accounts or to shares held by non-taxable entities. After-tax returns are only shown for Class A shares. After-tax returns for other share classes will vary.

Advisor: AlphaCentric Advisors LLC is the Fund's investment advisor.

Sub-Advisor: Garrison Point Capital, LLC is the Fund's investment sub-advisor.

Portfolio Managers: Garrett Smith, Principal and Portfolio Manager of the Sub-Advisor, and Brian Loo, Portfolio Manager of the Sub-Advisor, are the Fund's Portfolio Managers and are jointly and primarily responsible for the day-to-day management of the Fund's portfolio. They have served the Fund in this capacity since the Fund commenced operations in May 2015.

Purchase and Sale of Fund Shares: The minimum initial investment in all share classes of the Fund is \$2,500 for regular and tax-deferred plans, such as IRA and 401(k) accounts, and \$100 for an automatic investment plan account. The minimum subsequent investment in all share classes of the Fund is \$100. You may purchase and redeem shares of the Fund on any day that the New York Stock Exchange is open. Redemption requests may be made in writing, by telephone or through a financial intermediary to the Fund or the Transfer Agent and will be paid by check or wire transfer.

Tax Information: Dividends and capital gain distributions you receive from the Fund, whether you reinvest your distributions in additional Fund shares or receive them in cash, are taxable to you at either ordinary income or capital gains tax rates unless you are investing through a tax-deferred plan such as an IRA or 401(k) plan. If you are investing in a tax-deferred plan, distributions may be taxable upon withdrawal from the plan.

Payments to Broker-Dealers and Other Financial Intermediaries: If you purchase the Fund through a broker-dealer or other financial intermediary (such as a bank), the Fund and its related companies may pay the intermediary for the sale of Fund shares and related services. These payments may create a conflict of interest by influencing the broker-dealer or other intermediary and your salesperson to recommend the Fund over another investment. Ask your salesperson or visit your financial intermediary's website for more information.

FUND SUMMARY: ALPHACENTRIC LIFESCI HEALTHCARE FUND

Investment Objective: The Fund's investment objective is long-term capital appreciation.

Fees and Expenses of the Fund: This table describes the fees and expenses that you may pay if you buy, hold, and sell shares of the Fund. You may pay other fees, such as brokerage commissions and other fees to financial intermediaries, which are not reflected in the table and Example below. You may qualify for sales charge discounts on purchases of Class A shares if you and your family invest, or agree to invest in the future, at least \$50,000 in the Fund. More information about these and other discounts is available from your financial professional and is included in the section of the Fund's prospectus entitled How to Buy Shares on page 73 and "Appendix A – Intermediary-Specific Sales Charge Reductions and Waivers" and in the sections of the Fund's Statement of Additional Information entitled Reduction of Up-Front Sales Charge on Class A Shares on page 56 and Waiver of Up-Front Sales Charge on Class A Shares on page 57.

Shareholder Fees	Class	Class	Class
(fees paid directly from your investment)	A	C	I
Maximum Sales Charge (Load) Imposed on Purchases (as a % of offering price)	5.75%	None	None
Maximum Deferred Sales Charge (Load)	$1.00\%^{1}$	None	None
Maximum Sales Charge (Load) Imposed on Reinvested Dividends and other Distributions	None	None	None
Redemption Fee	None	None	None
Annual Fund Operating Expenses (expenses that you pay each year as a percentage of the value of your investment)			
Management Fees	1.25%	1.25%	1.25%
Distribution and Service (12b-1) Fees	0.25%	1.00%	0.00%
Other Expenses	0.50%	0.50%	0.50%
Total Annual Fund Operating Expenses	2.00%	2.75%	1.75%
Fee Waiver and/or Expense Reimbursement ²	(0.35)%	(0.35)%	(0.35)%
Total Annual Fund Operating Expenses After Fee Waiver and/or Expense Reimbursement	1.65%	2.40%	1.40%

The 1.00% maximum deferred sales charge may be assessed in the case of investments at or above the \$1 million breakpoint (where you do not pay an initial sales charge) on shares redeemed within eighteen months of purchase.

Example: This Example is intended to help you compare the cost of investing in the Fund with the cost of investing in other mutual funds. The Example assumes that you invest \$10,000 in the Fund for the time periods indicated, and then hold or redeem all of your shares at the end of those periods. The Example only accounts for the Fund's expense limitation in place through its expiration period, July 31, 2024, and then depicts the Fund's total annual expenses thereafter. The Example also assumes that your investment has a 5% return each year and that the Fund's operating expenses remain the same. Although your actual costs may be higher or lower, based on these assumptions your costs would be:

<u>Year</u>	Class A	Class C	Class I
1	\$733	\$243	\$143
3	\$1,135	\$820	\$517
5	\$1,560	\$1,424	\$916
10	\$2,742	\$3,055	\$2,033

<u>Portfolio Turnover</u>: The Fund pays transaction costs, such as commissions, when it buys and sells securities (or "turns over" its portfolio). A higher portfolio turnover may indicate higher transaction costs and may result in higher taxes when Fund shares are held in a taxable

AlphaCentric Advisors LLC (the "Advisor") has contractually agreed to waive management fees and/or reimburse expenses of the Fund to the extent necessary to limit total annual fund operating expenses (excluding brokerage costs; underlying fund expenses; borrowing costs, such as (a), interest and (b) dividends on securities sold short; taxes; and, extraordinary expenses) at 1.65%, 2.40% and 1.40% of the Class A Shares Class, C Shares and Class I Shares, respectively, through July 31, 2024. This agreement may be terminated by the Trust's Board of Trustees only on 60 days' written notice to the Advisor, by the Advisor with the consent of the Board of Trustees, or upon the termination of the Management Agreement between the Trust and the Advisor. Fee waivers and expense reimbursements are subject to possible recoupment by the Advisor from the Fund in future years on a rolling three-year basis (within the three years after the fees have been waived or reimbursed) so long as such recoupment does not cause the Fund's expense ratio (after the repayment is taken into account) to exceed the lesser of either: (i) the Fund's expense limitation at the time of recoupment.

account. These costs, which are not reflected in annual fund operating expenses or in the Example, affect the Fund's performance. The portfolio turnover rate of the Fund for the fiscal year ended March 31, 2023 was 142% of the average value of its portfolio.

Principal Investment Strategies:

The Fund seeks to achieve its investment objective by investing in the life sciences and healthcare related companies that the Fund's investment sub-advisor, LifeSci Fund Management LLC (the "Sub-Advisor"), believes to have potential to appreciate in value. Under normal market conditions, the Fund invests at least 80% of its net assets plus borrowings for investment purposes in the securities of companies in the life sciences and healthcare sectors, which the Fund defines to be the category of companies related to producing or supplying facilities, supplies, technology, pharmaceuticals, equipment, devices or services for the preservation and care of a person's or animal's health. The Fund invests in equity securities, primarily common stock, of these companies and may also invest, from time to time, in exchange traded funds ("ETFs") that primarily invest in these companies. The Fund defines life sciences and healthcare companies to include those companies that are expected to derive 50% or more of their revenue from life sciences and healthcare related products and services. These companies may include development stage companies, which are entities devoting substantially all of their efforts establishing a business for which commercial operations have not commenced or no significant revenue is being generated.

The Fund may invest up to 15% of the Fund's net assets in private and other companies whose securities may have legal or contractual restrictions on resale or are otherwise illiquid such as initial public offerings ("IPOs"), mezzanine financing offerings and other structured transactions. The Fund may invest in securities of companies of any market capitalization and in foreign companies either directly or through American Depositary Receipts ("ADRs").

The Fund concentrates its investments (i.e., invests more than 25% of its assets) in the biotech and pharmaceutical; health care facilities and services; and medical equipment and devices industries, collectively. Each of these industries are commonly categorized within the healthcare sector because they share similar distribution channels and regulatory constraints.

For hedging purposes or when the Sub-Advisor anticipates significant price changes due to company or market moving events, the Fund may also invest in inverse ETFs and purchase and sell call and put options on equity securities of life sciences and healthcare companies.

The Sub-Advisor begins the investment selection process by systematically screening the universe of life sciences and healthcare companies using fundamental scientific and medical literature review, and input from leading scientific and medical experts to identify highly innovative thematic areas of interest. Financial analysis, market projections and corporate diligence are then performed to select the Fund's investments.

The Fund actively trades its portfolio investments, which may lead to higher transaction costs that may affect the Fund's performance.

Principal Risks of Investing in the Fund:

As with any mutual fund, there is no guarantee that the Fund will achieve its objective. Investment markets are unpredictable and there will be certain market conditions where the Fund will not meet its investment objective and will lose money. The Fund's net asset value ("NAV") and returns will vary and you could lose money on your investment in the Fund and those losses could be significant.

The following summarizes the principal risks of investing in the Fund. These risks could adversely affect the net asset value, total return and the value of the Fund and your investment.

Acquired Fund Risk. Because the Fund may invest in other investment companies, the value of your investment will fluctuate in response to the performance of the acquired funds. Investing in acquired funds involves certain additional expenses and certain tax results that would not arise if you invested directly in the securities of the acquired funds.

ADRs Risk. ADRs, which are typically issued by a bank, are certificates that evidence ownership of shares of a foreign company and are alternatives to purchasing foreign securities directly in their national markets and currencies. ADRs are subject to the same risks as direct investment in foreign companies and involve risks that are not found in investments in U.S. companies.

Development Stage Company Risk. The Fund may invest a substantial portion of the portfolio in development stage companies that are not generating meaningful revenue.

Equity Security Risk. Common stocks are susceptible to general stock market fluctuations and to volatile increases and decreases in value as market confidence in and perceptions of their issuers change. Warrants and rights may expire worthless if the price of a common stock is below the conversion price of the warrant or right. Investor perceptions are based on various and unpredictable factors, including expectations regarding government, economic, monetary and fiscal policies; inflation and interest rates; economic expansion or contraction and global or regional political, economic and banking crises.

ETF Risk. The ETFs ("Underlying Funds") in which the Fund invests are subject to investment advisory and other expenses, which will be indirectly paid by the Fund. As a result, the cost of investing in the Fund will be higher than the cost of investing directly in the Underlying

Funds and may be higher than other mutual funds that invest directly in stocks and bonds. Each of the Underlying Funds is subject to its own specific risks, but the Sub-Advisor expects the principal investments risks of such Underlying Funds will be similar to the risks of investing in the Fund. Like an open-end investment company (mutual fund), the value of an ETF can fluctuate based on the prices of the securities owned by the ETF, and ETFs are also subject to the following additional risks: (i) the ETF's market price may be less than its net asset value; (ii) an active market for the ETF may not develop; and (iii) market trading in the ETF may be halted under certain circumstances.

Foreign Currency Risk. Currency trading risks include market risk, credit risk and country risk. Market risk results from adverse changes in exchange rates in the currencies the Fund is long or short. Credit risk results because a currency-trade counterparty may default. Country risk arises because a government may interfere with transactions in its currency.

Foreign Exchanges Risk. A portion of the derivatives trades made by the Fund may take place on foreign markets. Neither existing CFTC regulations nor regulations of any other U.S. governmental agency apply to transactions on foreign markets. Some of these foreign markets, in contrast to U.S. exchanges, are so-called principals' markets in which performance is the responsibility only of the individual counterparty with whom the trader has entered into a commodity interest transaction and not of the exchange or clearing corporation. In these kinds of markets, there is risk of bankruptcy or other failure or refusal to perform by the counterparty.

Foreign Investment Risk. Since the Fund's investments may include ADRs and foreign securities, the Fund is subject to risks beyond those associated with investing in domestic securities. The value of foreign securities is subject to currency fluctuations. Foreign companies are generally not subject to the same regulatory requirements of U.S. companies thereby resulting in less publicly available information about these companies. In addition, foreign accounting, auditing and financial reporting standards generally differ from those applicable to U.S. companies.

Growth Stock Risk. "Growth" stocks can react differently to issuer, political, market, and economic developments than the market as a whole and other types of stocks. "Growth" stocks also tend to be more expensive relative to their earnings or assets compared to other types of stocks. As a result, "growth" stocks tend to be sensitive to changes in their earnings and more volatile in price than the stock market as a whole. In addition, companies that the Advisor or Sub-Advisor believes have significant growth potential are often companies with new, limited or cyclical product lines, markets or financial resources and the management of such companies may be dependent upon one or a few key people. The stocks of such companies can therefore be subject to more abrupt or erratic market movements than stocks of larger, more established companies or the stock market in general.

Healthcare Sector Risk. Companies in the healthcare sector, including drug related companies, may be heavily dependent on clinical trials with uncertain outcomes and decisions made by the governments and regulatory authorities. Further, these companies are dependent on patent protection, and the expiration of patents may adversely affect the profitability of the companies. Additionally, the profitability of some healthcare and life sciences companies may be dependent on a relatively limited number of products, and their products can become obsolete due to sector innovation, changes in technologies or other market developments.

Hedging Risk. Hedging is a strategy in which a fund uses a derivative to offset the risks associated with other fund holdings. There can be no assurance that a fund's hedging strategy will reduce risk or that hedging transactions will be either available or cost effective. The Fund is not required to use hedging and may choose not to do so.

Industry Concentration Risk. The Fund may be susceptible to an increased risk of loss, including losses due to adverse occurrences affecting the Fund more than the market as a whole, because the Fund's investments are concentrated in the biotech and pharmaceutical; health care facilities and services; and medical equipment and devices industries, collectively.

Biotech and Pharmaceutical Industry Risk: The profitability of these companies is highly dependent on the development, procurement and marketing of drugs and the development, protection and exploitation of intellectual property rights and other proprietary information. These companies may be significantly affected by the expiration of patents or the loss of, or the inability to enforce, intellectual property rights. Research and other costs associated with developing or procuring new drugs and the related intellectual property rights can be significant and may not be successful. Many pharmaceutical companies face intense competition from new products and less costly generic products, which may make it difficult to raise the prices of their products and may result in price discounting. In addition, the process for obtaining regulatory approval from the U.S. Food and Drug Administration or other governmental regulatory authorities is long and costly and there is no assurance that the necessary approvals will be obtained or maintained by these companies.

These companies may be adversely affected by government regulation and changes in reimbursement rates from third-party payors, such as Medicare, Medicaid and other government-sponsored programs, private health insurance plans and health maintenance organizations. The profitability of these companies may be dependent on a relatively limited number of products. Additionally, their products can become obsolete due to industry innovation, changes in technologies or other market developments.

Healthcare Facilities and Services Industry Risk: The Fund is subject to the risk that the companies in that industry are likely
to react similarly to legislative or regulatory changes, adverse market conditions and/or increased competition affecting their
market segment. Due to the rapid pace of technological development, there is the risk that the products and services developed

- by these companies may become rapidly obsolete or have relatively short product cycles. There is also the risk that the products and services offered by these companies will not meet expectations or even reach the marketplace.
- Medical Equipment and Devices Industry Risk: Many companies in the medical equipment and devices industry are affected
 by the expiration of patents, litigation based on product liability, industry competition, product obsolescence and regulatory
 approvals, among other factors.

Inverse ETF Risk. Investments in inverse ETFs will prevent the Fund from participating in market-wide or sector-wide gains and may not prove to be an effective hedge. Because of mathematical compounding, and because inverse ETFs have a single day investment objective to track the performance of a multiple of an index, the performance of an inverse ETF for periods greater than a single day is likely to be greater than or less than the actual multiple of the index even before accounting for the ETF's fees and expenses. Compounding will cause longer term results to vary significantly from the stated multiple of the index particularly during periods of higher index volatility.

IPO Risk. The Fund invests in IPOs at the time of the initial offering and in post-IPO trading. The stocks of such companies are unseasoned equities lacking a trading history, a track record of reporting to investors and widely available research coverage. IPOs are thus often subject to extreme price volatility and speculative trading. These stocks may have above-average price appreciation in connection with the initial public offering prior to inclusion in the Fund. The price of stocks included in the Fund may not continue to appreciate. In addition, IPOs share similar liquidity risks as private equity and venture capital. Such liquidity risks exist when particular investments of the Fund would be difficult to purchase or sell, possibly preventing the Fund from selling such illiquid securities at an advantageous time or price, or possibly requiring the Fund to dispose of other investments at unfavorable times or prices in order to satisfy its obligations. The free float shares held by the public in an IPO are typically a small percentage of the market capitalization. The ownership of many IPOs often includes large holdings by venture capital and private equity investors who seek to sell their shares in the public market in the months following an IPO when shares restricted by lock-up are released, causing greater volatility and possible downward pressure during the time that locked-up shares are released.

Large Capitalization Stock Risk. Large-capitalization companies may be less able than smaller capitalization companies to adapt to changing market conditions. Large-capitalization companies may be more mature and subject to more limited growth potential compared with smaller capitalization companies. During different market cycles, the performance of large capitalization companies has trailed the overall performance of the broader securities markets.

Life Science Sector Risk. Companies in the life science sector, including drug related companies, may be heavily dependent on clinical trials with uncertain outcomes and decisions made by the governments and regulatory authorities. Further, these companies are dependent on patent protection, and the expiration of patents may adversely affect the profitability of the companies. Additionally, the profitability of some healthcare and life sciences companies may be dependent on a relatively limited number of products, and their products can become obsolete due to sector innovation, changes in technologies or other market developments.

Liquidity Risk. Liquidity risk exists when particular investments are difficult to sell. Although most of the Fund's securities must be liquid at the time of investment, the Fund may purchase illiquid investments and securities may become illiquid after purchase by the Fund, particularly during periods of market turmoil. When the Fund holds illiquid investments, the Fund's investments may be harder to value, especially in changing markets, and if the Fund is forced to sell these investments to meet redemptions or for other cash needs, the Fund may suffer a loss. In addition, when there is illiquidity in the market for certain securities, the Fund, due to limitations on investments in illiquid investments, may be unable to achieve its desired level of exposure to a certain sector. Some investments held by the Fund may be difficult to sell, or illiquid, particularly during times of market turmoil. Illiquid investments may also be difficult to value. If the Fund is forced to sell an illiquid asset to meet redemption requests or other cash needs, the Fund may be forced to sell at a loss.

Management Risk. The portfolio manager's judgments about the attractiveness, value and potential appreciation of particular securities in which the Fund invests may prove to be incorrect and there is no guarantee that the portfolio manager's judgments will produce the desired results.

Market Price Variance Risk. The Fund bears the risk that the market price that it pays for an inverse ETF will not be equal to the ETF's true value.

Market Risk. Overall stock or bond market volatility may also affect the value of the Fund. Factors such as domestic and/or foreign economic growth and market conditions, interest rate levels, political events and terrorism affect the securities markets.

Medium (Mid) Capitalization Stock Risk. The earnings and prospects of mid-capitalization companies are more volatile than larger companies, they may experience higher failure rates than larger companies and normally have a lower trading volume than larger companies, which may tend to make their market price fall more disproportionately than larger companies in response to selling pressures.

Micro Capitalization Risk. Micro capitalization companies may be newly formed or have limited product lines, distribution channels and financial and managerial resources. The risks associated with those investments are generally greater than those associated with investments in the securities of larger, more established companies. This may cause the Fund's net asset value to be more volatile when compared to investment companies that focus only on large capitalization companies.

Options Risk. As the seller (writer) of a covered call option, the Fund assumes the risk of a decline in the market price of the underlying security below the purchase price of the underlying security less the premium received, and gives up the opportunity for gain on the underlying security above the exercise option price because the Fund will no longer hold the underlying security. As the buyer of a put or call option, the Fund risks losing the entire premium invested in the option if the Fund does not exercise the option. As the seller (writer) of a put option, the Fund will lose money if the value of the security falls below the strike price. The use of derivative instruments, such as options, involves risks different from, or possibly greater than, the risks associated with investing directly in securities and other traditional investments, including the risk that the counterparty to an options transaction may not fulfill its contractual obligations.

Options Market Risk. Markets for options and options on futures may not always operate on a fair and orderly basis. At times, prices for options and options on futures may not represent fair market value and prices may be subject to manipulation, which may be extreme under some circumstances. The dysfunction and manipulation of volatility and options markets may make it difficult for the fund to effectively implement its investment strategy and achieve its objectives and could potentially lead to significant losses.

Security Risk. The value of the Fund may decrease in response to the activities and financial prospects of an individual security in the Fund's portfolio. There can be no guarantee the securities held by the Fund will appreciate in value.

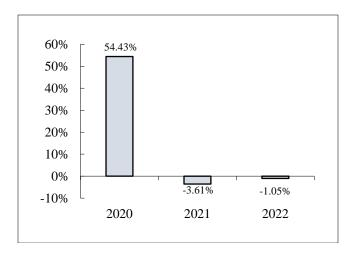
Smaller Capitalization Stock Risk. Smaller-sized companies may experience higher failure rates than larger companies and normally have a lower trading volume than larger companies, which may tend to make their market price fall more disproportionately than larger companies in response to selling pressures and companies may have limited markets, product lines or financial resources and lack management experience.

Structured Note Risk. The Fund may seek investment exposure to sectors through structured notes that may be exchange traded or may trade in the over-the-counter market. These notes are typically issued by banks or brokerage firms and have interest and/or principal payments which are linked to changes in the price level of certain assets or to the price performance of certain indices. The value of a structured note will be influenced by time to maturity, level of supply and demand for this type of note, interest rate and market volatility, changes in the issuer's credit quality rating, and economic, legal, political, or events that affect the industry. In addition, there may be a lag between a change in the value of the underlying reference asset and the value of the structured note. Structured notes may also be subject to counterparty risk. The Fund may also be exposed to increased transaction costs when it seeks to sell such notes in the secondary market.

Turnover Risk. Increased portfolio turnover causes the Fund to incur higher transactional and brokerage costs, which may adversely affect the Fund's performance and may produce increased taxable distributions.

Performance: The bar chart shown below provides an indication of the risks of investing in the Fund by showing the total return of its Class A shares for each full calendar year since inception. Although Class C and Class I shares have similar annual returns to Class A shares because the classes are invested in the same portfolio of securities, the returns for Class C and Class I shares are different from Class A shares because Class C and Class I shares have different expenses than Class A shares. The accompanying table shows how the Fund's average annual returns compare over time with those of a broad-based market index and supplemental indexes. Sales charges are reflected in the information shown below in the table, but the information shown in the bar chart does not reflect sales charges, and, if it did, returns would be lower. How the Fund has performed in the past (before and after taxes) is not necessarily an indication of how it will perform in the future. Updated performance information is available at no cost by calling 1-844-ACFUNDS (844-223-8637).

AlphaCentric LifeSci Healthcare Fund Annual Total Returns



During the period shown in the bar chart, the highest return for a quarter was 27.49% (quarter ended December 31, 2020), and the lowest return for a quarter was (11.88)% (quarter ended June 30, 2022). The Fund's Class Shares A year-to-date return for the period ended June 30, 2023 was 10.06%.

AlphaCentric LifeSci Healthcare Fund Average Annual Total Returns (for the periods ended December 31, 2022)

		Since Inception
Class A Shares	1 Year	(11/29/19)
Return Before Taxes	(6.71)%	11.67%
Return After Taxes on Distributions	(8.31)%	9.03%
Return After Taxes on Distributions and Sale of Fund Shares	(3.93)%	8.01%
Class C Shares		
Return Before Taxes	(1.83)%	13.25%
Class I Shares		
Return Before Taxes	(0.82)%	14.07%
S&P 500 Total Return Index	(10.11)0/	8.47%
(reflects no deduction for fees, expenses or taxes)	(18.11)%	8.47%
S&P Biotechnology Select Industry Total Return Index	(25 62)0/	(2.60)%
(reflects no deduction for fees, expenses or taxes)	(25.62)%	(3.60)%
S&P 500 Health Care Sector Total Return Index	(1.95)%	12.87%

After-tax returns are calculated using the highest historical individual federal marginal income tax rate and do not reflect the impact of state and local taxes. Actual after-tax returns depend on a shareholder's tax situation and may differ from those shown. After-tax returns are not relevant for shareholders who hold Fund shares in tax-deferred accounts or to shares held by non-taxable entities. After-tax returns are only shown for Class A shares. After-tax returns for other share classes will vary.

Advisor: AlphaCentric Advisors LLC is the Fund's investment advisor.

Sub-Advisor: LifeSci Fund Management LLC is the Fund's investment sub-advisor.

Portfolio Manager: Mark G. Charest, Ph.D., is Portfolio Manager of the Sub-Advisor and is primarily responsible for the day-to-day management of the Fund's portfolio. He has served the Fund as Portfolio Manager since the Fund commenced operations in November 2019.

Purchase and Sale of Fund Shares: The minimum initial investment in all share classes of the Fund is \$2,500 for regular and tax deferred plans, such as IRA or 401(k) accounts, and \$100 for an automatic investment plan account. The minimum subsequent investment in all share classes of the Fund is \$100. You may purchase and redeem shares of the Fund on any day that the New York Stock Exchange is open. Redemption requests may be made in writing, by telephone or through a financial intermediary to the Fund or the Transfer Agent and will be paid by check or wire transfer.

Tax Information: Dividends and capital gain distributions you receive from the Fund, whether you reinvest your distributions in additional Fund shares or receive them in cash, are taxable to you at either ordinary income or capital gains tax rates unless you are investing through a tax-deferred plan such as an IRA or 401(k) plan. If you are investing in a tax-deferred plan, distributions may be taxable upon withdrawal from the plan.

Payments to Broker-Dealers and Other Financial Intermediaries: If you purchase the Fund through a broker-dealer or other financial intermediary (such as a bank), the Fund and its related companies may pay the intermediary for the sale of Fund shares and related services. These payments may create a conflict of interest by influencing the broker-dealer or other intermediary and your salesperson to recommend the Fund over another investment. Ask your salesperson or visit your financial intermediary's website for more information.

FUND SUMMARY: ALPHACENTRIC SWBC MUNICIPAL OPPORTUNITIES FUND

Investment Objective: The Fund's investment objective is to provide income exempt from federal income tax with capital appreciation as a secondary objective.

Fees and Expenses of the Fund: This table describes the fees and expenses that you may pay if you buy, hold, and sell shares of the Fund. You may pay other fees, such as brokerage commissions and other fees to financial intermediaries, which are not reflected in the table and Example below. You may qualify for sales charge discounts on purchases of Class A shares if you and your family invest, or agree to invest in the future, at least \$50,000 in the Fund. More information about these and other discounts is available from your financial professional and is included in the section of the Fund's prospectus entitled How to Buy Shares on page 73 and "Appendix A – Intermediary-Specific Sales Charge Reductions and Waivers" and in the sections of the Fund's Statement of Additional Information entitled Reduction of Up-Front Sales Charge on Class A Shares on page 56 and Waiver of Up-Front Sales Charge on Class A Shares on page 57.

Shareholder Fees	Class	Class	Class
(fees paid directly from your investment)	A	C	I
Maximum Sales Charge (Load) Imposed on Purchases (as a % of offering price)	4.75%	None	None
Maximum Deferred Sales Charge (Load)	$1.00\%^{1}$	None	None
Maximum Sales Charge (Load) Imposed on Reinvested Dividends and other Distributions	None	None	None
Redemption Fee	None	None	None
Annual Fund Operating Expenses (expenses that you pay each year as a percentage of the value of your investment)			
Management Fees	1.00%	1.00%	1.00%
Distribution and Service (12b-1) Fees	0.25%	1.00%	None
Other Expenses	1.77%	1.77%	1.77%
Acquired Fund Fees and Expenses ²	0.33%	0.33%	0.33%
Total Annual Fund Operating Expenses	3.35%	4.10%	3.10%
Fee Waiver and/or Expense Reimbursement ³	(1.52)%	(1.52)%	(1.52)%
Total Annual Fund Operating Expenses After Fee Waiver and/or Expense Reimbursement	1.83%	2.58%	1.58%

The 1.00% maximum deferred sales charge may be assessed in the case of investments at or above the \$1 million breakpoint (where you do not pay an initial sales charge) on shares redeemed within eighteen months of purchase.

Example: This Example is intended to help you compare the cost of investing in the Fund with the cost of investing in other mutual funds. The Example assumes that you invest \$10,000 in the Fund for the time periods indicated, and then redeem all of your shares at the end of those periods. The Example only accounts for the Fund's expense limitation in place through its expiration period, July 31, 2024, and then depicts the Fund's total annual expenses thereafter. The Example also assumes that your investment has a 5% return each year and that the Fund's operating expenses remain the same. Although your actual costs may be higher or lower, based on these assumptions your costs would be:

Year	Class A	Class C	Class I
1	\$652	\$261	\$161
3	\$1,321	\$1,109	\$814
5	\$2,013	\$1,971	\$1,493

Acquired Fund Fees and Expenses are the indirect costs of investing in other investment companies. The total annual fund operating expenses in this fee table will not correlate to the expense ratio in the Fund's financial highlights because the financial statements include only the direct operating expenses incurred by the Fund, not the indirect costs of investing in other investment companies.

^{3.} AlphaCentric Advisors LLC (the "Advisor") has contractually agreed to waive management fees and/or reimburse expenses of the Fund to the extent necessary to limit total annual fund operating expenses (excluding certain expenses including brokerage costs; underlying fund expenses; borrowing costs, such as (a), interest and (b) dividends on securities sold short; taxes; and, extraordinary expenses) at 1.50%, 2.25% and 1.25% of the Class A Shares, Class C Shares and Class I Shares, respectively, through July 31, 2024. This agreement may be terminated by the Board of Trustees only on 60 days' written notice to the Advisor, by the Advisor with the consent of the Board of Trustees, or upon the termination of the Management Agreement between the Trust and the Advisor. Fee waivers and expense reimbursements are subject to possible recoupment by the Advisor from the Fund in future years on a rolling three-year basis (within three years after the fees have been waived or reimbursed) so long as such recoupment does not cause the Fund's expense ratio (after the repayment is taken into account) to exceed either: (i) the Fund's expense limitation at the time such expenses were waived or (ii) the Fund's current expense limitation at the time of recoupment.

10 \$3,844 \$4,197 \$3,305

<u>Portfolio Turnover</u>: The Fund pays transaction costs, such as commissions, when it buys and sells securities (or "turns over" its portfolio). A higher portfolio turnover may indicate higher transaction costs and may result in higher taxes when Fund shares are held in a taxable account. These costs, which are not reflected in annual fund operating expenses or in the Example, affect the Fund's performance. The portfolio turnover rate of the Fund for the fiscal year ended March 31, 2023 was 404% of the average value of its portfolio.

Principal Investment Strategies:

The Fund seeks to achieve its investment objective by investing primarily in municipal securities that are exempt from regular federal individual income taxes. The Fund relies on the opinion of an issuer's counsel in determining whether a security is exempt from regular federal income tax. The Fund selects investments without regard to the alternative minimum tax (AMT). Under normal market conditions, the Fund invests at least 80% of its net assets (plus borrowings for investment purposes) in municipal securities (directly or through underlying funds) that are exempt from regular federal income tax. Although municipal securities are exempt from regular federal income tax, they can generate income that is subject to the federal alternative minimum tax. The Fund may also implement an overlay strategy under which the Fund may invest in derivatives to gain exposure to sovereign debt and corporate credit entities.

The Fund invests in municipal securities issued by state governments, their political subdivisions (such as cities, towns, counties, agencies and authorities) and the District of Columbia, U.S. territories, commonwealths and possessions or by their agencies, instrumentalities and authorities. These primarily include municipal bonds and notes, interests in municipal leases, and tax-exempt commercial paper.

A minimum of 25% of the securities held by the Fund is invested in investment grade bonds and up to 75% of the securities the Fund buys may be high-yield below investment-grade securities (also known as "junk" bonds). Of the 75% lower grade fixed income securities, the Fund may buy up to 25% of its net assets in non-rated municipal bonds. Below-investment-grade debt securities are those rated below "BBB-" by S&P Global Ratings or "Baa3" by Moody's or comparable ratings by other nationally recognized statistical rating organizations (or, in the case of unrated securities, determined by the Fund's Municipal Sub-Advisor (as defined below) to be comparable to securities rated below investment-grade). The Fund may buy bonds of any rating, including unrated bonds, and may invest in bonds that are in default. To the extent the Fund invests in pre-refunded municipal securities collateralized by U.S. government securities, the Fund may treat those securities as investment-grade (AAA) securities even if the issuer itself has a below-investment-grade rating. The Fund may invest up to 15% of the Fund's net assets in investments that have legal or contractual restrictions on resale or are otherwise illiquid.

The Fund may invest up to 50% of its net assets in structured tax advantaged income producing products such as municipal closed-end funds that may offer value based on the income produced or the premium or discount at which the product is valued. These products generally contain embedded leverage of up to 45%, so their price sensitivity to interest rate or credit spread changes is generally magnified compared to unlevered municipal portfolios. Embedded leverage is the notional value in excess of the assets needed to maintain a position or the leverage employed by the underlying closed-end fund.

Due to the inherent diversification of structured products, the last listed average maturity, average duration and average ratings are used to calculate their effects on the Fund's overall statistics. The Fund does not limit its investments to securities of a particular maturity range or duration, and may hold securities short- or long-term, or of negative duration.

The Fund can invest in inverse floater residual certificates of Tender Option Bond Trusts ("TOB Residuals"), a variable rate obligation and form of derivative, to seek increased income and return. The Fund's investment in inverse floaters entails a degree of economic leverage. Economic leverage is the indirect leverage embedded in the investment that results in greater gains or losses without an obligation on the Fund above its initial investment. The Fund can expose up to 35% of its total assets to the effects of leverage from its investments in inverse floaters.

In selecting securities for the Fund, the portfolio managers look at a wide range of municipal sectors, coupons, and revenue sources for high-yield, tax-exempt municipal securities that (1) offer high-income opportunities, (2) might be overlooked by other investors and funds (including unrated securities or securities of smaller issuers), or (3) are special situations that provide opportunities for value. The portfolio managers may consider selling a security if any of these factors no longer applies to a security purchased for the Fund but are not required to do so.

SWBC Investment Company, the Fund's municipal bond sub-advisor ("SWBC" or the "Municipal Sub-Advisor"), uses a relative value approach to profit from investment opportunities within the municipal securities market. The Municipal Sub-Advisor seeks to invest in undervalued securities in order to capitalize on price appreciation and generate cash flows.

The Fund actively trades its portfolio investments, which may lead to higher transaction costs that may affect the Fund's performance.

Overlay Strategy

The Fund's overlay strategy seeks risk-adjusted returns over time and is based on the technical analysis of market prices to determine market trends. The overlay strategy is not a hedging strategy. Mount Lucas Management LP, the Fund's sub-advisor responsible for the overlay strategy ("Mount Lucas" or the "Overlay Sub-Advisor", and together with the Municipal Sub-Advisor, the "Sub-Advisors") applies proprietary quantitative, momentum-driven investment models to invest the Fund's assets under two mandates: the Fixed Income Trend Mandate and the Fixed Income Credit Mandate. This approach seeks to react to a wide range of market conditions, capture generally uncorrelated investment returns and provide a diversifying fixed income strategy to the Fund. Under the Fixed Income Trend Mandate, the Overlay Sub-Advisor uses its proprietary quantitative trend-following models to invest in either long or short U.S. and foreign government bond futures possessing attractive price momentum characteristics. The Fixed Income Credit Mandate uses its proprietary quantitative trend-following models to invest in credit default swap indices, to gain either long or short exposure to a broad basket of high yield and investment grade corporate credit entities which possess attractive price momentum characteristics.

Principal Risks of Investing in the Fund:

As with any mutual fund, there is no guarantee that the Fund will achieve its objective. Investment markets are unpredictable and there will be certain market conditions where the Fund will not meet its investment objective and will lose money. The Fund's net asset value ("NAV") and returns will vary and you could lose money on your investment in the Fund and those losses could be significant.

The following summarizes the principal risks of investing in the Fund. These risks could adversely affect the net asset value, total return and the value of the Fund and your investment.

Acquired Fund Risk. Because the Fund may invest in other investment companies, the value of your investment will fluctuate in response to the performance of the acquired funds. Investing in acquired funds involves certain additional expenses and certain tax results that would not arise if you invested directly in the securities of the acquired funds.

Credit Default Swap Risk. Credit default swaps ("CDS") are typically two-party financial contracts that transfer credit exposure between the two parties. Under a typical CDS, one party (the "seller") receives pre-determined periodic payments from the other party (the "buyer"). The seller agrees to make compensating specific payments to the buyer if a negative credit event occurs, such as the bankruptcy or default by the issuer of the underlying debt instrument. The use of CDS involves investment techniques and risks different from those associated with ordinary portfolio security transactions, such as potentially heightened counterparty, concentration and exposure risks.

Credit Risk. There is a risk that issuers will not make payments on fixed income securities held by the Fund, resulting in losses to the Fund. In addition, the credit quality of fixed income securities held by the Fund may be lowered if an issuer's financial condition changes. The issuer of a fixed income security may also default on its obligations.

Derivatives Risk. The use of derivative instruments involves risks different from, or possibly greater than, the risks associated with investing directly in securities and other traditional investments. These risks include (i) the risk that the counterparty to a derivative transaction may not fulfill its contractual obligations; (ii) risk of mispricing or improper valuation; and (iii) the risk that changes in the value of the derivative may not correlate perfectly with the underlying asset, rate or index. Derivative prices are highly volatile and may fluctuate substantially during a short period of time. Such prices are influenced by numerous factors that affect the markets, including, but not limited to: changing supply and demand relationships; government programs and policies; national and international political and economic events, changes in interest rates, inflation and deflation and changes in supply and demand relationships. Trading derivative instruments involves risks different from, or possibly greater than, the risks associated with investing directly in securities.

Extension Risk. The risk that if interest rates rise, repayments of principal on certain debt securities may occur at a slower rate than expected and the expected maturity of those securities could lengthen as a result. Securities that are subject to extension risk generally have a greater potential for loss when prevailing interest rates rise, which could cause their values to fall sharply.

Fixed Income Risk. When the Fund invests in fixed income securities, the value of your investment in the Fund will fluctuate with changes in interest rates. Typically, a rise in interest rates causes a decline in the value of fixed income securities owned by the Fund. In general, the market price of fixed income securities with longer maturities will increase or decrease more in response to changes in interest rates than shorter-term securities. Other risk factors include credit risk (the debtor may default), extension risk (an issuer may exercise its right to repay principal on a fixed rate obligation held by the Fund later than expected), and prepayment risk (the debtor may pay its obligation early, reducing the amount of interest paym-ents). These risks could affect the value of a particular investment by the Fund, possibly causing the Fund's share price and total return to be reduced and fluctuate more than other types of investments.

Futures Contract Risk. The Fund's use of futures involves risks different from, or possibly greater than, the risks associated with investing directly in securities and other traditional investments. These risks include (i) leverage risk; (ii) risk of mispricing or improper valuation; and (iii) the risk that changes in the value of the futures contract may not correlate perfectly with the underlying index. Investments in

futures involve leverage, which means a small percentage of assets invested in futures can have a disproportionately large impact on the Fund. This risk could cause the Fund to lose more than the principal amount invested. Futures contracts may become mispriced or improperly valued when compared to the adviser's expectation and may not produce the desired investment results. Additionally, changes in the value of futures contracts may not track or correlate perfectly with the underlying index because of temporary, or even long-term, supply and demand imbalances and because futures do not pay dividends unlike the stocks upon which they are based. Foreign futures markets may be subject to fewer regulations, fewer investor protections, and may have less liquidity than domestic futures markets.

Interest Rate Risk. Interest rate risk is the risk that bond prices overall, including the prices of securities held by the Fund, will decline over short or even long periods of time due to rising interest rates. Bonds with longer maturities tend to be more sensitive to interest rates than bonds with shorter maturities. For example, if interest rates go up by 1.0%, the price of a 4% coupon bond will decrease by approximately 1.0% for a bond with 1 year to maturity and approximately 4.4% for a bond with 5 years to maturity. Rising interest rates pose a heightened risk to the Fund's longer-term fixed income securities.

Junk Bond Risk. Lower-quality bonds, known as "high yield" or "junk" bonds, present greater risk than bonds of higher quality, including an increased risk of default. An economic downturn or period of rising interest rates could adversely affect the market for these bonds and reduce the Fund's ability to sell its bonds. The lack of a liquid market for these bonds could decrease the Fund's share price.

Legislative Risk. Legislative changes can adversely affect the value of the Fund's portfolio. Legal, tax and other regulatory changes can be expected to occur over time that may adversely affect the Fund. The regulatory environment with respect to investment funds and their managers is evolving, and changes in regulations that affect investment funds and asset managers may result in an adverse effect on the value of the investments made by the Fund and on the ability of the Fund to pursue its investment objectives. In addition, the securities and futures markets are subject to comprehensive statutes and regulations and the authority of the SEC and CFTC with regard to such matters was greatly augmented by the Dodd-Frank Act. Securities and commodities regulators in the United States and elsewhere and self-regulatory organizations are authorized to take extraordinary actions in times of market crisis and this could have an adverse effect on the Fund. The U.S. Congress and the governing bodies of non-U.S. jurisdictions may periodically consider certain legislation impacting greater regulation of the investment fund industry, such as certain changes under the Dodd-Frank Act, that the SEC is in the process of implementing with regard to the registration of, or reporting by, investment advisers. It is impossible to predict what, if any, changes in the regulations may be instituted in the the future applicable to the Fund, Advisor, the Sub-Advisors, the markets in which they trade and invest, or the counterparties with which they do business. Any such regulation could have a material adverse effect on the Fund's performance. In addition, there is a risk that there could be changes in legislation at the federal or state level which could affect the ability of states and municipal issuers to declare bankruptcy. Currently, there are statutory prohibitions in numerous jurisdictions against such occurrence and, even in the absence of express prohibition, there are significant legal and practical restrictions on such an option. However, there is increasing discussion of changing the law in this area. Any such change in law, or even the specter of the possibility of such change in law, could have an adverse effect on the municipal bond market as a whole and the Fund in particular.

Leverage Risk. The Fund's strategy relies on the use of actual and economic leverage. Using derivatives like futures to increase the Fund's combined long and short exposure creates leverage, which can magnify the Fund's potential for gain or loss and, therefore, amplify the effects of market volatility on the Fund's share price. The purchase of closed end municipal bond funds could also add leverage as many of these funds have embedded leverage. Inverse floaters also can be used to add leverage, as would borrowings. The Fund's use of a line of credit is direct leverage. The embedded borrowing of municipal closed-end funds is indirect, or embedded, leverage. Inverse floaters and the futures and swaps used in the overlay strategy is economic leverage. The use of leverage exposes the Fund to additional levels of risk including (i) greater losses from positions than would otherwise have been the case had the Fund not borrowed to take the positions, (ii) margin calls or changes in margin requirements on the municipal bonds or the futures contracts or credit default swaps used by the overlay may force premature liquidations of positions and (iii) losses on positions where the positions fail to earn a return that equals or exceeds the Fund's cost of leverage related to such positions. In case of a sudden, precipitous drop in value of the Fund's assets, the Fund might not be able to liquidate assets quickly enough to repay its borrowings, further magnifying the losses incurred by the Fund.

Liquidity Risk. Liquidity risk exists when particular investments are difficult to sell. Although most of the Fund's securities must be liquid at the time of investment, the Fund may purchase illiquid investments and securities may become illiquid after purchase by the Fund, particularly during periods of market turmoil. When the Fund holds illiquid investments, the Fund's investments may be harder to value, especially in changing markets, and if the Fund is forced to sell these investments to meet redemptions or for other cash needs, the Fund may suffer a loss. In addition, when there is illiquidity in the market for certain securities, the Fund, due to limitations on investments in illiquid investments, may be unable to achieve its desired level of exposure to a certain sector. Some investments held by the Fund may be difficult to sell, or illiquid, particularly during times of market turmoil. Illiquid investments may also be difficult to value. If the Fund is forced to sell an illiquid asset to meet redemption requests or other cash needs, the Fund may be forced to sell at a loss.

Management Risk. The portfolio managers' judgments about the attractiveness, value and potential appreciation of particular securities in which the Fund invests may prove to be incorrect and there is no guarantee that the portfolio managers' judgment will produce the desired results.

Market Risk. Overall market risks may also affect the value of the Fund. Factors such as domestic economic growth and market conditions, interest rate levels and political events affect the securities markets.

Model and Data Risk. Like all quantitative analysis, the investment models utilized by the Overlay Sub-Advisor carry the risk that the ranking system, valuation results and predictions might be based on one or more incorrect assumptions, insufficient historical data, inadequate design, or may not be suitable for the purpose intended. In addition, models may not perform as intended for many reasons including errors, omissions, imperfections or malfunctions. Because the use of models are usually constructed based on data supplied by third parties, the success of the Overlay Sub-Advisor's use of such models is dependent on the accuracy and reliability of the supplied data. Historical data inputs may be subject to revision or corrections, which may diminish data reliability and quality of predictive results. Changing and unforeseen market dynamics could also lead to a decrease in the short-term or long-term effectiveness of a model. Models may lose their predictive validity and incorrectly forecast future market behavior and asset prices, leading to potential losses. No assurance can be given that a model will be successful under all or any market conditions.

Municipal Market Risk. The municipal market is a fragmented market that is very technically driven. There can be regional variations in economic conditions or supply-demand fundamentals. Municipals essentially cannot be shorted or be the subject of standard repurchase agreements, and any interest or other expenses incurred for their purchase cannot be deducted for U.S. federal income tax purposes. What is issued by municipalities must be held by beneficial owners for their interest to be treated as tax-exempt in the U.S. The municipal market is also still predominantly a retail buyer-driven market which impacts supply-demand fundamentals for the market. This is particularly evident with fund flows into mutual funds which in the past have been very sensitive to "headline" risk. For these reasons, it is subject to very different supply-demand fundamentals than those of the securities underlying the futures used in the overlay's interest rate strategy. Public information in the municipal market is also less available than in other markets, increasing the difficulty of evaluating and valuing securities. Some bonds in the municipal market are insured by private companies. Changes in market conditions affecting the bonds insured, the availability of capacity of such private insurance companies to insure, or the downgrade or insolvency of any or all of such insurers could have a negative impact on the municipal market and the Fund's performance. The Municipal Sub-Advisor will rely on the tax opinions of the issuer's counsel' regarding the exemption of a security's interest income from federal taxation. At times, the tax-exempt nature of a municipal bond's interest income is challenged or denied by the Internal Revenue Service. Were this to occur for a security held by the Fund, there could be a significant loss of value in that security.

Municipal Securities Risk. The value of municipal bonds that depend on a specific revenue source or general revenue source to fund their payment obligations may fluctuate as a result of changes in the cash flows generated by the revenue source(s) or changes in the priority of the municipal obligation to receive the cash flows generated by the revenue source(s). In addition, tax laws are subject to change. Changes in federal tax laws or the activity of an issuer may adversely affect the tax-exempt status of municipal bonds. Investments in inverse floating rate securities typically involve greater risk than investments in municipal bonds of comparable maturity and credit quality and their values are more volatile than municipal bonds due to the leverage they entail.

Overlay Risk. The overlay is expected to help mitigate interest rate and credit spread risks. Generally, hedging is a strategy in which the Fund uses a derivative or other type of security to offset the risks associated with other Fund holdings. There can be no assurance that the Fund's implementation of an interest rate and credit spread overlay strategy will reduce overall risk or mitigate changes in value of the municipal securities. In addition, the overlay strategy may increase overall interest rate risk or credit risk in certain markets, increasing the volatility of the Fund. The overlay strategy is not required to hedge interest rate or credit spread risk and may not do so in certain market environments.

Prepayment Risk. The Fund may invest in debt securities that may be paid off early when the issuer of a debt security can repay the principal prior to a security's maturity. If interest rates are falling, the Fund may have to reinvest the unanticipated proceeds at lower interest rates, resulting in a decline in the Fund's income.

Security Risk. The value of the Fund may decrease in response to the activities and financial prospects of an individual security in the Fund's portfolio.

Sovereign Debt Risk. Sovereign debt securities are issued or guaranteed by foreign governmental entities. These investments are subject to the risk that a governmental entity may delay or refuse to pay interest or repay principal on its sovereign debt, due, for example, to cash flow problems, insufficient foreign currency reserves, political considerations, the relative size of the governmental entity's debt position in relation to the economy or the failure to put in place economic reforms required by the International Monetary Fund or other multilateral agencies. If a governmental entity defaults, it may ask for more time in which to pay or for further loans. There is no legal process for collecting sovereign debts that a government does not pay nor are there bankruptcy proceedings through which all or part of the sovereign debt that a governmental entity has not repaid may be collected. Securities issued by certain governmental entities may be lower rated securities. These securities are considered predominately speculative with respect to the issuer's continuing ability to make principal and interest payments. An economic downturn or period of rising interest rates could adversely affect the market for these securities and lead to liquidity risk. These risks are magnified to the extent that the Fund concentrates its investments in the sovereign debt of a single country. The market prices of sovereign debt, and the Fund's net asset value, may be more volatile than prices of U.S. debt obligations.

Tax Reform Risk on Municipals. Municipal bonds are appealing to many investors, both retail and institutional, due to the federal (and state) tax preference on their interest income. Changes to the tax code could change the desirability and value of municipal bonds versus alternatives and hence the value of the bonds in the Fund's portfolio. Of particular concern would be large changes in marginal income tax rates or the elimination of the tax preference for municipal interest income versus currently taxable interest income. Also, the failure or possible failure of such debt issuances to qualify for tax-exempt treatment in the U.S. may cause the prices of such municipal securities to decline, possibly adversely affecting the value of the Fund's portfolio.

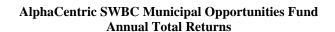
Tender Option Bonds Risk. The Fund's participation in tender option bond transactions may reduce the Fund's returns and/or increase volatility. Investments in tender option bond transactions expose the Fund to counterparty risk and leverage risk. An investment in a tender option bond transaction typically will involve greater risk than an investment in a municipal fixed rate security, including the risk of loss of principal. Distributions on TOB Residuals bear an inverse relationship to short-term municipal security interest rates. Distributions on TOB Residuals paid to the Fund will be reduced or, in the extreme, eliminated as short-term municipal interest rates rise and will increase when short-term municipal interest rates fall. TOB Residuals generally underperform the market for fixed rate municipal securities in a rising interest rate environment. The Fund may invest in TOB Trusts on either a non-recourse or recourse basis. If the Fund invests in a TOB Trust on a recourse basis, it could suffer losses in excess of the value of its TOB Residuals.

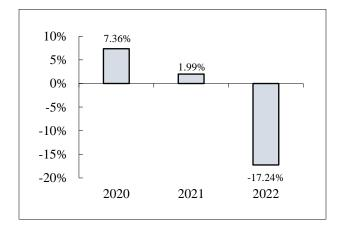
Turnover Risk. Increased portfolio turnover causes the Fund to incur higher transactional and brokerage costs, which may adversely affect the Fund's performance and may produce increased taxable distributions.

U.S. Government Obligations Risk. U.S. Treasury obligations are backed by the "full faith and credit" of the U.S. government and generally have negligible credit risk. Securities issued or guaranteed by federal agencies or authorities and U.S. government-sponsored instrumentalities or enterprises may or may not be backed by the full faith and credit of the U.S. government. The Fund may be subject to such risk to the extent it invests in securities issued or guaranteed by federal agencies or authorities and U.S. government-sponsored instrumentalities or enterprises.

Volatility Risk. Using derivatives that can create leverage, which can amplify the effects of market volatility on the Fund's share price and make the Fund's returns more volatile, which means that the Fund's performance may be subject to substantial short term changes up or down.

Performance: The bar chart shown below provides an indication of the risks of investing in the Fund by showing the total return of its Class A shares for each full calendar year since inception. Although Class C and Class I shares have similar annual returns to Class A shares because the classes are invested in the same portfolio of securities, the returns for Class C and Class I shares are different from Class A shares because Class C and Class I shares have different expenses than Class A shares. The accompanying table shows how the Fund's average annual returns compare over time with those of a broad-based market index. Sales charges are reflected in the information shown below in the table, but the information shown in the bar chart does not reflect sales charges, and, if it did, returns would be lower. How the Fund has performed in the past (before and after taxes) is not necessarily an indication of how it will perform in the future. Updated performance information is available at no cost by calling 1-844-ACFUNDS (844-223-8637).





During the period shown in the bar chart, the highest return for a quarter was 4.59% (quarter ended December 31, 2022), and the lowest return for a quarter was (9.51)% (quarter ended March 31, 2022). The Fund's Class Shares A year-to-date return for the period ended June 30, 2023 was 2.46%.

AlphaCentric SWBC Municipal Opportunities Fund Average Annual Total Returns (for the periods ended December 31, 2022)

Class A Shares	1 Year	Since Inception (12/31/19)
Return Before Taxes	(21.18)%	(4.79)%
Return After Taxes on Distributions	(21.18)%	(5.17)%
Return After Taxes on Distributions and Sale of Fund Shares	(11.57)%	(3.32)%
Class C Shares		
Return Before Taxes	(17.83)%	(3.64)%
Class I Shares		
Return Before Taxes	(17.03)%	(3.00)%
Bloomberg Municipal Bond Index Total Return Value Unhedged USD (reflects no deduction for fees, expenses or taxes)	(8.53)%	(0.77)%

After-tax returns are calculated using the highest historical individual federal marginal income tax rate and do not reflect the impact of state and local taxes. Actual after-tax returns depend on a shareholder's tax situation and may differ from those shown. After-tax returns are not relevant for shareholders who hold Fund shares in tax-deferred accounts or to shares held by non-taxable entities. After-tax returns are only shown for Class A shares. After-tax returns for other share classes will vary.

Advisor: AlphaCentric Advisors LLC is the Fund's investment advisor.

Sub-Advisors: SWBC Investment Company and Mount Lucas Management LP are the Fund's investment sub-advisors.

Portfolio Managers: Roberto Roffo, Portfolio Manager of SWBC; Gerald L. Prior, III, Chief Operating Officer and Portfolio Manager of Mount Lucas; David Aspell, Portfolio Manager of Mount Lucas; and Timothy J. Rudderow Sr., Chief Executive Officer and Chief Investment Officer of Mount Lucas are the Fund's Portfolio Managers and are primarily responsible for the day-to-day management of the Fund's portfolio. They have served the Fund as Portfolio Managers since December 2019. Mr. Roffo is the Lead Portfolio Manager.

Purchase and Sale of Fund Shares: The minimum initial investment in all share classes of the Fund is \$2,500 for regular and tax-deferred plans, such as IRA or 401(k) accounts, and \$100 for an automatic investment plan account. The minimum subsequent investment in all share classes of the Fund is \$100. You may purchase and redeem shares of the Fund on any day that the New York Stock Exchange is open. Redemption requests may be made in writing, by telephone or through a financial intermediary to the Fund or the Transfer Agent and will be paid by check or wire transfer.

Tax Information: The Fund intends to make dividend distributions that will be exempt from federal income tax. However, all or a portion of these distributions may be subject to the federal alternative minimum tax. The Fund also expects to make dividend and capital gain distributions that are subject to federal income tax. This second type of distributions, whether you reinvest them in additional Fund shares or receive them in cash, are taxable to you at either ordinary income or capital gains tax rates unless you are investing through a tax-deferred plan such as an IRA or 401(k) plan. If you are investing in a tax-deferred plan, distributions may be taxable upon withdrawal from the plan. The Fund is not recommended for such tax-deferred plans.

Payments to Broker-Dealers and Other Financial Intermediaries: If you purchase the Fund through a broker-dealer or other financial intermediary (such as a bank), the Fund and its related companies may pay the intermediary for the sale of Fund shares and related services. These payments may create a conflict of interest by influencing the broker-dealer or other intermediary and your salesperson to recommend the Fund over another investment. Ask your salesperson or visit your financial intermediary's website for more information.

FUND SUMMARY: ALPHACENTRIC PREMIUM OPPORTUNITY FUND

Investment Objective: The Fund's objective is to achieve long-term capital appreciation.

Fees and Expenses of the Fund: This table describes the fees and expenses that you may pay if you buy, hold, and sell shares of the Fund. You may pay other fees, such as brokerage commissions and other fees to financial intermediaries, which are not reflected in the table and Example below. You may qualify for sales charge discounts on purchases of Class A shares if you and your family invest, or agree to invest in the future, at least \$50,000 in the Fund. More information about these and other discounts is available from your financial professional and is included in the section of the Fund's prospectus entitled How to Buy Shares on page 73 and Appendix A – Intermediary-Specific Sales Charge Reductions and Waivers, and in the sections of the Fund's Statement of Additional Information entitled Reduction of Up-Front Sales Charge on Class A Shares on page 56 and Waiver of Up-Front Sales Charge on Class A Shares on page 57.

Shareholder Fees	Class	Class	Class
(fees paid directly from your investment)	A	C	I
Maximum Sales Charge (Load) Imposed on Purchases (as a % of offering price)	5.75%	None	None
Maximum Deferred Sales Charge (Load)	1.00%1	None	None
Maximum Sales Charge (Load) Imposed on Reinvested Dividends and other Distributions	None	None	None
Redemption Fee	None	None	None
Annual Fund Operating Expenses (expenses that you pay each year as a percentage of the value of your investment)			
Management Fees	1.75%	1.75%	1.75%
Distribution and Service (12b-1) Fees	0.25%	1.00%	0.00%
Other Expenses	0.37%	0.37%	0.37%
Acquired Fund Fees and Expenses ²	0.08%	0.08%	0.08%
Total Annual Fund Operating Expenses	2.45%	3.20%	2.20%
Fee Waiver and/or Expense Reimbursement ³	(0.13)%	(0.13)%	(0.13)%
Total Annual Fund Operating Expenses After Fee Waiver and/or Expense Reimbursement	2.32%	3.07%	2.07%

The 1.00% maximum deferred sales charge may be assessed in the case of investments at or above the \$1 million breakpoint (where you do not pay an initial sales charge) on shares redeemed within eighteen months of purchase.

Example: This Example is intended to help you compare the cost of investing in the Fund with the cost of investing in other mutual funds. The Example assumes that you invest \$10,000 in the Fund for the time periods indicated, and then hold or redeem all of your shares at the end of those periods. The Example only accounts for the Fund's expense limitation in place through its expiration period, July 31, 2024, and then depicts the Fund's total annual expenses thereafter. The Example also assumes that your investment has a 5% return each year and that the Fund's operating expenses remain the same. Although your actual costs may be higher or lower, based on these assumptions your costs would be:

Year	Class A	Class C	Class I
1	\$797	\$310	\$210
3	\$1,283	\$974	\$676
5	\$1,794	\$1,662	\$1,168
10	\$3,192	\$3,494	\$2,524

^{2.} Acquired Fund Fees and Expenses are the indirect costs of investing in other investment companies. The total annual fund operating expenses in this fee table will not correlate to the expense ratio in the Fund's financial highlights because the financial statements include only the direct operating expenses incurred by the Fund, not the indirect costs of investing in other investment companies.

^{3.} AlphaCentric Advisors LLC (the "Advisor")' has contractually agreed to waive management fees and/or reimburse expenses of the Fund to the extent necessary to limit operating expenses (excluding brokerage costs; underlying fund expenses; borrowing costs such as (a) interest and (b) dividends on securities sold short; taxes and, extraordinary expenses) at 2.24%, 2.99% and 1.99% for Class A shares, Class C shares and Class I shares, respectively, through July 31, 2024. This agreement may be terminated by the Board of Trustees only on 60 days' written notice to the Advisor, by the Advisor with the consent of the Board of Trustees, or upon the termination of the Management Agreement between the Trust and the Advisor. Fee waivers and expense reimbursements are subject to possible recoupment by the Advisor from the Fund in future years on a rolling three-year basis (within the three years after the fees have been waived or reimbursed) so long as such recoupment does not cause the Fund's expense ratio (after the repayment is taken into account) to exceed both: (i) the Fund's expense limitation at the time such expenses were waived and (ii) the Fund's current expense limitation at the time of recoupment.

<u>Portfolio Turnover</u>: The Fund pays transaction costs, such as commissions, when it buys and sells securities (or "turns over" its portfolio). A higher portfolio turnover may indicate higher transaction costs and may result in higher taxes when Fund shares are held in a taxable account. These costs, which are not reflected in annual fund operating expenses or in the Example, affect the Fund's performance. The portfolio turnover rate of the Fund for the fiscal year ended March 31, 2023 was 0% of the average value of its portfolio.

Principal Investment Strategies:

Under normal circumstances, the Fund seeks to achieve its investment objective by investing primarily in long and short futures and call and put options on futures on the S&P 500 Index (the "Index"); futures contracts on the Cboe Volatility Index; and cash and cash equivalents, including money market funds and treasury securities. The Fund may also invest in securities that represent the return of a securities index (such as exchange traded funds like the SPDR Trust Series I units); volatility exchange traded funds; and income securities of any maturity or credit quality (including lower quality fixed income securities, commonly referred to as "junk" bonds), and investment companies that invest in such income securities (including affiliated and unaffiliated investment companies).

The Fund's strategy employs a rules-based program that seeks to achieve its investment objective in three ways: (1) the Fund collects premiums on options it sells; (2) the Fund may enter into positions designed to hedge or profit from either an increase or decrease in Index volatility; and (3) the Fund may increase or decrease the balance of puts and calls and futures based on market direction.

The Fund actively trades its portfolio investments, which may lead to higher transaction costs that may affect the Fund's performance.

Principal Risks of Investing in the Fund:

As with any mutual fund, there is no guarantee that the Fund will achieve its objective. Investment markets are unpredictable, and there will be certain market conditions where the Fund will not meet its investment objective and will lose money. The Fund's net asset value ("NAV") and returns will vary and you could lose money on your investment in the Fund and those losses could be significant.

The following summarizes the principal risks of investing in the Fund. These risks could adversely affect the net asset value, total return and the value of the Fund and your investment.

Acquired Fund Risk. Because the Fund may invest in other investment companies, the value of your investment will fluctuate in response to the performance of the acquired funds. Investing in acquired funds involves certain additional expenses and certain tax results that would not arise if you invested directly in the securities of the acquired funds.

Affiliated Investment Company Risk. The Fund may invest in affiliated underlying funds (the "Affiliated Funds"), unaffiliated underlying funds, or a combination of both. The Advisor, therefore, is subject to conflicts of interest in allocating the Fund's assets among the Affiliated Funds. The Advisor will receive more revenue to the extent it selects an Affiliated Fund rather than an unaffiliated fund for inclusion in the Fund's portfolio. In addition, the Advisor may have an incentive to allocate the Fund's assets to those Affiliated Funds for which the net advisory fees payable to the Advisor are higher than the fees payable by other Affiliated Funds.

Cash or Cash Equivalents Risk. At any time, the Fund may have significant investments in cash or cash equivalents. When a substantial portion of a portfolio is held in cash or cash equivalents, there is the risk that the value of the cash account, including interest, will not keep pace with inflation, thus reducing purchasing power over time.

Derivatives Risk. The use of derivative instruments involves risks different from, or possibly greater than, the risks associated with investing directly in securities and other traditional investments. These risks include (i) the risk that the counterparty to a derivative transaction may not fulfill its contractual obligations; (ii) risk of mispricing or improper valuation; and (iii) the risk that changes in the value of the derivative may not correlate perfectly with the underlying asset, rate or index. Derivative prices are highly volatile and may fluctuate substantially during a short period of time. Such prices are influenced by numerous factors that affect the markets, including, but not limited to: changing supply and demand relationships; government programs and policies; national and international political and economic events, changes in interest rates, inflation and deflation and changes in supply and demand relationships. Trading derivative instruments involves risks different from, or possibly greater than, the risks associated with investing directly in securities.

Fixed Income Risk. When the Fund invests in fixed income securities, the value of your investment in the Fund will fluctuate with changes in interest rates. Typically, a rise in interest rates causes a decline in the value of fixed income securities owned by the Fund. In general, the market price of fixed income securities with longer maturities will increase or decrease more in response to changes in interest rates than shorter-term securities. Other risk factors include credit risk (the debtor may default) and prepayment risk (the debtor may pay its obligation early, reducing the amount of interest payments). These risks could affect the value of a particular investment by the Fund, possibly causing the Fund's share price and total return to be reduced and fluctuate more than other types of investments.

Futures Contract Risk. The successful use of futures contracts draws upon the Advisor's skill and experience with respect to such instruments and are subject to special risk considerations. The primary risks associated with the use of futures contracts are (a) the

imperfect correlation between the change in market value of the instruments held by the Fund and the price of the forward or futures contract; (b) possible lack of a liquid secondary market for a forward or futures contract and the resulting inability to close a forward or futures contract when desired; (c) losses caused by unanticipated market movements, which are potentially unlimited; (d) the Advisor's inability to predict correctly the direction of securities prices, interest rates, currency exchange rates and other economic factors; (e) the possibility that the counterparty will default in the performance of its obligations; and (f) if the Fund has insufficient cash, it may have to sell securities from its portfolio to meet daily variation margin requirements, and the Fund may have to sell securities at a time when it may be disadvantageous to do so.

Hedging Risk. Hedging is a strategy in which the Fund uses a derivative to reduce the risks associated with other Fund holdings. There can be no assurance that the Fund's hedging strategy will reduce risk or that hedging transactions will be either available or cost effective.

Index Risk. If the derivative is linked to the performance of an index, it will be subject to the risks associated with changes in that index.

Junk Bond Risk. Lower-quality bonds, known as "high yield" or "junk" bonds, present greater risk than bonds of higher quality, including an increased risk of default. An economic downturn or period of rising interest rates could adversely affect the market for these bonds and reduce the Fund's ability to sell its bonds. The lack of a liquid market for these bonds could decrease the Fund's share price.

Leverage Risk. Using derivatives like futures and options to increase the Fund's combined long and short exposure creates leverage, which can magnify the Fund's potential for gain or loss and, therefore, amplify the effects of market volatility on the Fund's share price.

Liquidity Risk. Liquidity risk exists when particular investments are difficult to sell. Although most of the Fund's securities must be liquid at the time of investment, the Fund may purchase illiquid investments and securities may become illiquid after purchase by the Fund, particularly during periods of market turmoil. When the Fund holds illiquid investments, the Fund's investments may be harder to value, especially in changing markets, and if the Fund is forced to sell these investments to meet redemptions or for other cash needs, the Fund may suffer a loss. In addition, when there is illiquidity in the market for certain securities, the Fund, due to limitations on investments in illiquid investments, may be unable to achieve its desired level of exposure to a certain sector. Some investments held by the Fund may be difficult to sell, or illiquid, particularly during times of market turmoil. Illiquid investments may also be difficult to value. If the Fund is forced to sell an illiquid asset to meet redemption requests or other cash needs, the Fund may be forced to sell at a loss.

Management Risk. The portfolio manager's judgments about the attractiveness, value and potential appreciation of particular securities in which the Fund invests may prove to be incorrect and there is no guarantee that the portfolio manager's judgment will produce the desired results.

Market Risk. Overall stock market risks may also affect the value of the Fund. Factors such as domestic economic growth and market conditions, interest rate levels and political events affect the securities markets.

Options Risk. There are risks associated with the Fund's options-based strategy. This strategy involves the sale and purchase of call and put options. As the buyer of a call option, the Fund risks losing the entire premium invested in the option if the underlying reference instrument does not rise above the strike price, which means the option will expire worthless. As the buyer of a put option, the Fund risks losing the entire premium invested in the option if the underlying reference instrument does not fall below the strike price, which means the option will expire worthless. Additionally, purchased options may decline in value due to changes in price of the underlying reference instrument, passage of time and changes in volatility. As a seller (writer) of a put option, the Fund will lose money if the value of the underlying reference instrument falls below the strike price. As a seller (writer) of a call option, the Fund will lose money if the value of the underlying reference instrument rises above the strike price. The Fund's losses are potentially large in a written put transaction and potentially unlimited in an unhedged written call transaction. Option premiums are treated as short-term capital gains and when distributed to shareholders, are usually taxable as ordinary income, which may have a higher tax rate than long-term capital gains for shareholders holding Fund shares in a taxable account. Options are also subject to leverage and volatility risk, liquidity risk and tracking risk.

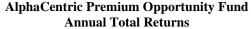
Options Market Risk. Markets for options and options on futures may not always operate on a fair and orderly basis. At times, prices for options and options on futures may not represent fair market value and prices may be subject to manipulation, which may be extreme under some circumstances. The dysfunction and manipulation of volatility and options markets may make it difficult for the fund to effectively implement its investment strategy and achieve its objectives and could potentially lead to significant losses.

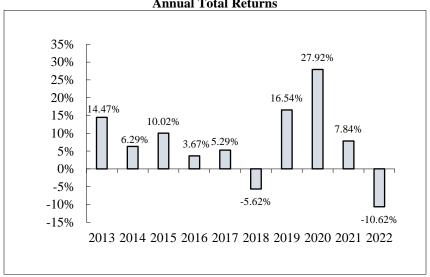
Regulatory Risk: Changes in the laws or regulations of the United States or other countries, including any changes to applicable tax laws and regulations, could impair the ability of the Fund to achieve its investment objective and could increase the operating expenses of the Fund.

U.S. Agency Securities Risk. The Fund may invest in U.S. government or agency obligations. Securities issued or guaranteed by federal agencies and U.S. government sponsored entities may or may not be backed by the full faith and credit of the U.S. government.

Volatility Risk. Using derivatives that can create leverage, which can amplify the effects of market volatility on the Fund's share price and make the Fund's returns more volatile, which means that the Fund's performance may be subject to substantial short term changes up or down.

Performance: The bar chart shown below provides an indication of the risks of investing in the Fund by showing the total return of its Class I shares for each full calendar year since the Fund's inception. Although Class A and C shares have similar annual returns to Class I shares because the classes are invested in the same portfolio of securities, the returns for Class A and C shares are different from Class I shares because Class A and C shares have different expenses than Class I shares. The accompanying table shows how the Fund's average annual returns compare over time to those of a broad-based market index. Sales charges are reflected in the information shown below in the table. How the Fund has performed in the past (before and after taxes) is not necessarily an indication of how it will perform in the future. Updated performance information and daily NAV is available at no cost by calling 1-844-ACFUNDS (844-223-8637). The Fund acquired all of the assets and liabilities of Theta Funds, L.P. (the "Predecessor Fund") in a tax-free reorganization on September 30, 2016. In connection with this acquisition, shares of the Predecessor Fund were exchanged for Class I shares of the Fund, so the Predecessor Fund became the Class I shares of the Fund. The Fund's investment objective, policies and guidelines are, in all material respects, equivalent to the Predecessor Fund's investment objectives, policies and guidelines. The performance information prior to September 30, 2016 set forth below reflects the historical performance of the Predecessor Fund shares. The Predecessor Fund was not registered under the 1940 Act and, therefore, was not subject to certain investment restrictions, limitations and diversification requirements that are imposed by the 1940 Act. If the Predecessor Fund had been registered under the 1940 Act, the Predecessor Fund's performance may have been adversely affected.





During the period shown in the bar chart, the highest return for a quarter was 14.05% (quarter ended March 31, 2020), and the lowest return for a quarter was (12.25)% (quarter ended March 31, 2018). The Fund's Class I year-to-date return for the period ended June 30, 2023 was 8.92%.

The following table shows the average annual returns for the Fund and Predecessor Fund which includes all of its actual fees and expenses over various periods ended December 31, 2022. The Predecessor Fund did not have a distribution policy. It was an unregistered limited partnership, did not qualify as a regulated investment company for federal income tax purposes and it did not pay dividends and distributions. As a result of the different tax treatment, we are unable to show the after-tax returns for the Predecessor Fund.

AlphaCentric Premium Opportunity Fund Average Annual Total Returns (For periods ended December 31, 2022)

	1 Year	5 Years	10 Years*
Class I Shares			
Return Before Taxes	(10.62)%	6.29%	7.08%
Return After Taxes on Distributions	(10.61)%	5.89%	6.79%

Return After Taxes on Distributions and Sale of Fund Shares	(6.28)%	4.89%	5.70%
S&P 500 TR Index (reflects no deduction for fees, expenses or taxes)	(18.11)%	9.42%	12.56%
			Since Inception (9/30/16)
Class A Shares			
Return Before Taxes	(15.95)%	4.66%	4.75%
Class C Shares			
Return Before Taxes	(11.50)%	5.25%	5.07%
S&P 500 TR Index (reflects no deduction for fees, expenses or taxes)	(18.11)%	9.42%	11.59%

^{*} Includes the effect of performance fees paid by the investors of the Predecessor Fund.

After-tax returns are calculated using the highest historical individual federal marginal income tax rate and do not reflect the impact of state and local taxes. Actual after-tax returns depend on a shareholder's tax situation and may differ from those shown. After-tax returns are not relevant for shareholders who hold Fund shares in tax-deferred accounts or to shares held by non-taxable entities. After-tax returns for other share classes will vary.

Advisor: AlphaCentric Advisors LLC is the Fund's investment advisor (the "Advisor").

Portfolio Manager: Russell Kellites is the Fund's Portfolio Manager and is primarily responsible for the day-to-day management of the Fund's portfolio. He has served in this capacity since the Predecessor Fund commenced operations in September 2011.

Purchase and Sale of Fund Shares: The minimum initial investment in all share classes of the Fund is \$2,500 for regular and tax-deferred plans, such as IRA and 401(k) accounts, and \$100 for an automatic investment plan account. The minimum subsequent investment in all share classes of the Fund is \$100. You may purchase and redeem shares of the Fund on any day that the New York Stock Exchange is open. Redemption requests may be made in writing, by telephone or through a financial intermediary to the Fund or the Transfer Agent and will be paid by check or wire transfer.

Tax Information: Dividends and capital gain distributions you receive from the Fund, whether you reinvest your distributions in additional Fund shares or receive them in cash, are taxable to you at either ordinary income or capital gains tax rates unless you are investing through a tax-deferred plan such as an IRA or 401(k) plan. If you are investing in a tax-deferred plan, distributions may be taxable upon withdrawal from the plan.

Payments to Broker-Dealers and Other Financial Intermediaries: If you purchase the Fund through a broker-dealer or other financial intermediary (such as a bank), the Fund and its related companies may pay the intermediary for the sale of Fund shares and related services. These payments may create a conflict of interest by influencing the broker-dealer or other intermediary and your salesperson to recommend the Fund over another investment. Ask your salesperson or visit your financial intermediary's website for more information.

FUND SUMMARY: ALPHACENTRIC ROBOTICS AND AUTOMATION FUND

Investment Objective: The Fund's investment objective is long-term capital appreciation.

Fees and Expenses of the Fund: This table describes the fees and expenses that you may pay if you buy, hold, and sell shares of the Fund. You may pay other fees, such as brokerage commissions and other fees to financial intermediaries, which are not reflected in the table and Example below. You may qualify for sales charge discounts on purchases of Class A shares if you and your family invest, or agree to invest in the future, at least \$50,000 in the Fund. More information about these and other discounts is available from your financial professional and is included in the section of the Fund's prospectus entitled How to Buy Shares on page 73 and "Appendix A – Intermediary-Specific Sales Charge Reductions and Waivers" and in the sections of the Fund's Statement of Additional Information entitled Reduction of Up-Front Sales Charge on Class A Shares on page 56 and Waiver of Up-Front Sales Charge on Class A Shares on page 57.

Shareholder Fees	Class	Class	Class
(fees paid directly from your investment)	A	C	I
Maximum Sales Charge (Load) Imposed on Purchases (as a % of offering price)	5.75%	None	None
Maximum Deferred Sales Charge (Load)	$1.00\%^{1}$	None	None
Maximum Sales Charge (Load) Imposed on Reinvested Dividends and other Distributions	None	None	None
Redemption Fee	None	None	None
Annual Fund Operating Expenses (expenses that you pay each year as a percentage of the value of your investment)			
Management Fees	1.25%	1.25%	1.25%
Distribution and Service (12b-1) Fees	0.25%	1.00%	0.00%
Other Expenses	0.81%	0.81%	0.81%
Total Annual Fund Operating Expenses	2.31%	3.06%	2.06%
Fee Waiver and/or Expense Reimbursement ²	(0.66)%	(0.66)%	(0.66)%
Total Annual Fund Operating Expenses After Fee Waiver and/or Expense Reimbursement	1.65%	2.40%	1.40%

The 1.00% maximum deferred sales charge may be assessed in the case of investments at or above the \$1 million breakpoint (where you do not pay an initial sales charge) on shares redeemed within eighteen months of purchase.

Example: This Example is intended to help you compare the cost of investing in the Fund with the cost of investing in other mutual funds. The Example assumes that you invest \$10,000 in the Fund for the time periods indicated, and then hold or redeem all of your shares at the end of those periods. The Example only accounts for the Fund's expense limitation in place through its expiration period, July 31, 2024, and then depicts the Fund's total annual expenses thereafter. The Example also assumes that your investment has a 5% return each year and that the Fund's operating expenses remain the same. Although your actual costs may be higher or lower, based on these assumptions your costs would be:

<u>Year</u>	Class A	Class C	<u>Class I</u>	
1	\$733	\$243	\$143	
3	\$1,195	.95 \$883		
5	\$1,683	\$1,549	\$1,048	
10	\$3,021	\$3,328	\$2,337	

<u>Portfolio Turnover</u>: The Fund pays transaction costs, such as commissions, when it buys and sells securities (or "turns over" its portfolio). A higher portfolio turnover may indicate higher transaction costs and may result in higher taxes when Fund shares are held in a taxable

AlphaCentric Advisors LLC (the "Advisor") has contractually agreed to waive management fees and/or reimburse expenses of the Fund to the extent necessary to limit operating expenses (excluding front-end or contingent deferred loads, taxes, leverage interest, brokerage commissions, expenses incurred in connection with any merger or reorganization, dividend expense on securities sold short, underlying fund fees and expenses or extraordinary expenses, such as litigation) at 1.65%, 2.40% and 1.40% for Class A shares, Class C shares and Class I shares, respectively, through July 31, 2024. This agreement may be terminated by the Board of Trustees only on 60 days' written notice to the Advisor, by the advisor with the consent of the Board of Trustees, or upon the termination of the Management Agreement between the Trust and the Advisor. Fee waivers and expense reimbursements are subject to possible recoupment by the Advisor from the Fund in future years on a rolling three-year basis (within the three fiscal years after the fees have been waived or reimbursed) so long as such recoupment does not cause the Fund's expense ratio (after the repayment is taken into account) to exceed both: (i) the Fund's expense limitation at the time such expenses were waived and (ii) the Fund's current expense limitation at the time of recoupment.

account. These costs, which are not reflected in annual fund operating expenses or in the Example, affect the Fund's performance. The portfolio turnover rate of the Fund for the fiscal year ended March 31, 2023 was 38% of the average value of its portfolio.

Principal Investment Strategies:

The Fund seeks to achieve its investment objective by investing in a portfolio of U.S. and foreign common stock of companies involved in innovative and breakthrough technologies across multiple sectors. Under normal market conditions, the Fund invests at least 80% of its net assets plus any borrowings for investment purposes in companies involved in robotics-related and/or automation-related products and/or services. Such products and services include any technology, service or device that supports, aids or contributes to any type of robot; robotics action; automation system process, software or management; machine learning; objects that are able to connect and transfer data via the internet (known as "the Internet of Things"); artificial intelligence; and human/machine interfaces. The Fund's portfolio is composed of companies with game changing technologies in sectors such as manufacturing, infrastructure, transportation, energy, healthcare, information technology, media and communication services. These companies have a minimum market capitalization of \$50 million with a sequential increase in annual research and development spending and derive a substantial amount of revenues from robotics and automation related end markets. The Fund concentrates its investments (i.e., invests more than 25% of its assets) in machinery and electrical equipment industries, collectively. The Fund separately concentrates its investments (i.e., invests more than 25% of its assets) in the healthcare equipment and supplies and healthcare technology industries, collectively. The Fund expects to invest primarily in developed markets but may also invest in emerging markets. The Fund may invest in any company with a market capitalization over \$50 million.

The Fund's investment sub-advisor, Contego Capital Group, Inc. (the "Sub-Advisor") employs proprietary bottom-up research to identify companies worldwide with innovation technologies and potential for long-term outperformance. After such innovative companies are identified, the companies are screened and only those companies meeting the Sub-Advisor's quantitative criteria are considered for investment. Companies are sold when the initial growth potential is no longer foreseeable.

When it deems appropriate, the Sub-Advisor may endeavor to hedge market risk by investing in inverse (short) exchange-traded funds ("ETFs"), market volatility-linked ETFs, and invest in cash and cash equivalents. These ETFs may be leveraged ETFs, which are designed to produce daily returns (before fees and expenses) that are a multiple of a reference index or asset.

Principal Risks of Investing in the Fund:

As with any mutual fund, there is no guarantee that the Fund will achieve its objective. Investment markets are unpredictable and there will be certain market conditions where the Fund will not meet its investment objective and will lose money. The Fund's net asset value ("NAV") and returns will vary and you could lose money on your investment in the Fund and those losses could be significant.

The following summarizes the principal risks of investing in the Fund. These risks could adversely affect the net asset value, total return and the value of the Fund and your investment.

Acquired Fund Risk. Because the Fund may invest in other investment companies, the value of your investment will fluctuate in response to the performance of the acquired funds. Investing in acquired funds involves certain additional expenses and certain tax results that would not arise if you invested directly in the securities of the acquired funds.

Cash or Cash Equivalents Risk. When a substantial portion of a portfolio is held in cash or cash equivalents, there is the risk that the value of the cash account, including interest, will not keep pace with inflation, thus reducing purchasing power over time.

Common Stock Risk. Common stocks are susceptible to general stock market fluctuations and to volatile increases and decreases in value as market confidence in and perceptions of their issuers change.

Emerging Markets Risk. Emerging market countries may have relatively unstable governments, weaker economies, and less-developed legal systems with fewer security holder rights. Emerging market economies may be based on only a few industries and security issuers may be more susceptible to economic weakness and more likely to default. Emerging market securities also tend to be less liquid. Due to this relative lack of liquidity, the Fund may have to accept a lower price or may not be able to sell a portfolio security at all. There may be less reliable or publicly available information about emerging markets due to non-uniform regulatory, auditing or financial recordkeeping standards (including material limits on PCAOB inspection, investigation and enforcement), which could cause errors in the implementation of the Fund's investment strategy.

Equity Security Risk. Common and preferred stocks are susceptible to general stock market fluctuations and to volatile increases and decreases in value as market confidence in and perceptions of their issuers change. Warrants and rights may expire worthless if the price of a common stock is below the conversion price of the warrant or right. Convertible bonds may decline in value if the price of a common stock falls below the conversion price. Investor perceptions are based on various and unpredictable factors, including expectations regarding government, economic, monetary and fiscal policies; inflation and interest rates; economic expansion or contraction and global or regional political, economic and banking crises.

ETF Risk. The ETFs ("Underlying Funds") in which the Fund invests are subject to investment advisory and other expenses, which will be indirectly paid by the Fund. As a result, the cost of investing in the Fund will be higher than the cost of investing directly in the Underlying Funds and may be higher than other mutual funds that invest directly in stocks and bonds. Each of the Underlying Funds is subject to its own specific risks, but the Sub-Advisor expects the principal investments risks of such Underlying Funds will be similar to the risks of investing in the Fund. Like an open-end investment company (mutual fund), the value of an ETF can fluctuate based on the prices of the securities owned by the ETF, and ETFs are also subject to the following additional risks: (i) the ETF's market price may be less than its net asset value; (ii) an active market for the ETF may not develop; and (iii) market trading in the ETF may be halted under certain circumstances.

Foreign Investment Risk. The value of foreign securities is subject to currency fluctuations. Foreign companies are generally not subject to the same regulatory requirements of U.S. companies thereby resulting in less publicly available information about these companies. In addition, foreign accounting, auditing and financial reporting standards generally differ from those applicable to U.S. companies.

Hedging Risk. Hedging is a strategy in which the Fund uses a security to reduce the risks associated with other Fund holdings. There can be no assurance that the Fund's hedging strategy will reduce risk or that hedging transactions will be either available or cost effective and the Fund's hedging strategy may cause the Fund to lose money.

Industry Concentration Risk. A fund that concentrates its investments in an industry or group of industries is more vulnerable to adverse market, economic, regulatory, political or other developments affecting such industry or group of industries than a fund that invests its assets more broadly. The Fund may be subject to the following industry risks:

- Healthcare Equipment and Supplies Industry Risk: Companies in the healthcare equipment and supplies industry are likely to react similarly to legislative or regulatory changes, adverse market conditions and/or increased competition affecting their market segment. Due to the rapid pace of technological development, there is the risk that the products and services developed by these companies may become rapidly obsolete or have relatively short product cycles. There is also the risk that the products and services offered by these companies will not meet expectations or even reach the marketplace.
- Healthcare Technology Industry Risk: Healthcare technology companies face the risk of small or limited markets, changes in business cycles, world economic growth, technological progress, rapid obsolescence, and government regulation. Healthcare technology companies may have limited product lines, markets, financial resources or personnel. Securities of healthcare technology companies, especially smaller, start-up companies, tend to be more volatile than securities of companies that do not rely heavily on technology. Rapid change to technologies that affect a company's products could have a material adverse effect on such company's operating results. Healthcare technology companies also rely heavily on a combination of patents, copyrights, trademarks and trade secret laws to establish and protect their proprietary rights in their products and technologies. There can be no assurance that the steps taken by these companies to protect their proprietary rights will be adequate to prevent the misappropriation of their technology or that competitors will not independently develop technologies that are substantially equivalent or superior to such companies' technology. Healthcare technology companies typically engage in significant amounts of spending on research and development, and there is no guarantee that the products or services produced by these companies will be successful.
- Machinery and Electrical Equipment Industries Risk: The machinery and electrical equipment industries can be significantly affected by general economic trends, including employment, economic growth, and interest rates; changes in consumer sentiment and spending; overall capital spending levels, which are influenced by an individual company's profitability and broader factors such as interest rates and foreign competition; commodity prices; technical obsolescence; labor relations legislation; government regulation and spending; import controls; and worldwide competition. Companies in these industries also can be adversely affected by liability for environmental damage, depletion of resources, and mandated expenditures for safety and pollution control.

Inverse ETF Risk. Investments in inverse ETFs will prevent the Fund from participating in market-wide or sector-wide gains and may not prove to be an effective hedge. Because of mathematical compounding, and because inverse ETFs have a single day investment objective to track the performance of a multiple of an index, the performance of an inverse ETF for periods greater than a single day is likely to be greater than or less than the actual multiple of the index even before accounting for the ETF's fees and expenses. Compounding will cause longer term results to vary significantly from the stated multiple of the index particularly during periods of higher index volatility.

Large Capitalization Stock Risk. Large-capitalization companies may be less able than smaller capitalization companies to adapt to changing market conditions. Large-capitalization companies may be more mature and subject to more limited growth potential compared with smaller capitalization companies. During different market cycles, the performance of large capitalization companies has trailed the overall performance of the broader securities markets.

Leveraged ETF Risk. Investing in leveraged ETFs will amplify the Fund's gains and losses. Most leveraged ETFs "reset" daily. Due to the effect of compounding, their performance over longer periods of time can differ significantly from the performance of their underlying index or benchmark during the same period of time. A leveraged ETF will lose money when the level of the underlying index is flat. Longer holding periods, higher index volatility, and greater leverage each exacerbate the impact of compounding on the Fund's returns.

Liquidity Risk. Liquidity risk exists when particular investments are difficult to sell. Although most of the Fund's securities must be liquid at the time of investment, the Fund may purchase illiquid investments and securities may become illiquid after purchase by the Fund, particularly during periods of market turmoil. When the Fund holds illiquid investments, the Fund's investments may be harder to value, especially in changing markets, and if the Fund is forced to sell these investments to meet redemptions or for other cash needs, the Fund may suffer a loss. In addition, when there is illiquidity in the market for certain securities, the Fund, due to limitations on investments in illiquid investments, may be unable to achieve its desired level of exposure to a certain sector. Some investments held by the Fund may be difficult to sell, or illiquid, particularly during times of market turmoil. Illiquid investments may also be difficult to value. If the Fund is forced to sell an illiquid asset to meet redemption requests or other cash needs, the Fund may be forced to sell at a loss.

Management Risk. The portfolio manager's judgments about the attractiveness, value and potential appreciation of particular securities in which the Fund invests may prove to be incorrect and there is no guarantee that the portfolio manager's judgment will produce the desired results.

Market Risk. Overall stock market risks may also affect the value of the Fund. Factors such as domestic economic growth and market conditions, interest rate levels and political events affect the securities markets.

Market Volatility-Linked ETFs Risk. ETFs that are linked to market volatility have the risks associated with investing in futures. The ETF's use of futures involves risks different from, or possibly greater than, the risks associated with investing directly in securities and other traditional investments. These risks include (i) leverage risk (ii) risk of mispricing or improper valuation; and (iii) the risk that changes in the value of the futures contract may not correlate perfectly with the underlying index. Investments in futures involve leverage, which means a small percentage of assets invested in futures can have a disproportionately large impact on the Fund. This risk could cause the ETF to lose more than the principal amount invested. Futures contracts may become mispriced or improperly valued when compared to the adviser's expectation and may not produce the desired investment results. The Fund bears the risk that the market price it pays for a market volatility-linked ETF will not be equal to the ETF's true value. Additionally, changes in the value of futures contracts may not track or correlate perfectly with the underlying index because of temporary, or even long-term, supply and demand imbalances and because futures do not pay dividends unlike the stocks upon which they are based.

Micro Capitalization Companies Risk. Micro capitalization companies may be newly formed or have limited product lines, distribution channels and financial and managerial resources. The risks associated with those investments are generally greater than those associated with investments in the securities of larger, more established companies. This may cause the Fund's NAV to be more volatile when compared to investment companies that focus only on large capitalization companies.

Regulatory Risk. Changes in the laws or regulations of the United States or other countries, including any changes to applicable tax laws and regulations, could impair the ability of the Fund to achieve its investment objective and could increase the operating expenses of the Fund.

Robotics and Automation Companies Risk. The Fund invests primarily in the equity securities of robotics and automation companies and, as such, is particularly sensitive to risks to those types of companies. These risks include, but are not limited to, small or limited markets for such securities, changes in business cycles, world economic growth, technological progress, rapid obsolescence, and government regulation. Securities of robotics and automation companies, especially smaller, start-up companies, tend to be more volatile than securities of companies that do not rely heavily on technology. Rapid change to technologies that affect a company's products could have a material adverse effect on such company's operating results. robotics and automation companies may rely on a combination of patents, copyrights, trademarks and trade secret laws to establish and protect their proprietary rights in their products and technologies. There can be no assurance that the steps taken by these companies to protect their proprietary rights will be adequate to prevent the misappropriation of their technology or that competitors will not independently develop technologies that are substantially equivalent or superior to such companies' technology.

Sector Exposure Risk. Sector exposure risk is the possibility that securities within the same sector will decline in price due to sector-specific market or economic developments. If the Fund invests more heavily in a particular sector, the value of its shares may be especially sensitive to factors and economic risks that specifically affect that sector. As a result, the Fund's share price may fluctuate more widely than the value of shares of a mutual fund that invests in a broader range of sectors. The Fund will not invest more than 25% of its net assets in any particular sector other than in the following sectors in which the Fund has adopted an industry concentration policy.

- *Healthcare Sector Risk:* The healthcare sector may be affected by government regulations and government healthcare programs, increases or decreases in the cost of medical products and services and product liability claims, among other factors.
- Industrials Sector Risk: The value of securities issued by companies in the industrials sector may be adversely affected by supply and demand related to their specific products or services and industrials sector products in general. The products of

manufacturing companies may face obsolescence due to rapid technological developments and frequent new product introduction. Government regulations, world events, economic conditions and exchange rates may adversely affect the performance of companies in the industrials sector. Companies in the industrials sector may be adversely affected by liability for environmental damage and product liability claims.

Security Risk. The value of the Fund may decrease in response to the activities and financial prospects of an individual security in the Fund's portfolio.

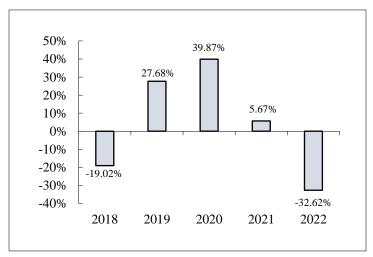
Small and Medium Capitalization Stock Risk. To the extent the Fund invests in the stocks of small and mid-sized companies, the Fund may be subject to additional risks. The earnings and prospects of these companies are more volatile than larger companies. These companies may experience higher failure rates than larger companies. Small and mid-sized companies normally have a lower trading volume than larger companies, which may tend to make their market price fall more disproportionately than larger companies in response to selling pressures. Small and mid-sized companies may also have limited markets, product lines or financial resources and may lack management experience.

Volatility Risk. Significant short-term price movements could adversely impact the performance of the Fund. Market conditions in which significant price movements develop, but then repeated reverse, could cause substantial losses due to prices moving against any long or short positions taken by the Fund.

Performance: The bar chart shown below provides an indication of the risks of investing in the Fund by showing the total return of its Class A shares for each full calendar year. Although Class C and Class I shares have similar annual returns to Class A shares because the classes are invested in the same portfolio of securities, the returns for Class C and Class I shares are different from Class A shares because Class C and Class I shares have different expenses than Class A shares. The accompanying table shows how the Fund's average annual returns compare over time with those of a broad-based market index and a supplemental index. Sales charges are reflected in the information shown below in the table, but the information shown in the bar chart does not reflect sales charges, and, if it did, returns would be lower. How the Fund has performed in the past (before and after taxes) is not necessarily an indication of how it will perform in the future. Updated performance information is available at no cost by calling 1-844-ACFUNDS (844-223-8637).

Effective August 1, 2022, the Fund changed its strategy. Performance information for period prior to August 1, 2022 does not reflect the current investment strategy.

AlphaCentric Robotics and Automation Fund Annual Total Returns



During the period shown in the bar chart, the highest return for a quarter was 31.88% (quarter ended June 30, 2020), and the lowest return for a quarter was (24.11)% (quarter ended June 30, 2022). The Fund's Class A year-to-date return for the period ended June 30, 2023 was 12.09%.

AlphaCentric Robotics and Automation Fund Average Annual Total Returns (for the periods ended December 31, 2022)

			Since Inception
Class A Shares	1 Year	5 Year	(5/31/17)
Return Before Taxes	(36.50)%	(0.59)%	3.15%

Return After Taxes on Distributions	(37.24)%	(1.26)%	2.39%	
Return After Taxes on Distributions and Sale of				
Fund Shares	(21.06)%	(0.47)%	2.35%	
Class C Shares				
Return Before Taxes	(33.14)%	(0.17)%	3.48%	
Class I Shares				
Return Before Taxes	(32.44)%	0.85%	4.53%	
S&P 500 Total Return Index	(10.11)0/	9.42%	10.64%	
(reflects no deduction for fees, expenses or taxes)	(18.11)%		10.04%	
MSCI AC World Index	(17.06)0/	5.75%	7.29%	
(reflects no deduction for fees, expenses or taxes)	(17.96)%			

After-tax returns are calculated using the highest historical individual federal marginal income tax rate and do not reflect the impact of state and local taxes. Actual after-tax returns depend on a shareholder's tax situation and may differ from those shown. After-tax returns are not relevant for shareholders who hold Fund shares in tax-deferred accounts or to shares held by non-taxable entities. After-tax returns are only shown for Class A shares. After-tax returns for other share classes will vary.

Advisor: AlphaCentric Advisors LLC is the Fund's investment advisor.

Sub-Advisor: Contego Capital Group, Inc., serves as the Fund's investment sub-advisor.

Portfolio Manager: Brian Gahsman, Chief Investment Officer of the Sub-Advisor, is the Fund's Portfolio Manager and is primarily responsible for the day-to-day management of the Fund's portfolio. He has served the Fund in this capacity since the Fund commenced operations in 2017.

Purchase and Sale of Fund Shares: The minimum initial investment in all share classes of the Fund is \$2,500 for regular and tax-deferred plans, such as IRA and 401(k) accounts, and \$100 for an automatic investment plan account. The minimum subsequent investment in all share classes of the Fund is \$100. You may purchase and redeem shares of the Fund on any day that the New York Stock Exchange is open. Redemption requests may be made in writing, by telephone or through a financial intermediary to the Fund or the Transfer Agent and will be paid by check or wire transfer.

Tax Information: Dividends and capital gain distributions you receive from the Fund, whether you reinvest your distributions in additional Fund shares or receive them in cash, are taxable to you at either ordinary income or capital gains tax rates unless you are investing through a tax-deferred plan such as an IRA or 401(k) plan. If you are investing in a tax-deferred plan, distributions may be taxable upon withdrawal from the plan.

Payments to Broker-Dealers and Other Financial Intermediaries: If you purchase the Fund through a broker-dealer or other financial intermediary (such as a bank), the Fund and its related companies may pay the intermediary for the sale of Fund shares and related services. These payments may create a conflict of interest by influencing the broker-dealer or other intermediary and your salesperson to recommend the Fund over another investment. Ask your salesperson or visit your financial intermediary's website for more information.

FUND SUMMARY: ALPHACENTRIC SYMMETRY STRATEGY FUND

Investment Objective: The Fund's investment objective is capital appreciation.

Fees and Expenses of the Fund: This table describes the fees and expenses that you may pay if you buy, hold, and sell shares of the Fund. You may pay other fees, such as brokerage commissions and other fees to financial intermediaries, which are not reflected in the table and Example below. You may qualify for sales charge discounts on purchases of Class A shares if you and your family invest, or agree to invest in the future, at least \$50,000 in the Fund. More information about these and other discounts is available from your financial professional and is included in the section of the Fund's prospectus entitled How to Buy Shares on page 73 and "Appendix A – Intermediary-Specific Sales Charge Reductions and Waivers" and in the sections of the Fund's Statement of Additional Information entitled Reduction of Up-Front Sales Charge on Class A Shares on page 56 and Waiver of Up-Front Sales Charge on Class A Shares on page 57.

Shareholder Fees	Class	Class	Class
(fees paid directly from your investment)	A	C	I
Maximum Sales Charge (Load) Imposed on Purchases (as a % of offering price)	5.75%	None	None
Maximum Deferred Sales Charge (Load)	$1.00\%^{1}$	None	None
Maximum Sales Charge (Load) Imposed on Reinvested Dividends and other Distributions	None	None	None
Redemption Fee	None	None	None
Annual Fund Operating Expenses (expenses that you pay each year as a percentage of the value of your investment)			
Management Fees	1.35%	1.35%	1.35%
Distribution and Service (12b-1) Fees	0.25%	1.00%	0.00%
Other Expenses	0.35%	0.35%	0.35%
Acquired Fund Fees and Expenses ²	0.08%	0.08%	0.08%
Total Annual Fund Operating Expenses	2.03%	2.78%	1.78%
Fee Waiver and/or Expense Reimbursement ³	(0.10)%	(0.10)%	(0.10)%
Total Annual Fund Operating Expenses After Fee Waiver and/or Expense Reimbursement ¹	1.93%	2.68%	1.68%

The 1.00% maximum deferred sales charge may be assessed in the case of investments at or above the \$1 million breakpoint (where you do not pay an initial sales charge) on shares redeemed within eighteen months of purchase.

Example: This Example is intended to help you compare the cost of investing in the Fund with the cost of investing in other mutual funds. The Example assumes that you invest \$10,000 in the Fund for the time periods indicated, and then hold or redeem all of your shares at the end of those periods. The Example only accounts for the Fund's expense limitation in place through its expiration period, July 31, 2024, and then depicts the Fund's total annual expenses thereafter. The Example also assumes that your investment has a 5% return each year and that the Fund's operating expenses remain the same. Although your actual costs may be higher or lower, based on these assumptions your costs would be:

<u>Year</u>	Class A	Class C	Class I
1	\$760	\$271	\$171
3	\$1,166	\$853	\$551
5	\$1,597	\$1,460	\$955
10	\$2,790	\$3,102	\$2,086

^{2.} Acquired Fund Fees and Expenses are the indirect costs of investing in other investment companies. The total annual fund operating expenses in this fee table will not correlate to the expense ratio in the Fund's financial highlights because the financial statements include only the direct operating expenses incurred by the Fund, not the indirect costs of investing in other investment companies.

AlphaCentric Advisors LLC (the "Advisor")has contractually agreed to waive management fees and/or reimburse expenses of the Fund to the extent necessary to limit total annual fund operating expenses (excluding brokerage costs; underlying fund expenses; borrowing costs, such as (a), interest and (b) dividends on securities sold short; taxes; and, extraordinary expenses) at 1.85%, 2.60% and 1.60% of the Class A Shares Class, C Shares and Class I Shares, respectively, through July 31, 2024. This agreement may be terminated by the Fund's Board of Trustees only on 60 days' written notice to the Advisor, by the Advisor with the consent of the Board of Trustees, or upon the termination of the Management Agreement between the Trust and the Advisor. Fee waivers and expense reimbursements are subject to possible recoupment by the Advisor from the Fund in future years on a rolling three-year basis (within the three years after the fees have been waived or reimbursed) so long as such recoupment does not cause the Fund's expense ratio (after the repayment is taken into account) to exceed either: (i) the Fund's expense limitation at the time such expenses were waived or (ii) the Fund's current expense limitation at the time of recoupment.

<u>Portfolio Turnover</u>: The Fund pays transaction costs, such as commissions, when it buys and sells securities (or "turns over" its portfolio). A higher portfolio turnover may indicate higher transaction costs and may result in higher taxes when Fund shares are held in a taxable account. These costs, which are not reflected in annual fund operating expenses or in the Example, affect the Fund's performance. The portfolio turnover rate of the Fund for the fiscal year ended March 31, 2023 was 362% of the average value of its portfolio.

Principal Investment Strategies:

The Fund's investment sub-advisor, Mount Lucas Management LP (the "Sub-Advisor"), seeks to achieve the Fund's investment objective by employing two complementary strategies:

- Traditional Component Strategy
- Alternative Component Strategy

The Traditional Component Strategy seeks to capture returns that have been historically associated with risk premiums for investing in equity and debt securities. Risk premiums are the difference between the expected return on an investment and the return on a risk-free investment. The Sub-Advisor executes this strategy by investing in: (A) common stocks, and (B) exchange traded funds ("ETFs") that hold (i) preferred stock, (ii) corporate bonds, (iii) corporate loans, (iv) dividend paying common stock, (v) emerging market securities, (vi) sovereign debt, (vii) income producing mortgage REITS, (viii) convertible bonds, (ix) municipal bonds, (x) inflation linked bonds, (xi) credit default linked instruments, and (xii) equity linked contracts. The Sub-Advisor expects this strategy to benefit from periods of economic growth.

The Alternative Component Strategy seeks to capture returns from, what the Sub-Advisor believes, are short term dislocations in currency, interest rate and commodity markets. The Sub-Advisor executes this strategy by investing in: (A) futures contracts, (B) forward contracts, (C) swap contacts, and (D) options on futures contracts. The Sub-Advisor expects this strategy to benefit from periods of economic uncertainty and risk. The Fund segregates the full notional amount of any written credit default swap to cover its obligations. The Sub-Advisor uses a quantitative investment process for selecting portfolios of securities primarily in, but not limited to, the U.S., Europe, and Japan.

The Sub-Advisor invests without restriction as to capitalization, country, credit quality, and debt maturity. The Fund may invest in below investment grade debt instruments (commonly known as junk bonds) including securities that are in default. The Sub-Advisor invests up to 80% of Fund assets under the Traditional Component Strategy and invests up to 50% of Fund assets under the Alternative Component Strategy. The Sub-Advisor adjusts allocations between the strategies based on its view of expected returns. Within each strategy, the Sub-Advisor adjusts allocations between instruments based on its view of expected returns and each strategy if focused on a type of risk premium (either price risk premium or capital risk premium).

The Sub-Advisor executes a portion of the Alternative Component Strategy by investing up to 25% of Fund assets in a wholly-owned and controlled subsidiary (the "Subsidiary"). The Subsidiary is designed to enhance the ability of the Fund to obtain exposure to the commodities market through commodity linked investments consistent with the limits of the U.S. federal tax law requirements applicable to registered investment companies. The Subsidiary is subject to the same investment restrictions as the Fund, when viewed on a consolidated basis.

The Fund actively trades its portfolio investments, which may lead to higher transaction costs that may affect the Fund's performance.

The Fund is classified as "non-diversified" for purposes of the Investment Company Act of 1940 (the "1940 Act"), which means a relatively high percentage of the Fund's assets may be invested in the securities of a limited number of companies that could be in the same or related economic sectors.

Principal Risks of Investing in the Fund:

As with any mutual fund, there is no guarantee that the Fund will achieve its objective. Investment markets are unpredictable and there will be certain market conditions where the Fund will not meet its investment objective and will lose money. The Fund's net asset value ("NAV") and returns will vary and you could lose money on your investment in the Fund and those losses could be significant.

The following summarizes the principal risks of investing in the Fund. These risks could adversely affect the net asset value, total return and the value of the Fund and your investment.

Acquired Fund Risk. Because the Fund may invest in other investment companies, the value of your investment will fluctuate in response to the performance of the acquired funds. Investing in acquired funds involves certain additional expenses and certain tax results that would not arise if you invested directly in the securities of the acquired funds.

Commodity Risk: Investing in the commodities markets may subject the Fund to greater volatility than investments in traditional securities. Commodity prices may be influenced by unfavorable weather, animal and plant disease, geological and environmental factors as well as changes in government regulation such as tariffs, embargoes or burdensome production rules and restrictions.

Credit Default Swap Index Products Risk: Credit default swap index products ("CDSIPs") are typically two-party financial contracts that transfer the credit exposure of the constituents of an index between the two parties (for example, between an exchange and the Fund). Under a typical CDSIP, one party (the "seller") receives pre-determined periodic payments from the other party (the "buyer"). The seller agrees to make compensating specific payments to the buyer if a negative credit event occurs, such as the bankruptcy or default by the issuer of the underlying debt instrument. The use of CDSIPs involves investment techniques and risks different from those associated with ordinary portfolio security transactions, such as potentially heightened counterparty, concentration and exposure risks.

Credit Risk. Credit risk is the risk that an issuer of a security will fail to pay principal and interest in a timely manner, reducing the Fund's total return. Credit risk may be substantial for the Fund.

Derivatives Risk. Even a small investment in derivatives (which include options, futures and other transactions) may give rise to leverage risk (which can increase volatility and magnify the Fund's potential for loss), and can have a significant impact on the Fund's performance. Derivatives are also subject to credit risk (the counterparty may default) and liquidity risk (the Fund may not be able to sell the security or otherwise exit the contract in a timely manner).

Emerging Markets Risk. Emerging market countries may have relatively unstable governments, weaker economies, and less-developed legal systems with fewer security holder rights. Emerging market economies may be based on only a few industries and security issuers may be more susceptible to economic weakness and more likely to default. Emerging market securities also tend to be less liquid. Due to this relative lack of liquidity, the Fund may have to accept a lower price or may not be able to sell a portfolio security at all. There may be less reliable or publicly available information about emerging markets due to non-uniform regulatory, auditing or financial recordkeeping standards (including material limits on PCAOB inspection, investigation and enforcement), which could cause errors in the implementation of the Fund's investment strategy.

Equity Security Risk. Common stocks are susceptible to general stock market fluctuations and to volatile increases and decreases in value as market confidence in and perceptions of their issuers change. Investor perceptions are based on various and unpredictable factors, including expectations regarding government, economic, monetary and fiscal policies; inflation and interest rates; economic expansion or contraction and global or regional political, economic and banking crises.

ETF Risk. The ETFs ("Underlying Funds") in which the Fund invests are subject to investment advisory and other expenses, which will be indirectly paid by the Fund. As a result, the cost of investing in the Fund will be higher than the cost of investing directly in the Underlying Funds and may be higher than other mutual funds that invest directly in stocks and bonds. Each of the Underlying Funds is subject to its own specific risks, but the Sub-Advisor expects the principal investments risks of such Underlying Funds will be similar to the risks of investing in the Fund. Like an open-end investment company (mutual fund), the value of an ETF can fluctuate based on the prices of the securities owned by the ETF, and ETFs are also subject to the following additional risks: (i) the ETF's market price may be less than its net asset value; (ii) an active market for the ETF may not develop; and (iii) market trading in the ETF may be halted under certain circumstances.

Fixed Income Risk. When the Fund invests in fixed income securities, the value of your investment in the Fund will fluctuate with changes in interest rates. Typically, a rise in interest rates causes a decline in the value of fixed income securities owned by the Fund. In general, the market price of fixed income securities with longer maturities will increase or decrease more in response to changes in interest rates than shorter-term securities. Prior to the cessation of LIBOR on June 30, 2023, the Fund had exposure to LIBOR-linked investments. While some instruments may provide for an alternative rate setting methodology, not all instruments may have such provisions and there is significant uncertainty regarding the effectiveness of any such alternative methodologies and potential for short-term and long-term market instability. The Fund cannot reasonably estimate the impact of the transition away from LIBOR at this time. There could be an adverse impact on the value of preferred and debt securities with floating or fixed-to-floating rate coupons.

Foreign Currency Risk. Currency trading risks include market risk, credit risk and country risk. Market risk results from adverse changes in exchange rates in the currencies the Fund is long or short. Credit risk results because a currency-trade counterparty may default. Country risk arises because a government may interfere with transactions in its currency.

Foreign Exchanges Risk. A portion of the derivatives trades made by the Fund may take place on foreign markets. Neither existing CFTC regulations nor regulations of any other U.S. governmental agency apply to transactions on foreign markets. Some of these foreign markets, in contrast to U.S. exchanges, are so-called principals' markets in which performance is the responsibility only of the individual counterparty with whom the trader has entered into a commodity interest transaction and not of the exchange or clearing corporation. In these kinds of markets, there is risk of bankruptcy or other failure or refusal to perform by the counterparty.

Foreign Investment Risk. Foreign investing involves risks not typically associated with U.S. investments, including adverse fluctuations in foreign currency values, adverse political, social and economic developments, less liquidity, greater volatility, less

developed or less efficient trading markets, political instability and differing auditing and legal standards. Investing in emerging markets imposes risks different from, or greater than, risks of investing in foreign developed countries.

Forward and Futures Contract Risk. The successful use of forwards and futures contracts draws upon the Advisor's and Sub-Advisor's skill and experience with respect to such instruments and are subject to special risk considerations. The primary risks associated with the use of forward and futures contracts are (a) the imperfect correlation between the change in market value of the instruments held by the Fund and the price of the forward or futures contract; (b) possible lack of a liquid secondary market for a forward or futures contract and the resulting inability to close a forward or futures contract when desired; (c) losses caused by unanticipated market movements, which are potentially unlimited; (d) the Advisor and Sub-Advisor's inability to predict correctly the direction of securities prices, interest rates, currency exchange rates and other economic factors; (e) the possibility that the counterparty will default in the performance of its obligations; and (f) if the Fund has insufficient cash, it may have to sell securities from its portfolio to meet daily variation margin requirements, and the Fund may have to sell securities at a time when it may be disadvantageous to do so.

Inflation-Indexed Bond Risk. Inflation-indexed bonds are fixed income securities whose principal values are periodically adjusted according to a measure of inflation. If the index measuring inflation falls, the principal value of inflation-indexed bonds will be adjusted downward, and consequently the interest payable on these securities (calculated with respect to a smaller principal amount) will be reduced. Repayment of the original bond principal upon maturity (as adjusted for inflation) is guaranteed in the case of U.S. Treasury inflation indexed bonds. For bonds that do not provide a similar guarantee, the adjusted principal value of the bond repaid at maturity may be less than the original principal. With regard to municipal inflation-indexed bonds and certain corporate inflation-indexed bonds, the inflation adjustment is reflected in the semi-annual coupon payment. As a result, the principal value of municipal inflation-indexed bonds and such corporate inflation indexed bonds does not adjust according to the rate of inflation. The value of inflation-indexed bonds is expected to change in response to changes in real interest rates. Real interest rates are tied to the relationship between nominal interest rates and the rate of inflation-indexed bonds. Inflation-indexed bonds may cause a potential cash flow mismatch to investors, because an increase in the principal amount of an inflation-indexed bond will be treated as interest income currently subject to tax at ordinary income rates even though investors will not receive repayment of principal until maturity. If the Fund invests in such bonds, it will be required to distribute such interest income in order to qualify for treatment as a regulated investment company and eliminate the Fund-level tax, without a corresponding receipt of cash, and therefore may be required to dispose of portfolio securities at a time when it may not be desirable.

Interest Rate Risk. Interest rate risk is the risk that bond prices overall, including the prices of securities held by the Fund, will decline over short or even long periods of time due to rising interest rates. Bonds with longer maturities tend to be more sensitive to interest rates than bonds with shorter maturities. For example, if interest rates go up by 1.0%, the price of a 4% coupon bond will decrease by approximately 1.0% for a bond with 1 year to maturity and approximately 4.4% for a bond with 5 years to maturity. Rising interest rates pose a heightened risk to the Fund's longer-term fixed income securities.

Junk Bond Risk. Lower-quality bonds, known as "high yield" or "junk" bonds, present greater risk than bonds of higher quality, including an increased risk of default. An economic downturn or period of rising interest rates could adversely affect the market for these bonds and reduce the Fund's ability to sell its bonds. The lack of a liquid market for these bonds could decrease the Fund's share price.

Leverage Risk. Using derivatives like futures and options to increase the Fund's combined long and short exposure creates leverage, which can magnify the Fund's potential for gain or loss and, therefore, amplify the effects of market volatility on the Fund's share price.

Liquidity Risk. Liquidity risk exists when particular investments are difficult to sell. Although most of the Fund's securities must be liquid at the time of investment, the Fund may purchase illiquid investments and securities may become illiquid after purchase by the Fund, particularly during periods of market turmoil. When the Fund holds illiquid investments, the Fund's investments may be harder to value, especially in changing markets, and if the Fund is forced to sell these investments to meet redemptions or for other cash needs, the Fund may suffer a loss. In addition, when there is illiquidity in the market for certain securities, the Fund, due to limitations on investments in illiquid investments, may be unable to achieve its desired level of exposure to a certain sector. Some investments held by the Fund may be difficult to sell, or illiquid, particularly during times of market turmoil. Illiquid investments may also be difficult to value. If the Fund is forced to sell an illiquid asset to meet redemption requests or other cash needs, the Fund may be forced to sell at a loss.

Management Risk. The Advisor's and Sub-Advisor's judgments about the attractiveness, value and potential appreciation of particular asset classes, securities and derivatives in which the Fund invests may prove to be incorrect and may not produce the desired results.

Market Risk. Overall securities and derivatives market risks may affect the value of individual instruments in which the Fund invests. Factors such as domestic and foreign economic growth and market conditions, interest rate levels, and political events affect the securities and derivatives markets. When the value of the Fund's investments goes down, your investment in the Fund decreases in value and you could lose money.

Model and Data Risk. Like all quantitative analysis, the investment models utilized by the Sub-Advisor carry the risk that the ranking system, valuation results and predictions might be based on one or more incorrect assumptions, insufficient historical data, inadequate

design, or may not be suitable for the purpose intended. In addition, models may not perform as intended for many reasons including errors, omissions, imperfections or malfunctions. Because the use of models are usually based on data supplied by third parties, the success of the Sub-Advisor's use of such models is dependent on the accuracy and reliability of the supplied data. Historical data inputs may be subject to revision or corrections, which may diminish data reliability and quality of predictive results. Changing and unforeseen market dynamics could also lead to a decrease in the short-term or long-term effectiveness of a model. Models may lose their predictive validity and incorrectly forecast future market behavior and asset prices, leading to potential losses. No assurance can be given that a model will be successful under all or any market conditions.

Municipal Securities Risk. The value of municipal bonds that depend on a specific revenue source or general revenue source to fund their payment obligations may fluctuate as a result of changes in the cash flows generated by the revenue source(s) or changes in the priority of the municipal obligation to receive the cash flows generated by the revenue source(s). In addition, tax laws are subject to change. Changes in federal tax laws or the activity of an issuer may adversely affect the tax-exempt status of municipal bonds. Investments in inverse floating rate securities typically involve greater risk than investments in municipal bonds of comparable maturity and credit quality and their values are more volatile than municipal bonds due to the leverage they entail.

Non-diversification Risk. Because a relatively high percentage of a non-diversified Fund's assets may be invested in the securities of a limited number of companies that could be in the same or related economic sectors, the Fund's portfolio may be more susceptible to any single economic, technological or regulatory occurrence than the portfolio of a diversified fund.

Options Risk. There are risks associated with the sale and purchase of call and put options. As the seller (writer) of a call option, the Fund assumes the risk of a decline in the market price of the underlying security below the purchase price of the underlying security less the premium received, and gives up the opportunity for gain on the underlying security above the exercise option price. Because they are unhedged, the Fund's written calls expose the Fund to potentially unlimited losses.

Options Market Risk. Markets for options and options on futures may not always operate on a fair and orderly basis. At times, prices for options and options on futures may not represent fair market value and prices may be subject to manipulation, which may be extreme under some circumstances. The dysfunction and manipulation of volatility and options markets may make it difficult for the fund to effectively implement its investment strategy and achieve its objectives and could potentially lead to significant losses.

Preferred Stock. The value of preferred stocks will fluctuate with changes in interest rates. Typically, a rise in interest rates causes a decline in the value of preferred stock. Preferred stocks are also subject to credit risk, which is the possibility that an issuer of preferred stock will fail to make its dividend payments.

Real Estate and REIT Risk. The Fund is subject to the risks of the real estate market as a whole, such as taxation, regulations and economic and political factors that negatively impact the real estate market and the direct ownership of real estate. These may include decreases in real estate values, overbuilding, rising operating costs, interest rates and property taxes. In addition, some real estate related investments are not fully diversified and are subject to the risks associated with financing a limited number of projects. REITs are heavily dependent upon the management team and are subject to heavy cash flow dependency, defaults by borrowers and self-liquidation.

Regulatory Risk. Changes in the laws or regulations of the United States or other countries, including any changes to applicable tax laws and regulations, could impair the ability of the Fund to achieve its investment objective and could increase the operating expenses of the Fund.

Sovereign Debt Risk. The issuer of the foreign debt or the governmental authorities that control the repayment of the debt may be unable or unwilling to repay principal or interest when due, and a Fund may have limited recourse in the event of a default. The market prices of sovereign debt, and the Fund's net asset value, may be more volatile than prices of U.S. debt obligations and certain emerging markets may encounter difficulties in servicing their debt obligations.

Swap Risk. Swaps are subject to tracking risk because they may not be perfect substitutes for the instruments they are intended to hedge or replace. Over the counter swaps are subject to counterparty default. Leverage inherent in derivatives will tend to magnify the Fund's losses.

Taxation Risk. By investing in commodities indirectly through the Subsidiary, the Fund will obtain exposure to the commodities markets within the federal tax requirements that apply to the Fund. However, because the Subsidiary is a controlled foreign corporation, any income received from its investments will be passed through to the Fund as ordinary income, which may be taxed at less favorable rates than capital gains.

Turnover Risk. Increased portfolio turnover causes the Fund to incur higher transactional and brokerage costs, which may adversely affect the Fund's performance and may produce increased taxable distributions.

Volatility Risk. Using derivatives that can create leverage, which can amplify the effects of market volatility on the Fund's share price and make the Fund's returns more volatile, which means that the Fund's performance may be subject to substantial short-term changes up or down.

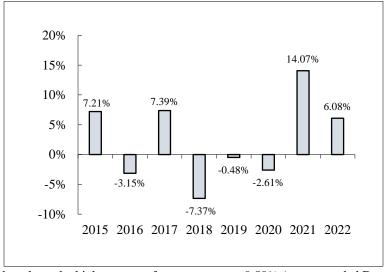
Wholly-Owned Subsidiary Risk. The Subsidiary is not registered under the Investment Company Act of 1940 ("1940 Act") and, unless otherwise noted in this Prospectus, is not subject to all of the investor protections of the 1940 Act. Changes in the laws of the United States and/or the Cayman Islands, under which the Fund and the Subsidiary, respectively, are organized, could result in the inability of the Fund and/or Subsidiary to operate as described in this Prospectus and could negatively affect the Fund and its shareholders. Your cost of investing in the Fund is higher because you indirectly bear the expenses of the Subsidiary. Shareholders of the Fund are indirectly subject to the principal risks of the Subsidiary by virtue of the Fund's investment in the Subsidiary. The Fund and the Subsidiary are "commodity pools" under the U.S. Commodity Exchange Act, and the Advisor is a "commodity pool operator" registered with and regulated by the Commodity Futures Trading Commission ("CFTC"). As a result, additional CFTC-mandated disclosure, reporting and recordkeeping obligations apply with respect to the Fund and the Subsidiary and subject each to CFTC penalties if reporting was found to be deficient.

Performance: The Fund acquired all of the assets and liabilities of MLM Symmetry Fund, LP (the "Predecessor Fund") in a tax-free reorganization on August 9, 2019. In connection with this acquisition, shares of the Predecessor Fund were exchanged for Class I shares of the Fund. The Fund's investment objectives, policies, restrictions, and guidelines are, in all material respects, equivalent to the Predecessor Fund's investment objectives, policies, restrictions, and guidelines. The Sub-Advisor was the adviser to the Predecessor Fund. The performance information set forth below includes the historical performance of the Predecessor Fund shares.

The bar chart and performance table below show the variability of the Fund's returns, which is some indication of the risks of investing in the Fund. The bar chart shows performance of the Fund's Class I shares for each full calendar year since the Predecessor Fund's inception. Although Class A, and Class C shares have similar annual returns to Class I shares because the classes are invested in the same portfolio of securities, the returns for Class A, and Class C shares are different from Class I shares because Class A, and Class C shares have different expenses than Class I shares. The performance table compares the performance of the Fund's shares over time to those of a broad-based market index and a blended index. You should be aware that the Fund's and Predecessor Fund's past performance (before and after taxes) may not be an indication of how the Fund will perform in the future.

The Fund's performance provided below for periods prior to the commencement of the Fund's operations is that of the Predecessor Fund, which includes all of the Predecessor Fund's gross fees and expenses over various periods ended December 31, 2019, as adjusted to include the applicable sales loads of each class of shares of the Fund. The performance of the Predecessor Fund has not been restated to reflect the fees, estimated expenses and fee waivers and/or expense limitations applicable to each class of shares of the Fund. If the performance of the Predecessor Fund had been restated to reflect the applicable fees and expenses of each class of shares of the Fund, the performance would have been lower. The Predecessor Fund did not have a distribution policy. It was a limited partnership, did not qualify as a regulated investment company for federal income tax purposes, and it did not pay dividends and distributions. As a result of the different tax treatment, we are unable to show the after-tax returns for the Predecessor Fund prior to its operations as the Fund. The Predecessor Fund was not registered under the 1940 Act and, therefore, was not subject to certain investment restrictions, limitations and diversification requirements that are imposed by the 1940 Act. If the Predecessor Fund had been registered under the 1940 Act, the Predecessor Fund's performance may have been adversely affected.

AlphaCentric Symmetry Strategy Fund Annual Total Returns



During the period shown in the bar chart, the highest return for a quarter was 9.89% (quarter ended December 31, 2020), and the lowest return for a quarter was (11.28)% (quarter ended March 31, 2020). The Fund's Class I shares year-to-date returns for the period ended June 30, 2023 was 0.78%.

AlphaCentric Symmetry Strategy Fund Average Annual Total Returns (for the periods ended December 31, 2022)

Class I Shares	1 Year	5 Year ¹	Since the Predecessor Fund's Inception (9/1/14) 1
Return Before Taxes	6.08%	1.67%	3.45%
Return After Taxes on Distributions	2.50%	0.69%	2.85%
Return After Taxes on Distributions and Sale of Fund Shares	3.89%	0.93%	2.48%
Class A Shares ²			
Return Before Taxes	(0.31)%	1.45%	3.21%
Class C Shares			
Return Before Taxes	5.05%	0.70%	2.44%
BofA Merrill Lynch 3-Month U.S. Treasury Bill Index ³ (reflects no deduction for fees, expenses or taxes)	1.47%	1.27%	0.91%
MSCI World/Bloomberg US Aggregate Bond Blended			
Index ⁴ (reflects no deduction for fees, expenses or taxes)	(16.67)%	2.95%	3.57%

- 1. Includes the effect of performance fees paid by the investors of the Predecessor Fund.
- 2. Includes the effect of the maximum sales load.
- 3. BofA Merrill Lynch 3-Month U.S. Treasury Bill Index tracks the performance of the U.S. dollar denominated U.S. Treasury Bills publicly issued in the U.S. domestic market with a remaining term to final maturity of less than 3 months.
- 4. MSCI World/Bloomberg US Aggregate Bond Blended Index reflects an unmanaged portfolio of 60% of the MSCI World Index and 40% of the Bloomberg U.S. Aggregate Bond Index.

Updated performance information and daily net asset value per share are available at no cost by calling toll-free 1-844-223-8637.

Advisor: AlphaCentric Advisors LLC is the Fund's investment advisor.

Sub-Advisor: Mount Lucas Management LP is the Fund's investment sub-advisor.

Portfolio Managers: Gerald L. Prior, III, Chief Operating Officer and Portfolio Manager of Mount Lucas; David Aspell, Portfolio Manager of Mount Lucas; and Timothy J. Rudderow Sr., Chief Executive Officer and Chief Investment Officer of Mount Lucas are the Fund's Portfolio Managers and are jointly and primarily responsible for the day-to-day management of the Fund's portfolio. They have served the Fund as Portfolio Managers since the Fund commenced operations in August 2019.

Purchase and Sale of Fund Shares: The minimum initial investment in all share classes of the Fund is \$2,500 for regular and tax-deferred plans, such as IRA and 401(k) accounts, and \$100 for an automatic investment plan account. The minimum subsequent investment in all share classes of the Fund is \$100. You may purchase and redeem shares of the Fund on any day that the New York Stock Exchange is open. Redemption requests may be made in writing, by telephone or through a financial intermediary to the Fund or the Transfer Agent and will be paid by check or wire transfer.

Tax Information: Dividends and capital gain distributions you receive from the Fund, whether you reinvest your distributions in additional Fund shares or receive them in cash, are taxable to you at either ordinary income or capital gains tax rates unless you are investing through a tax-deferred plan such as an IRA or 401(k) plan. If you are investing in a tax-deferred plan, distributions may be taxable upon withdrawal from the plan.

Payments to Broker-Dealers and Other Financial Intermediaries: If you purchase the Fund through a broker-dealer or other financial intermediary (such as a bank), the Fund and its related companies may pay the intermediary for the sale of Fund shares and related services. These payments may create a conflict of interest by influencing the broker-dealer or other intermediary and your salesperson to recommend the Fund over another investment. Ask your salesperson or visit your financial intermediary's website for more information.

ADDITIONAL INFORMATION ABOUT THE FUNDS' PRINCIPAL INVESTMENT STRATEGIES AND RELATED RISKS

INVESTMENT OBJECTIVES

The investment objective of each Fund is non-fundamental and may be changed by the Board of Trustees (the "Board") without shareholder approval. If the Board decides to change a Fund's investment objective, or in regard to the AlphaCentric Robotics and Automation Fund, change the Fund's policy to invest at least 80% of the Fund's net assets plus borrowings for investment purposes in companies involved in robotics-related and/or automation-related products and/or services, or in regard to AlphaCentric SWBC Municipal Opportunities Fund, to invest at least 80% of its net assets (plus borrowings for investment purposes) in municipal securities (directly or through underlying funds) that are exempt from federal income tax shareholders, or in regard to the AlphaCentric LifeSci Healthcare Fund, to invest at least 80% of its net assets (plus borrowings for investment purposes) in the securities of companies in the life sciences and healthcare sectors, shareholders will be given 60 days' advance notice.

Fund	Investment Objective
AlphaCentric Income Opportunities Fund	The Fund's objective is current income.
AlphaCentric LifeSci Healthcare Fund	The Fund's investment objective is long-term capital appreciation.
AlphaCentric SWBC Municipal Opportunities Fund	The Fund's investment objective is to provide income exempt from federal income tax with capital appreciation as a secondary objective.
AlphaCentric Premium Opportunity Fund	The Fund's investment objective is to achieve long-term capital appreciation.
AlphaCentric Robotics and Automation Fund	The Fund's investment objective is long-term capital appreciation.
AlphaCentric Symmetry Strategy Fund	The Fund's investment objective is capital appreciation.

PRINCIPAL INVESTMENT STRATEGIES

Each Fund's main investment strategies are discussed in the Summary Section for the Fund and are the strategies that the Advisor and/or Sub-Advisor believes are most likely to be important in trying to achieve the Fund's investment objective. You should note, however, that each Fund may use other non-principal strategies and invest in other securities not described in this prospectus, which are disclosed in detail in the Funds' Statement of Additional Information ("SAI"). For a copy of the SAI please call toll free at 1-844-ACFUNDS (844-223-8637) or visit the Funds' website at www.AlphaCentricFunds.com.

AlphaCentric Income Opportunities Fund

The Fund seeks to achieve its investment objective by primarily investing in asset-backed fixed income securities, such as securities backed by credit card receivables, automobiles, aircraft, student loans, equipment leases, and agency and non-agency residential and commercial mortgages. Asset-backed securities in which the Fund may invest also include CDOs, CLOs and privately-offered collateralized loans. The allocation of the Fund's investments in these various asset classes depends on the view of the Sub-Advisor, as to which asset classes offer the best risk-adjusted values in the marketplace at a given time. However, the Fund expects to focus its investments in non-agency residential mortgage backed securities. Under normal circumstances, the Fund invests over 25% of its assets in residential mortgage-backed securities (agency and non-agency) and commercial mortgage-backed securities. The Fund may be 100% invested in debt securities.

The Fund may also invest in corporate debt securities; U.S. Treasury and agency securities; structured notes, REITs, preferred stock, repurchase and reverse repurchase agreements; investment companies that invest in fixed income securities (including affiliated and unaffiliated funds); and over-the-counter and exchange-traded derivative instruments. The Fund will use derivatives for hedging purposes. The Fund may hedge against rising interest rates through interest rate swaps, interest rate-linked futures and options. The Fund may hedge against rising default rates through credit default swaps, total return swaps linked to an asset or asset class that is representative of the default risks faced by the Fund, and credit spread options. The Fund may also use one or more of these derivatives as a substitute for a security or asset class (commonly referred to as "a substitution hedge"). In addition, the Fund may take short positions in ETFs including inverse and leveraged ETFs to hedge interest rate and general market risks as well as to capitalize on an expected decline in security prices.

The Fund may invest in securities of any maturity or duration. The Fund does not limit its investments to a particular credit quality and may invest in distressed asset backed securities and other below investment grade securities (commonly referred to as "junk") without limitation. Below investment grade securities are those rated below Baa3 by Moody's Investor Services or equivalently by another nationally recognized statistical rating organization as well as non-rated securities. The Fund may invest in securities backed by sub-prime mortgages. The Fund may hold up to 15% of its net assets in illiquid investments.

In selecting securities for investment, the Sub-Advisor favors investments it believes are undervalued and have the potential to produce consistent returns in most interest rate environments. The Sub-Advisor selects those securities for investment that it believes offer the

best risk/return opportunity based on its analyses of a variety of factors including collateral quality, duration, structure, excess interest, credit support, potential for greater upside and less downside capture, liquidity, and market conditions. The Sub-Advisor attempts to diversify geographically and, with respect to asset backed securities, among servicing institutions. The Fund holds the securities in its portfolio until maturity but may sell the securities held in its portfolio when the opportunity to capture outsized returns exists, or when necessitated by asset flows into or out of the Fund.

The Fund's distribution policy is to make twelve monthly distributions to shareholders. The level of monthly distributions (including any return of capital) is not fixed and is neither designed to generate, nor expected to result in, distributions that equal a fixed percentage of the Fund's current net asset value per share. Shareholders receiving periodic payments from the Fund may be under the impression that they are receiving net profits. However, all or a portion of a distribution may consist of a return of capital. Shareholders should not assume that the source of a distribution from the Fund is net profit.

Distribution Policy and Goals:

The Fund's distribution policy is to make monthly distributions to shareholders. All income is distributed monthly regardless of whether such income is treated as return of capital.

The Fund generally distributes to shareholders substantially all of its net income (for example, interest and dividends) as well as substantially all of its net capital gains (that is, long-term capital gains from the sale of portfolio securities and short-term capital gains from both the sale of portfolio securities and option premium earned). In addition, pursuant to its distribution policy, the Fund may make distributions that are treated as a return of capital. Return of capital is the portion of a distribution that is the return of your original investment dollars in the Fund. A return of capital is not taxable to a shareholder unless it exceeds a shareholder's tax basis in the shares.

Returns of capital reduce a shareholder's tax cost (or "tax basis"). Once a shareholder's tax basis is reduced to zero, any further return of capital would be taxable. Shareholders receiving periodic payments from the Fund may be under the impression that they are receiving net profits. However, all or a portion of a distribution may consist of a return of capital (i.e., from your original investment). Shareholders should not assume that the source of a distribution from the Fund is net profit. Shareholders should note that return of capital will reduce the tax basis of their shares and potentially increase the taxable gain, if any, upon disposition of their shares. As required under the 1940 Act, the Fund will provide a notice to shareholders at the time of distribution when such distribution does not consist solely of net income. Additionally, each distribution payment will be accompanied by a written statement which discloses the source or sources of each distribution. The IRS requires you to report these amounts, excluding returns of capital, on your income tax return for the year declared. The Fund provides disclosures, with each monthly distribution, that estimate the percentages of the current and year-to-date distributions that represent (1) net investment income, (2) capital gains and (3) return of capital. At the end of the year, the Fund may be required under applicable law to re-characterize distributions made previously during that year among (1) ordinary income, (2) capital gains and (3) return of capital for tax purposes. An additional distribution may be made in December, and other additional distributions may be made with respect to a particular fiscal year in order to comply with applicable law. Distributions declared in December, if paid to shareholders by the end of January, are treated for federal income tax purposes as if received in December.

AlphaCentric LifeSci Healthcare Fund

The Fund seeks to achieve its investment objective by investing in life sciences and healthcare related companies that the Sub-Advisor believes to have growth potential. Under normal market conditions, the Fund invests at least 80% of its net assets plus borrowings for investment purposes in the securities of companies in the life sciences and healthcare sectors, which the Fund defines to be the category of companies related to producing or supplying facilities, supplies, technology, pharmaceuticals, equipment, devices or services for the preservation and care of a person's or animal's health. The Fund invests in equity securities, primarily common stock, of these companies and may also invest, from time to time, in ETFs that primarily invest in these companies. The Fund considers the composition of the underlying funds when determining its compliance with this test. Any investment in derivatives is valued on a market-to-market basis to the extent that they count towards this policy. The Fund defines life sciences and healthcare companies to include those companies are expected to derive 50% or more of their revenue from life sciences and healthcare related products and services including, but not limited to, healthcare services, healthcare facilities, healthcare supplies, healthcare information technology, healthcare information services, healthcare distribution, pharmaceuticals, pharmaceutical manufacturing products, pharmaceutical manufacturing services, medical equipment, medical devices, medical delivery, diagnostics, life science tools, biotechnology, synthetic biology, and managed healthcare. These companies may include development stage companies, which are entities devoting substantially all of their efforts establishing a business for which commercial operations have not commenced or no significant revenue is being generated.

The Fund may invest up to 15% of the Fund's net assets in private and other companies whose securities may have legal or contractual restrictions on resale or are otherwise illiquid such as initial public offerings, mezzanine financing offerings and other structured transactions. The Fund may invest in securities of companies of any market capitalization and may invest without limitation in securities of companies domiciled outside the United States either directly or through ADRs.

The Fund concentrates its investments (i.e., invests more than 25% of its assets) in the biotech and pharmaceutical; health care facilities and services; and medical equipment and devices industries. Each of these industries are commonly categorized to be within the healthcare sector because they share similar distribution channels and regulatory constraints.

For hedging purposes or when the Sub-Advisor anticipates significant price changes due to company or market moving events, the Fund may also invest in inverse ETFs and purchase and sell call and put options on equity securities of life sciences and healthcare companies. An inverse ETF is designed to produce daily returns, before the effect of fees and expenses, that are the opposite of the daily returns of a reference index. The Sub-Advisor will rebalance the inverse ETF position when necessary as dictated by the market.

The Sub-Advisor uses proprietary primary research to select companies it believes have significant potential to appreciate in value. The Sub-Advisor begins the investment selection process by systematically screening the universe of life sciences and healthcare companies using fundamental scientific and medical literature review and input from leading scientific and medical experts to identify highly innovative thematic areas of interest. Financial analysis, market projections and corporate diligence are then preformed to select the companies for investment and the price targets for the purchase and sale of each potential investment.

The Fund actively trades its portfolio investments, which may lead to higher transaction costs that may affect the Fund's performance.

AlphaCentric SWBC Municipal Opportunities Fund

The Fund seeks to achieve its investment objective by investing primarily in municipal securities which is exempt from regular federal individual income taxes. The Fund relies on the opinion of issuer's counsel in determining whether a security is exempt from regular federal income tax. The Fund selects investments without regard to the alternative minimum tax (AMT). Under normal market conditions, the Fund invests at least 80% of its net assets (plus borrowings for investment purposes) in municipal securities (directly or through underlying funds) that are exempt from regular federal income tax. Although municipal securities are exempt from regular federal income tax, they can generate income that is subject to the federal alternative minimum tax. The Fund considers the composition of the underlying funds when determining its compliance with this test. The Fund may also implement an overlay strategy under which the Fund may invest in derivatives to gain exposure to sovereign debt and corporate credit entities. Any investment in derivatives will be valued on a market-to-market basis to the extent that they count towards this policy.

The Fund invests in municipal securities issued by state governments, their political subdivisions (such as cities, towns, counties, agencies and authorities) and the District of Columbia, U.S. territories, commonwealths and possessions or by their agencies, instrumentalities and authorities. These primarily include municipal bonds and notes, interests in municipal leases, and tax-exempt commercial paper.

Municipal securities generally are classified as general or revenue obligations. General obligations are generally secured by the issuer's pledge of its full faith, credit and taxing power for the payment of principal and interest. General obligations may also be subject to appropriations. Revenue obligations are bonds whose principal and interest is payable only from the revenues derived from a particular facility or class of facilities, or a specific excise tax or other revenue source.

A minimum of 25% of the securities held by the Fund is invested in investment grade bonds and up to 75% of the securities the Fund buys may be high-yield below investment-grade securities (also known as "junk" bonds). Of the 75% lower grade fixed income securities, the Fund may buy up to 25% of the net assets of the fund in non-rated municipal bonds. Below-investment-grade debt securities are those rated below "BBB-" by S&P Global Ratings or "Baa3" by Moody's or comparable ratings by other nationally recognized statistical rating organizations (or, in the case of unrated securities, determined by the Fund's investment adviser to be comparable to securities rated below investment-grade). The Fund may buy bonds of any rating, including unrated bonds, and may invest in bonds that are in default. To the extent the Fund invests in pre-refunded municipal securities collateralized by U.S. government securities, the Fund may treat those securities as investment-grade (AAA) securities even if the issuer itself has a below-investment-grade rating. The Fund may invest up to 15% of the Fund's net assets in investments that have legal or contractual restrictions on resale or are otherwise illiquid.

The Fund may purchase up to 50% of its net assets in structured tax advantaged income producing products such as municipal closed-end funds that may offer value based on the income produced or the premium or discount at which the product is valued. These products generally contain embedded leverage of up to 45%, so their price sensitivity to interest rate or credit spread changes will generally be magnified compared to unlevered municipal portfolios. Embedded leverage is the notional value in excess of the assets needed to maintain a position or the leverage employed by the underlying closed-end fund.

Due to the inherent diversification of structured products the last listed average maturity, average duration and average ratings are used to calculate their effects on the Fund's overall statistics. The Fund does not limit its investments to securities of a particular maturity range or duration, and may hold securities short- or long-term, or of negative duration. Duration is a measure used to determine the sensitivity of a security's price to changes in interest rates. The longer a security's duration, the more sensitive it will be to changes in interest rates. For example, if a bond has a duration of 5 years, a 1% rise in rates would result in a 5% decline in the bond's price. If a bond has a duration of 10 years, a 1% rise in interest rates would result in a 10% decline in the bond's price.

The Fund can invest in the inverse floater residual certificates of Tender Option Bond Trusts ("TOB Residuals"), a variable rate obligation and form of derivative, to seek increased income and return. The Fund's investment in inverse floaters entails a degree of

economic leverage. Economic leverage is the indirect leverage embedded in the investment that results in gains or losses without an obligation on the Fund above its initial investment. The Fund can expose up to 35% of its total assets to the effects of leverage from its investments in inverse floaters.

In selecting securities for the Fund, the portfolio managers look at a wide range of municipal sectors, coupons, and revenue sources for high-yield, tax-exempt municipal securities that (1) offer high-income opportunities, (2) might be overlooked by other investors and funds (including unrated securities or securities of smaller issuers), or (3) are special situations that provide opportunities for value. The portfolio managers may consider selling a security if any of these factors no longer applies to a security purchased for the Fund but are not required to do so.

The Fund may purchase securities on a when-issued, delayed delivery or forward commitment basis.

The Municipal Sub-Advisor uses a relative value approach to profit from investment opportunities within the municipal securities market. The Municipal Sub-Advisor seeks to invest in undervalued securities in order to capitalize on price appreciation and superior cash flows.

The Fund actively trades its portfolio investments, which may lead to higher transaction costs that may affect the Fund's performance.

Overlay Strategy

The Fund's overlay strategy seeks risk-adjusted returns over time and is based on the technical analysis of market prices to determine market trends. The overlay strategy is not a hedging strategy. The Overlay Sub-Advisor applies proprietary quantitative, momentum-driven investment models to invest the Fund's assets under two mandates: the Fixed Income Trend Mandate and the Fixed Income Credit Mandate. This approach seeks to react to a wide range of market conditions, capture generally uncorrelated investment returns and provide a diversifying fixed income strategy to the Fund. Under the Fixed Income Trend Mandate, the Overlay Sub-Advisor uses its proprietary quantitative trend-following models to invest in either long or short U.S. and foreign government bond futures possessing attractive price momentum characteristics. The Fixed Income Credit Mandate uses its proprietary quantitative trend-following models to invest in credit default swaps indices, to gain either long or short exposure to a broad basket of high yield and investment grade corporate credit entities which possess attractive price momentum characteristics.

The Fund may invest in short-term debt securities or cash for operational purposes including maintaining liquidity to accommodate redemption requests, to rebalance assets between the mandates, and for defensive purposes such as when market conditions are not favorable. The overlay's Fixed Income Trend Mandate utilizes futures contracts. Futures are exchange-traded contracts in which the Fund agrees to receive or deliver an underlying commodity, or an equivalent cash settlement if the contracts are written on an index, at a specified date in the future. For example, treasury futures are written on various maturity U.S. government obligations and are settled by the physical delivery of suitable U.S. government bonds on the expiration date. The overlay's Fixed Income Credit Mandate utilizes centrally cleared credit default swap indices. The Fund segregates the full notional amount of any credit default swap index to cover its obligations.

AlphaCentric Premium Opportunity Fund

Under normal circumstances, the Fund seeks to achieve its investment objective by investing primarily in long and short futures and call and put options on futures on the S&P 500 Index; futures contracts on the Cboe Volatility Index; and cash and cash equivalents, including money market funds and treasury securities. The Fund may also invest in securities that represent the return of a securities index (such as exchange traded funds like the SPDR Trust Series I units); volatility exchange traded funds; and income securities of any maturity or credit quality (including lower quality fixed income securities, commonly referred to as "junk" bonds), and investment companies that invest in such income securities (including affiliated and unaffiliated investment companies).

Call and put options give you the right to buy (call) or sell (put), in exchange for a premium, certain underlying securities at specified prices, known as strike prices, before predetermined expiration dates. Buyers of option contracts are long, while sellers or writers of option contracts are short. The buyers believe the price of the underlying security will go down; whereas sellers believe the price of the underlying security will go up. The Fund seeks capital appreciation over the long-term.

The Fund's strategy employs a rules-based program that seeks to achieve its investment objective in three ways: (1) the Fund collects premiums on options it sells; (2) the Fund may enter into positions designed to hedge or profit from either an increase or a decrease in Index volatility; and (3) the Fund may increase or decrease the balance of puts and calls and futures based on market direction.

The Fund actively trades its portfolio investments, which may lead to higher transaction costs that may affect the Fund's performance.

AlphaCentric Robotics and Automation Fund

The Fund seeks to achieve its investment objective by investing in a portfolio of U.S. and foreign common stock of companies involved in innovative and breakthrough technologies across multiple sectors. Under normal market conditions, the Fund invests at least 80% of its net assets plus any borrowings for investment purposes in companies involved in robotics-related and/or automation-related products and/or services. Such products and services include any technology, service or device that supports, aids or contributes to any type of robot; robotic action; automation system process, software or management; machine learning; objects that are able to connect and transfer data via the internet (known as "the Internet of Things"); artificial intelligence; and human/machine interfaces. The Fund's portfolio is composed of companies with game changing technologies in sectors such as manufacturing, infrastructure, transportation, energy, healthcare, information technology, media and communication services. These companies have a minimum market capitalization of \$50 million with a sequential increase in annual research and development spending and derive a substantial amount of revenues from robotics and automation related end markets. The Fund concentrates its investments (i.e., invests more than 25% of its assets) in machinery and electrical equipment industries, collectively. The Fund separately concentrates its investments (i.e., invests more than 25% of its assets) in the healthcare equipment and supplies and healthcare technology industries, collectively. The Fund expects to invest primarily in developed markets, but may also invest in emerging markets. The Fund may invest in any company with a market capitalization over \$50 million.

The Sub-Advisor employs proprietary bottom-up research to identify companies worldwide with innovation technologies, such as robotics and automation companies, and potential for long-term outperformance. After such innovative companies are identified, the companies are screened and only those companies meeting the Sub-Advisor's quantitative criteria are considered for investment. Companies are sold when the initial growth potential is no longer foreseeable.

When it deems appropriate, the Sub-Advisor may endeavor to hedge market risk by investing in inverse (short) ETFs, market volatility-linked ETFs, and invest in cash and cash equivalents. Inverse ETFs are designed to produce daily returns, before the effect of fees and expenses, that are the opposite of the daily returns of a reference index. Volatility ETFs are designed to track (before the effect of fees and expenses) the daily returns of an index of market volatility, such as the Chicago Board Options Exchange's Volatility Index. A volatility ETF is an ETF that holds underlying assets that track an index. These ETFs may be leveraged ETFs, which are designed to produce daily returns (before fees and expenses) that are a multiple of a reference index or asset. Depending on the Sub-Advisor's assessment of market conditions, the Sub-Advisor expects the Fund's net long market exposure (long positions net of non-speculative short positions intended as market hedges) may range from approximately zero to 100% of the Fund's NAV.

The Fund considers the investments of its underlying funds, including ETFs, when determining its compliance with its policy to invest at least 80% of its net assets in companies involved in robotics-related and/or automation-related products and/or services, and its policies to concentrate its investments in the machinery and electrical equipment industries and in the healthcare equipment and supplies and healthcare technology industries.

AlphaCentric Symmetry Strategy Fund

The Sub-Advisor seeks to achieve the Fund's investment objective by employing two complementary strategies:

- Traditional Component Strategy
- Alternative Component Strategy

Traditional Component Strategy

The Traditional Component Strategy seeks to capture returns that have been historically associated with risk premiums for investing in equity and debt securities. Risk premiums are the difference between the expected return on an investment and the return on a risk-free investment. The Sub-Advisor executes this strategy by investing in: (A) common stocks, and (B) exchange traded funds ("ETFs") that hold (i) preferred stock, (ii) corporate bonds, (iii) corporate loans, (iv) dividend paying common stock, (v) emerging market securities, (vi) sovereign debt, (vii) income producing mortgage REITS, (viii) convertible bonds, (ix) municipal bonds, (x) inflation linked bonds, (xi) credit default linked instruments, and (xii) equity linked contracts. Equity linked contracts are contracts for difference. A contract for difference offers exposure to price changes in an underlying security without ownership of such security, typically by providing investors the ability to trade on margin.

The Sub-Advisor seeks to capture the investment returns from risk associated with participating in the capital structuring of companies and countries primarily through, but not limited to, the equity and credit markets which have long existed as a means for business' and economies to raise capital to fund their future growth. There are inherent risks involved with raising capital and growing a business. These markets exist to allow companies to transfer that risk to investors. In return, investors earn a premium for taking on that risk. The Sub-Advisor defines that transfer as the capital risk premium. The Sub-Advisor believes that, over the long term, the premium that is earned by investors is a direct result of the successful growth of those businesses. Short term opportunities may exist to profit from price dislocations, however, the fundamental basis for the existence of these markets is for long term growth. Based on that fundamental concept, the Sub-Advisor believes that the capital risk premium available in the equity and credit markets is primarily accessed from

investing long in those markets. The Sub-Advisor seeks to capture that broad risk premium using its interpretations of heavily researched and academically supported investment factors such as, but not limited to, value, momentum, low-volatility, size, income and concentration. Additionally, trend following may be used where the Sub-Advisor thinks it is best suited, as a risk control function, by allocating Fund assets away from risk markets to safety markets in periods of stress, and back to risk markets in periods of strength.

The Sub-Advisor uses a quantitative investment process for selecting portfolios of securities primarily in, but not limited to, the U.S., Europe, and Japan. Additionally, market exposures may be taken based on the Sub-Advisor's quantitative signals in sector, emerging country, and income ETFs among others, as well as broad based credit default swap indices. Investments in companies may be held directly in their securities or indirectly through ETFs or credit default swap indices. The Sub-Advisor selects investments for the Fund that may be of any market capitalization, sector, country, currency, maturity or credit rating. The Fund may invest in below investment grade securities, which are commonly referred to as "junk bonds", and in issuers in the U.S. and foreign developed and emerging markets.

The Fund will invest up to 80% of its assets in the Traditional Component and expects it to contribute about half of the Fund's risk over a market cycle. The Sub-Advisor expects this strategy to benefit from periods of economic growth.

Alternative Component Strategy

The Alternative Component Strategy seeks to capture returns from, what the Sub-Advisor believes, are short term dislocations in currency, interest rate and commodity markets. The Sub-Advisor executes this strategy by investing in: (A) futures contracts, (B) forward contracts, (C) swap contacts, and (D) options on futures contracts. The Fund segregates the full notional amount of any written credit default swap to cover its obligations.

The Alternative Component of the Fund's portfolio is rooted in the fact that there are operational risks which impact the running of a business on a day-to-day basis. These risks include such things as exogenous input costs, output price fluctuation, currency and interest rate movements. There is a desire for businesses to transfer these exposures to "price" risks and the currency, fixed income and commodity futures and derivative markets exist to allow them to do that. In return, investors typically earn a premium for assuming those risks. The Sub-Advisor defines that transfer as price risk premium. The Alternative Component of the Fund's portfolio seeks to capture the price risk premium by taking long and short positions on futures contracts, forward contracts, swaps (including, but not limited to, total return swaps), and/or options on futures contracts on or related to the following sectors: equities, currencies, fixed income, and commodities. Investments may be made in domestic and foreign markets, including emerging markets. Investment in these instruments may be made by the Fund directly or indirectly by investing through its Subsidiary (as described below).

The Alternative Component assets are allocated among various asset classes including currencies, fixed income, and commodities including metal, agricultural, energy and meat markets. The Sub-Advisor selects instruments providing exposure to each of the asset classes for investment based on the Sub-Advisor's proprietary quantitative models. These models may include, but are not limited to, both trend following and relative value models that generate buy or sell decisions in a particular market based on the quantitative analysis of technical market information (such as price, liquidity, and transaction costs) and/or non-price economic variables (such as economic statistics, interest rates, and supply/demand pressures).

The Sub-Advisor executes a portion of the Alternative Component Strategy by investing up to 25% of Fund assets in a wholly-owned and controlled subsidiary (the "Subsidiary"). The Subsidiary is designed to enhance the ability of the Fund to obtain exposure to the commodities market through commodity linked investments consistent with the limits of the U.S. federal tax law requirements applicable to registered investment companies. The Subsidiary is subject to the same investment restrictions as the Fund, when viewed on a consolidated basis.

The Fund invests up to 50% of its assets in the Alternative Component and expects it to contribute about half of the Fund's risk over a market cycle.

Traditional Component Strategy and Alternative Component Strategy Interaction

The Sub-Advisor invests up to 80% of Fund assets under the Traditional Component Strategy and invests up to 50% of Fund assets under the Alternative Component Strategy. Under normal market conditions, the Sub-Advisor invests in the Alternative Component and Traditional Component strategies in substantially equal risk adjusted proportions. The Sub-Advisor expects the Traditional Component to benefit from periods of economic growth and the Alternative Component to benefit from periods of economic uncertainty and growth risk. The Sub-Advisor adjusts allocations between the strategies based on its view of expected returns. Within each strategy, the Sub-Advisor adjusts allocations between instruments based on its view of expected returns and each strategy if focused on a type of risk premium (either price risk premium or capital risk premium).

The Fund actively trades its portfolio investments, which may lead to higher transaction costs that may affect the Fund's performance.

The Fund is classified as "non-diversified" for purposes of the Investment Company Act of 1940 (the "1940 Act"), which means a relatively high percentage of the Fund's assets may be invested in the securities of a limited number of companies that could be in the same or related economic sectors.

Subsidiary

The Fund executes a portion of its strategy by investing up to 25% of its total assets in a wholly-owned and controlled Subsidiary. The Subsidiary invests the majority of its assets in commodities and other futures contracts, forward contract, swaps, options on futures contracts, and collateral for such derivatives subject to the same investment restrictions as the Fund, when viewed on a consolidated basis. The principal investment strategies and principal investment risks of the Subsidiary are also principal investment strategies and principal risks of the Fund and are reflected in this Prospectus. The financial statements of the Subsidiary will be consolidated with those of the Fund. By investing in commodities indirectly through the Subsidiary, the Fund obtains exposure to the commodities markets within the federal tax requirements that apply to the Fund. Specifically, the Subsidiary provides the Fund with exposure to the commodities markets within the limitations of the federal tax requirements of Subchapter M of the Internal Revenue Code of 1986, as amended (the "Code"). Sub-chapter M requires, among other things, that at least 90% of the Fund's income be derived from securities or derived with respect to its business of investing in securities (typically referred to as "qualifying income"). The Fund invests in certain commodity-linked derivatives through the Subsidiary because income from these derivatives is not treated as "qualifying income" for purposes of the 90% income requirement if the Fund invests in the derivative directly.

The Internal Revenue Service has issued a number of private letter rulings to other mutual funds (unrelated to the Fund), which indicate that certain income from a fund's investment in a wholly-owned foreign subsidiary will constitute "qualifying income" for purposes of Subchapter M. The Fund does not have a private letter ruling. To satisfy the 90% income requirement, the Subsidiary will, no less than annually, declare and distribute a dividend to the Fund, as the sole shareholder of the Subsidiary, in an amount approximately equal to the total amount of "Subpart F" income (as defined in Section 951 of the Code) generated by or expected to be generated by the Subsidiary's investments during the fiscal year. Such dividend distributions are "qualifying income" pursuant to Subchapter M (Section 851(b)) of the Code.

Because the Fund may invest a substantial portion of its assets in the Subsidiary, which may hold some of the investments described in this Prospectus, the Fund may be considered to be investing indirectly in some of those investments through its Subsidiary. For that reason, references to the Fund may also include the Subsidiary.

The Subsidiary is subject to the same investment restrictions and limitations, and follows the same compliance policies and procedures, as the Fund. The Fund complies with the provisions of the 1940 Act governing investment policies, capital structure and leverage on an aggregate basis with the Subsidiary. In addition, the Subsidiary complies with the provisions of the 1940 Act relating to affiliated transactions and custody. The Fund's custodian also serves as the custodian to the Subsidiary.

Investment advisers to the Subsidiary comply with the provisions of the 1940 Act regarding investment advisory contracts and are considered to be an investment adviser to the Fund under the 1940 Act.

Temporary Defensive Positions

From time to time, each Fund may take temporary defensive positions, which are inconsistent with the Fund's principal investment strategies, in attempting to respond to adverse market, economic, political, or other conditions. For example, the Funds may hold all or a portion of their respective assets in money market instruments, including cash, cash equivalents, U.S. government securities, other investment grade fixed income securities, certificates of deposit, bankers' acceptances, commercial paper, money market funds and repurchase agreements. While a Fund is in a defensive position, the opportunity to achieve its investment objective will be limited. If a Fund invests in a money market fund, the shareholders of the Fund generally will be subject to duplicative management fees. Although a Fund would do this only in seeking to avoid losses, the Fund will be unable to pursue its investment objective during that time, and it could reduce the benefit from any upswing in the market. Each Fund also may also invest in money market instruments at any time to maintain liquidity or pending selection of investments in accordance with its policies.

Manager-of-Managers Order

Mutual Fund Series Trust and the Advisor have received an exemptive order (the "Order") from the SEC that would permit the Advisor, with the Board's approval, to enter into sub-advisory agreements with one or more sub-advisors without obtaining shareholder approval. The Order permits the Advisor, subject to the approval of the Board, to replace sub-advisors or amend sub-advisory agreements, including fees, without shareholder approval whenever the Advisor and the Board believe such action will benefit a Fund and its shareholders.

PRINCIPAL AND NON-PRINCIPAL INVESTMENT RISKS

All mutual funds carry a certain amount of risk. As with any mutual fund, there is no guarantee that a Fund will achieve its objective. Investment markets are unpredictable, and there will be certain market conditions where a Fund will not meet its investment objective

and will lose money. Each Fund's net asset value and returns will vary and you could lose money on your investment in the Fund and those losses could be significant. An investment in a Fund is not a complete investment program.

The table below identifies each Fund's principal risks and non-principal risks.

Key:

Principal Risk: ● Non-Principal Risk: ○ Not Applicable: blank

Risks	AlphaCentric Income Opportunities Fund	AlphaCentric LifeSci Healthcare Fund	AlphaCentric SWBC Municipal Opportunities Fund	AlphaCentric Premium Opportunity Fund	AlphaCentric Robotics and Automation Fund	AlphaCentric Symmetry Strategy Fund
Acquired Fund Risk	•	•	• Fund	• Fund	• Fund	• Fullu
ADR Currency Risk		0				
	0		0	0	0	0
ADRs Risk	0	•	0	0	0	0
Aerospace and Defense Industry Risk	0	0	0	0	0	0
Affiliated Investment Company Risk	•	0	0	•	0	0
Allocation Risk	0	0	0	0	0	0
Asset-Backed and Mortgage Backed Security Risk	•	0	0	0	0	0
Auto Components Industry Risk	0	0	0	0	0	0
Bank Loans Risk	0	0	0	0	0	0
Basic Materials Industry Risk	0	0	0	0	0	0
Biotech and Pharmaceutical Industry Risk		•			0	
Biotechnology Industry Risk	0	0	0	0	0	0
Business Development Companies ("BDC") Risk	0	0	0	0	0	0
Call Risk						
Call Options Risk	0	0	0	0	0	0
Capacity Risk	0	0	0	0	0	0
Cash or Cash Equivalents Risk	0	0	0	•	•	0
CDOs and CLOs Risk	•	0	0	0	0	0
Changing Fixed Income Market Conditions Risk	0	0	0	0	0	0
Collateralized Bond Obligation Risk	0	0	0	0	0	0
Commodity Risk	0	0	0	0	0	•
Common Stock Risk	0	0	0	0	•	0
Communication Services Sector Risk	0	0	0	0	0	
Concentration Risk	•	0	0	0	0	0
Conflict of Interest –	0	0	0	0	0	0
Advisors/Sub-Advisors Risk	O	Ü	Ŭ.	Ŭ	Ŭ	
Conflict of Interest – Portfolio Manager Risk	0	0	0	0	0	0
Consumer Discretionary Sector Risk	0	0	0	0	0	0
Consumer Staples Sector Risk	0	0	0	0	0	0
Convertible Bond Risk	0	0	0	0	0	0
Convertible Securities Risk	0	0	0	0	0	0
Counterparty Risk	0	0	0	0	0	0

	AlphaCentric Income Opportunities	AlphaCentric LifeSci Healthcare	AlphaCentric SWBC Municipal Opportunities	AlphaCentric Premium Opportunity	AlphaCentric Robotics and Automation	AlphaCentric Symmetry Strategy
Risks	Fund	Fund	Fund	Fund	Fund	Fund
Credit Default Swap Index Products Risk	0	0	0	0	0	•
Credit Default Swap Risk	•	0	•	0	0	0
Credit Risk	•	0	•	0	0	•
Credit Risk (for Floating	0	0	0	0	0	0
Rate Loans)						
Currency Risk	0	0	0	0	0	0
Derivatives Risk	•	0	•	•	0	•
Development Stage	0	0	0	0	0	0
Company Risk						
Distribution Policy Risk	•	0	0	0	0	0
Dividend Yield Risk	0	0	0	0	0	0
Duration Risk	0	0	0	0	0	0
Emerging Markets Risk	0	0	0	0	•	•
Energy Sector Risk	0	0	0	0	0	0
Equity Security Risk	0	•	0	0	•	•
ETF Risk	0	•	0		•	•
Exchange Traded Notes	0	0	0	0	0	0
Risk						
Extension Risk	•	0	•	0	0	0
Financials Sector Risk	0	0	0	0	0	0
Fixed Income Risk	•	0	•	•	0	•
Foreign Currency Risk	0	•	0	0	0	•
Foreign Exchanges Risk	0	•	0	0	0	•
Foreign Investment Risk	0	•	0	0	•	•
Forwards and Futures	0	0	0	0	0	•
Contract Risk				_		-
Futures Contract Risk	•	0	•	•	0	0
Geographic Concentration	0	0	0	0	0	0
Risk						
Growth Stock Risk	0	•	0	0	0	0
Healthcare Equipment and	0	0	0	0	•	0
Supplies Industry Risk						
Healthcare Facilities and	0	•	0	0	0	0
Services Industry Risk						
Healthcare Sector Risk		•	0		•	0
Healthcare Technology	0	0	0	0	•	0
Industry Risk						
Hedging Risk	•	•	0	•	•	0
Household Durables	0	0	0	0	0	0
Industry Risk	1					
Index Risk	0	0	0	•	0	0
Industrials Sector Risk	0	0	0	0	•	0
Industry Concentration	•	•			•	
Risk						
Inflation-Indexed Bond Risk	0	0	0	0	0	•
Inflation Protected Securities Risk	0	0	0	0	0	0
Information Technology	0	0	0	0	0	0
Sector Risk						
Infrastructure Sector Risk	0	0	0	0	0	0
Interest Rate Risk	0	0	-	0	0	•
Interest Rate Risk (for	0	0	0	0	0	0
Floating Rate Loans)	1		1			
Inverse ETF Risk	•	•	0	0	•	0
Investment Style Risk	0	0	0	0	0	0
IPO Risk	1	•	0	0	0	0
Issuer Specific Risk	0	0	0	0	0	0
Junk Bond Risk	•	0	•	•	0	•

	AlphaCentric Income Opportunities	AlphaCentric LifeSci Healthcare	AlphaCentric SWBC Municipal Opportunities	AlphaCentric Premium Opportunity	AlphaCentric Robotics and Automation	AlphaCentric Symmetry Strategy
Risks	Fund	Fund	Fund	Fund	Fund	Fund
Large Capitalization Stock Risk	0	•	0	0	•	0
Legislative Risk	0	0	•	0	0	0
Leverage Risk	•	0	•	•	0	•
Leveraged ETF Risk	•	0	0	0	•	0
LIBOR Transition Risk						
Life Science Sector Risk	0	•	0	0	0	0
Life Sciences Tools and Services Industry Risk	0	0	0	0	0	0
Limited History of	0	0	0	0	0	0
Operations Risk				_	_	
Liquidity Risk	•	•	•	•	•	•
Litigation Risk	0	0	0	0	0	0
Loan Risk	0	0	0	0	0	0
Machinery and Electrical Equipment Industry Risk	0	0	0	0	•	-
						_
Management Risk Manufacturing Sector Risk	•	•	0	•	•	0
Market Risk	•		•		•	•
Market Price Variance Risk	0	•	0	•		
Market Volatility-Linked	0	•	0	0	•	0
ETFs Risk	0	0	0	0	•	0
Media Sector Risk	0	0	0	0	0	0
Medical Equipment and Devices Industry Risk		•			0	
Medium (Mid) Capitalization Stock Risk	0	•	0	0	0	0
Metals and Mining Industry	0	0	0	0	0	0
Risk Micro Capitalization	0	•	0	0	•	0
Companies Risk MLP and MLP-Related	0	0	0	0	0	0
Securities Risk Model and Data Risk	0	0	•	0	0	•
Municipal Market Risk	0	0	•	0	0	0
Municipal Securities Risk	0	0	•	0	0	•
Non-diversification Risk	0	0	•	0	0	•
Options Risk	•	•	0	•	0	•
Options Market Risk	•	•	0	•	0	•
OTC Trading Risk	•	0	0	0	0	0
Overlay Risk	•		•	0	0	0
Preferred Stock Risk	•	0	0	0	0	•
Prepayment Risk	0	0	•	0	0	0
Privately Held Companies	0	0	0	0	0	0
Risk Real Estate and REIT Risk			0			_
	•	0	0	0	0	•
Regulatory Risk Repurchase and Reverse	•	0	0	•	•	0
Repurchase Agreement	•	U		U	0	O
Risk		_	_	_	_	_
Restricted Securities Risk	0	0	0	0	0	0
Risk Management Risk Robotics and Automation	0	0	0	0	•	0
Companies Risk						
Sector Exposure Risk	0	0	0	0	•	0
Security Risk	•	•	•	0	•	0
Segregation Risk	0	0	0	0	0	0
Semiconductor and Semiconductor Equipment Industry Risk	0	0	0	0	0	0

Risks	AlphaCentric Income Opportunities Fund	AlphaCentric LifeSci Healthcare Fund	AlphaCentric SWBC Municipal Opportunities Fund	AlphaCentric Premium Opportunity Fund	AlphaCentric Robotics and Automation Fund	AlphaCentric Symmetry Strategy Fund
Short Selling Risk	0	0	0	0	0	0
Smaller Capitalization Stock Risk	0	•	0	0	0	0
Small and Medium Capitalization Stock Risk	0	0	0	0	•	0
Software Industry Risk	0	0	0	0	0	0
Sovereign Debt Risk	0	0	•	0	0	•
Structured Note Risk	•	•	0	0	0	0
Sub-Prime Mortgage Risk	•	0	0	0	0	0
Swaps Risk	0	0	0	0	0	•
Taxation Risk						•
Tax Reform Risk on Municipals	0	0	•	0	0	0
Technology Hardware, Storage and Peripherals Industry Risk	0	0	0	0	0	0
Technology Sector Risk	0	0	0	0	0	0
Tender Option Bonds Risk	0	0	•	0	0	0
Tracking Risk of ETFs	0	0	0	0	0	0
Transportation Sector Risk	0	0	0	0	0	0
Turnover Risk	0	•	•	0	0	•
U.S. Agency Securities Risk	•	0	0	•	0	0
U.S. Government Obligations Risk	0	0	•	0	0	0
Utilities Sector	0	0	0	0	0	0
Volatility Risk	•	0	•	•	•	•
Volatility ETN Risk	0	0	0	0	0	0
Wholly-Owned Subsidiary Risk						•

Descriptions of these principal risks as well as the non-principal risks of the Funds are set forth below. These risks could adversely affect the net asset value, total return and the value of a Fund and your investment.

Acquired Fund Risk. Other investment companies including mutual funds, ETFs and closed-end funds ("Underlying Funds") in which a Fund invests are subject to investment advisory and other expenses, which will be indirectly paid by the Fund. As a result, the cost of investing in a Fund will be higher than the cost of investing directly in the Underlying Funds and may be higher than other mutual funds that invest directly in stocks and bonds. Each of the Underlying Funds is subject to its own specific risks, but the Advisor expects the principal investments risks of such Underlying Funds will be similar to the risks of investing in the applicable Fund. Additional risks of investing in ETFs and mutual funds are described below:

- Closed-End Fund Risk: Closed-end funds are subject to investment advisory and other expenses, which will be indirectly paid by a Fund. As a result, your cost of investing will be higher than the cost of investing directly in a closed-end fund and may be higher than other mutual funds that invest directly in stocks and bonds. Closed-end funds are also subject to management risk because the adviser to the underlying closed-end fund may be unsuccessful in meeting the fund's investment objective. These funds may also trade at a discount or premium to their net asset value and may trade at a larger discount or smaller premium subsequent to purchase by ta Fund. Since closed-end funds trade on exchanges, a Fund will also incur brokerage expenses and commissions when it buys or sells closed-end fund shares.
- ETF Tracking Risk: Investment in a Fund should be made with the understanding that the passive ETFs in which the Fund invests will not be able to replicate exactly the performance of the indices they track because the total return generated by the securities will be reduced by transaction costs incurred in adjusting the actual balance of the securities. In addition, the passive ETFs in which a Fund invests will incur expenses not incurred by their applicable indices. Certain securities comprising the indices tracked by the passive ETFs may, from time to time, temporarily be unavailable, which may further impede the passive ETFs' ability to track their applicable indices.
- o Inverse Correlation Risk: Underlying Funds that are inverse funds should lose value as the index or security tracked by such fund's benchmark increases in value; a result that is the opposite from traditional mutual funds. Successful use of inverse funds requires that the Advisor and/or Sub-Advisor correctly predict short term market movements. If a Fund invests in an inverse

fund and markets rise, the Fund could lose money. Inverse funds may also employ leverage such that their returns are more than one times that of their benchmark.

- o *Management Risk:* When a Fund invests in Underlying Funds there is a risk that the investment advisers of those Underlying Funds may make investment decisions that are detrimental to the performance of the Fund.
- Mutual Fund Risk: Mutual funds are subject to investment advisory and other expenses, which will be indirectly paid by a Fund. As a result, your cost of investing will be higher than the cost of investing directly in a mutual fund and may be higher than other mutual funds that invest directly in stocks and bonds. Mutual funds are also subject management risk because the adviser to the underlying mutual fund may be unsuccessful in meeting the fund's investment objective and may temporarily pursue strategies which are inconsistent with the applicable Fund's investment objective.
- O Net Asset Value and Market Price Risk: The market value of ETF shares may differ from their net asset value. This difference in price may be due to the fact that the supply and demand in the market for fund shares at any point in time is not always identical to the supply and demand in the market for the underlying basket of securities. Accordingly, there may be times when shares trade at a premium or discount to net asset value.
- o *Strategies Risk:* Each Underlying Fund is subject to specific risks, depending on the nature of the fund. These risks could include liquidity risk, sector risk, and foreign currency risk, as well as risks associated with fixed income securities and commodities.

ADR Currency Risk. To establish a value for the shares, the issuer establishes a "conversion rate" equal to one share of an ADR for a certain number of shares of the stock of a foreign company. This "conversion rate" establishes a universal monetary relationship between the value of the ADR and the local currency of the foreign company stock. Although an ADR is priced in U.S. dollars, in order to preserve the uniformity of the established "conversion rate," movements in the exchange rate of the local currency versus U.S. dollars are automatically reflected in the price of the ADR in U.S. dollars. Therefore, even if the price of the foreign security does not change on its market, if the exchange rate of the local currency relative to U.S. dollars declines, the ADR price would decline by a similar measure.

ADRs Risk. ADRs, which are typically issued by a bank, are certificates that evidence ownership of shares of a foreign company and are alternatives to purchasing foreign securities directly in their national markets and currencies. ADRs are subject to the same risks as direct investment in foreign companies and involve risks that are not found in investments in U.S. companies. In addition to the risks of investing in foreign securities discussed below, there is no guarantee that an ADR issuer will continue to offer a particular ADR. As a result, a Fund may have difficulty selling the ADR, or selling them quickly and efficiently at the prices at which they have been valued. In a sponsored ADR arrangement, the foreign company assumes the obligation to pay some or all of the depositary's transaction fees. Under an unsponsored ADR arrangement, the foreign company assumes no obligations and the depositary's transaction fees are paid directly by the ADR holders. Because unsponsored ADR arrangements are organized independently and without the cooperation of the foreign company, available information concerning the foreign company may not be as current as for sponsored ADRs and voting rights with respect to the deposited securities are not passed through. ADRs may not track the price of the underlying foreign securities on which they are based, and their value may change materially at times when U.S. markets are not open for trading. Certain ADRs are not listed on an exchange and therefore may be considered to be illiquid.

Aerospace and Defense Industry Risk. The aerospace and defense industry may be significantly affected by government aerospace and defense regulations, spending policies, and geopolitical stability because companies involved in this industry rely to a significant extent on U.S. (and other) government demand for their products and services. The financial condition of and investor interest in aerospace and defense companies will be negatively influenced by governmental defense spending policies that, outside the occurrence of certain events, such as terrorist attacks, war, and other geopolitical events, are typically under pressure from efforts to control the U.S. (and other) government budgets. The industry's reliance on the successful development and implementation of new defense and aerospace technologies may result in limited product lines, markets, financial resources, customers, or personnel, all of which may have an adverse effect on profit margins. Products and technologies may face obsolescence due to rapid technological developments and frequent new product introduction, and as such, companies may face unpredictable changes in growth rates, competition for the services of qualified personnel and competition from foreign competitors with lower production costs.

Affiliated Investment Company Risk. A Fund may invest in affiliated underlying funds (the "Affiliated Funds"), unaffiliated underlying funds, or a combination of both. The Advisor, therefore, is subject to conflicts of interest in allocating a Fund's assets among the Affiliated Funds. The Advisor will receive more revenue to the extent it selects Affiliated Fund rather than an unaffiliated fund for inclusion in the Fund's portfolio. In addition, the Advisor may have an incentive to allocate the Fund's assets to those Affiliated Funds for which the net advisory fees payable to the Advisor are higher than the fees payable by other Affiliated Funds.

Allocation Risk. The risk that if a Fund's strategy for allocating assets among different assets classes does not work as intended, the Fund may not achieve its objective or may underperform other funds with the same or similar investment strategy.

Asset-Backed and Mortgage-Backed Security Risk. Prepayment risk is associated with mortgage-backed and asset-backed securities. If interest rates fall, the underlying debt may be repaid ahead of schedule, reducing the value of a Fund's investments. If interest rates rise, there may be fewer prepayments, which would cause the average bond maturity to rise, increasing the potential for the Fund to lose money. The value of these securities may be significantly affected by changes in interest rates, the market's perception of issuers, and

the creditworthiness of the parties involved. The ability of a Fund to successfully utilize these instruments may depend on the ability of the Fund's Advisor or Sub-Advisor to forecast interest rates and other economic factors correctly. These securities may have a structure that makes their reaction to interest rate changes and other factors difficult to predict, making their value highly volatile. The more senior security classes are generally entitled to receive payment before the subordinate classes if the cash flow generated by the underlying assets is not sufficient to pay all investors. Certain mortgage-backed securities may be secured by pools of mortgages on single-family, multi-family properties, as well as commercial properties. Similarly, asset backed securities may be secured by pools of loans, such as student loans, automobile loans, equipment leases, and credit card receivables. The credit risk on such securities is affected by borrowers or lessees defaulting on their payments. The values of assets underlying mortgage-backed and asset-backed securities may decline and, therefore, may not be adequate to cover underlying investors. Mortgage-backed securities and other securities issued by participants in housing and commercial real estate finance, as well as other real estate-related markets have experienced extraordinary weakness and volatility in certain years. Possible legislation in the area of residential mortgages, credit cards and other loans that may collateralize the securities in which the Fund may invest could negatively impact the value of the Fund's investments. To the extent the Fund focuses its investments in particular types of mortgage-backed or asset-backed securities, the Fund may be more susceptible to risk factors affecting such types of securities. The liquidity of these assets may decrease over time.

Mortgage-backed securities represent participating interests in pools of residential mortgage loans, some of which are guaranteed by the U.S. government, its agencies or instrumentalities. However, the guarantee of these types of securities relates to the principal and interest payments and not the market value of such securities. In addition, the guarantee only relates to the mortgage-backed securities held by the Fund and not the purchase of shares of the Fund.

Mortgaged-backed securities do not have a fixed maturity and their expected maturities may vary when interest rates rise or fall. An increased rate of prepayments on the Fund's mortgage-backed securities will result in an unforeseen loss of interest income to the Fund as the Fund may be required to reinvest assets at a lower interest rate. A decreased rate of prepayments lengthens the expected maturity of a mortgaged-backed security. The prices of mortgage-backed securities may decrease more than prices of other fixed-income securities when interest rates rise.

Mortgaged-backed securities and collateralized mortgage obligations are subject to credit risk because underlying loan borrowers may default. Mortgaged-backed securities and collateralized mortgage obligations default rates tend to be sensitive to overall economic conditions and to localized property vacancy rates and prices. Borrower default rates may be significantly higher than estimated. Certain individual securities may be more sensitive to default rates because payments may be subordinated to other securities of the same issuer. The Advisor's assessment, or a rating agency's assessment, of borrower credit quality, default rates and loss rates may prove to be overly optimistic. Collateral mortgage obligations may be less susceptible to prepayment risk because payment priorities within the collateralized mortgage obligation may have the effect of a prepayment lock out period.

Auto Components Industry Risk. The auto components industry can be highly cyclical, and companies in the industry may suffer periodic operating losses. The industry can be significantly affected by labor relations and fluctuating component prices. While most of the major manufacturers are large, financially strong companies, many others are small and can be non-diversified in both product line and customer base.

Bank Loans Risk. The market for bank loans may not be highly liquid and a Fund may have difficulty selling them. These investments expose a Fund to the credit risk of both the financial institution and the underlying borrower. Bank loans settle on a delayed basis, potentially leading to the sale proceeds of such loans not being available to meet redemptions for a substantial period of time after the sale of the bank loans. Certain bank loans may not be considered "securities," and purchasers, such as a Fund, therefore may not be entitled to rely on the protections of federal securities laws, including anti-fraud provisions.

Basic Materials Industry Risk. To the extent that a Fund's investments are exposed to issuers conducting business in basic materials, the Fund is subject to the risk that the securities of such issuers will underperform the market as a whole due to legislative or regulatory changes, adverse market conditions and/or increased competition affecting that economic sector. The prices of the securities of basic materials companies also may fluctuate widely in response to such events.

Biotech and Pharmaceutical Industry Risk. The profitability of these companies is highly dependent on the development, procurement and marketing of drugs and the development, protection and exploitation of intellectual property rights and other proprietary information. These companies may be significantly affected by the expiration of patents or the loss of, or the inability to enforce, intellectual property rights. Research and other costs associated with developing or procuring new drugs and the related intellectual property rights can be significant and may not be successful. Many pharmaceutical companies face intense competition from new products and less costly generic products, which may make it difficult to raise the prices of their products and may result in price discounting. In addition, the process for obtaining regulatory approval from the U.S. Food and Drug Administration or other governmental regulatory authorities is long and costly and there is no assurance that the necessary approvals will be obtained or maintained by these companies.

These companies may be adversely affected by government regulation and changes in reimbursement rates from third-party payors, such as Medicare, Medicaid and other government-sponsored programs, private health insurance plans and health maintenance organizations. The profitability of these companies may be dependent on a relatively limited number of products. Additionally, their products can become obsolete due to industry innovation, changes in technologies or other market developments.

Biotechnology Industry Risk. Biotechnology companies face intense competition and the potential for rapid product obsolescence. Biotechnology companies may be adversely affected by the loss or impairment of intellectual property rights or changes in government regulations. Demand for biotechnology products and services may fluctuate due to unexpected events, including but not limited to global health crises like pandemics which could strain health care systems and alter health care needs. Such demand could positively or negatively impact biotechnology companies.

Business Development Companies ("BDC") Risk. BDCs may carry risks similar to those of a private equity or venture capital fund. BDC company securities are not redeemable at the option of the shareholder and they may trade in the market at a discount to their net asset value. A BDC is a form of investment company that is required to invest at least 70% of its total assets in securities (typically debt) of private companies, thinly traded U.S. public companies, or short-term high-quality debt securities. The BDCs held by a Fund may leverage their portfolios through borrowings or the issuance of preferred stock. While leverage often serves to increase the yield of a BDC, this leverage also subjects a BDC to increased risks, including the likelihood of increased volatility and the possibility that a BDC's common share income will fall if the dividend rate of the preferred shares or the interest rate on any borrowings rises. A significant portion of a BDC's investments are recorded at fair value as determined by its board of directors which may create uncertainty as to the value of the BDC's investments. Non-traded BDCs are illiquid and it may not be possible to redeem shares or to do so without paying a substantial penalty. Publicly-traded BDCs usually trade at a discount to their net asset value because they invest in unlisted securities and have limited access to capital markets. BDCs are subject to high failure rates among the companies in which they invest and federal securities laws impose restraints upon the organization and operations of BDCs that can limit or negatively impact the performance of a BDC. However, each Fund does not believe it would be liable for the actions of any entity in which it invests and that only its investment is at risk. Also, BDCs may engage in certain principal and joint transactions that a mutual fund or closed-end fund may not without an exemptive order from the SEC.

Call Risk. Call risk is the risk that a security may be redeemed prior to its anticipated maturity. Call risk may impact a Fund's profits and/or require it to reinvest at lower yields than were expected.

Call Options Risk. There are risks associated with the sale and purchase of call options. As the seller (writer) of a covered call option, a Fund assumes the risk of a decline in the market price of the underlying security below the purchase price of the underlying security less the premium received, and gives up the opportunity for gain on the underlying security above the exercise option price. A Fund continues to bear the risk that it will lose money if the value of the security falls below the strike price. Option premiums are treated as short-term capital gains and when distributed to shareholders, are usually taxable as ordinary income, which may have a higher tax rate than long-term capital gains for shareholders holding Fund shares in a taxable account. As the buyer of a call option, a Fund assumes the risk that the market price of the underlying security will not increase above the strike price plus the premiums paid, so the Fund bears the risk that it will lose the premium paid for the option.

Capacity Risk. The markets and securities in which a Fund invests may, at times, be limited. Under such conditions, the execution of a Fund's strategy may be affected and the Fund may not achieve its investment objective. In addition, a Fund may not be able to purchase or sell securities at favorable market prices.

Cash or Cash Equivalents Risk. At any time, a Fund may have significant investments in cash or cash equivalents. When a substantial portion of a portfolio is held in cash or cash equivalents, there is the risk that the value of the cash account, including interest, will not keep pace with inflation, thus reducing purchasing power over time.

CDOs and CLOs Risk. CDOs and CLOs are securities backed by an underlying portfolio of debt and loan obligations, respectively. CDOs and CLOs issue classes or "tranches" that vary in risk and yield and may experience substantial losses due to actual defaults, decrease of market value due to collateral defaults and removal of subordinate tranches, market anticipation of defaults and investor aversion to CDO and CLO securities as a class. The risks of investing in CDOs and CLOs depend largely on the tranche invested in and the type of the underlying debts and loans in the tranche of the CDO or CLO, respectively, in which a Fund invests. CDOs and CLOs also carry risks including, but not limited to, interest rate risk and credit risk.

Changing Fixed Income Market Conditions Risk. Future interest rate increases by the Federal Reserve could cause the value of any Fund that invests in fixed income securities to decrease. Federal Reserve policy changes may expose fixed-income and related markets to heightened volatility and may reduce liquidity for certain Fund investments, which could cause the value of a Fund's investments and share price to decline. If a Fund invests in derivatives tied to fixed-income markets, the Fund may be more substantially exposed to these risks than a fund that does not invest in derivatives. To the extent a Fund experiences high redemptions because of these policy changes, the Fund may experience increased portfolio turnover, which will increase the costs the Fund incurs and may lower its performance. Furthermore, if rising interest rates cause a Fund to lose enough value, the Fund could also face increased shareholder redemptions, which could force the Fund to liquidate investments at disadvantageous times or prices, therefore adversely affecting the

Fund. In addition, decreases in fixed income dealer market-making capacity may persist in the future, potentially leading to decreased liquidity and increased volatility in the fixed income markets.

Collateralized Bond Obligation Risk. The pool of securities underlying collateralized bond obligations is typically separated in groupings called tranches representing different degrees of credit quality. The higher quality tranches have greater degrees of protection and pay lower interest rates. The lower tranches, with greater risk, pay higher interest rates.

Commodity Risk. A Fund's exposure to the commodities markets may subject the Fund to greater volatility than investments in traditional securities. The value of commodity-linked derivative instruments, commodity-based exchange traded trusts and commodity-based exchange traded funds and notes may be affected by changes in overall market movements, commodity index volatility, changes in interest rates, or sectors affecting a particular industry or commodity, such as drought, floods, weather, livestock disease, embargoes, tariffs, and international economic, political and regulatory developments.

Common Stock Risk. Common stocks are susceptible to general stock market fluctuations and to volatile increases and decreases in value as market confidence in and perceptions of their issuers change. Investor perceptions are based on various and unpredictable factors, including expectations regarding government, economic, monetary and fiscal policies; inflation and interest rates; economic expansion or contraction and global or regional political, economic and banking crises.

Communication Services Sector Risk. Companies in the communication services sector are subject to the risk that they will underperform the market as a whole due to legislative or regulatory changes, adverse market conditions and/or increased competition.

Concentration Risk. Concentration risk results from maintaining exposure to the performance of the residential and commercial mortgages held in the mortgage-backed securities in which a Fund will invest. The risk of concentrating in these types of investments is that a Fund will be susceptible to the risks associated with mortgage-backed securities as discussed above.

Conflict of Interest - Advisor/Sub-Advisors Risk. The Advisor, Sub-Advisors, portfolio managers and other individuals associated with the Advisor and Sub-Advisors may have compensation and/or other arrangements that may be in conflict to the interests of a Fund.

Conflict of Interest - Portfolio Manager Risk. Actual or apparent conflicts of interest may arise when a portfolio manager has day-to-day management responsibilities with respect to more than one fund or other accounts. More specifically, portfolio managers who manage multiple funds are presented with the following potential conflicts:

- The management of multiple accounts may result in a portfolio manager devoting unequal time and attention to the management of each account. The management of multiple funds and accounts also may give rise to potential conflicts of interest if the funds and accounts have different objectives, benchmarks, time horizons, and fees as the portfolio manager must allocate his time and investment ideas across multiple funds and accounts.
- With respect to securities transactions for the Funds, the Advisor or Sub-Advisors determine which broker to use to execute each order, consistent with the duty to seek best execution of the transaction. The portfolio manager may execute transactions for another fund or account that may adversely impact the value of securities held by the Funds. Securities selected for funds or accounts other than the Funds may outperform the securities selected for the Funds.
- The appearance of a conflict of interest may arise where the Advisor or Sub-Advisor has an incentive, such as a performance-based management fee. The management of personal accounts may give rise to potential conflicts of interest; there is no assurance that the Funds' code of ethics will adequately address such conflicts. One of a portfolio manager's numerous responsibilities is to assist in the sale of Fund shares. Because a portfolio manager's compensation is indirectly linked to the sale of Fund shares, they may have an incentive to devote time to marketing efforts designed to increase sales of Fund shares
- The Advisor and each Sub-Advisor has adopted a code of ethics that, among other things, permits personal trading by employees under conditions where it has been determined that such trades would not adversely impact client accounts. Nevertheless, the management of personal accounts may give rise to potential conflicts of interest, and there is no assurance that these codes of ethics will adequately address such conflicts.

Consumer Discretionary Sector Risk. The success of consumer product manufacturers and retailers is tied closely to the performance of domestic and international economies, interest rates, exchange rates, competition, consumer confidence, changes in demographics and consumer preferences. Companies in the consumer discretionary sector depend heavily on disposable household income and consumer spending, and may be strongly affected by social trends and marketing campaigns. These companies may be subject to severe competition, which may have an adverse impact on their profitability.

Consumer Staples Sector Risk. The consumer staples sector may be affected by the regulation of various product components and production methods, marketing campaigns and other factors affecting consumer demand. Tobacco companies, in particular, may be

adversely affected by new laws, regulations and litigation. The consumer staples sector may also be adversely affected by changes or trends in commodity prices, which may be influenced by unpredictable factors.

Convertible Bond Risk. Convertible bonds are hybrid securities that have characteristics of both bonds and common stocks and are subject to fixed income security risks and conversion value-related equity risk. Convertible bonds are similar to other fixed-income securities because they usually pay a fixed interest rate and are obligated to repay principal on a given date in the future. The market value of fixed-income securities tends to decline as interest rates increase. Convertible bonds are particularly sensitive to changes in interest rates when their conversion to equity feature is small relative to the interest and principal value of the bond. Convertible issuers may not be able to make principal and interest payments on the bond as they become due. Convertible bonds may also be subject to prepayment or redemption risk. If a convertible bond is called for redemption, a Fund will be required to surrender the security for redemption, convert it into the issuing company's common stock or cash at a time that may be unfavorable to the Fund. Convertible securities have characteristics similar to common stocks especially when their conversion value is greater than the interest and principal value of the bond. The price of equity securities may rise or fall because of economic or political changes. Stock prices in general may decline over short or even extended periods of time. Market prices of equity securities in broad market segments may be adversely affected by a prominent issuer having experienced losses or by the lack of earnings or such an issuer's failure to meet the market's expectations with respect to new products or services, or even by factors wholly unrelated to the value or condition of the issuer, such as changes in interest rates. When a convertible bond's value is more closely tied to its conversion to stock feature, it is sensitive to the underlying stock's price.

Convertible Securities Risk. Convertible securities, such as convertible preferred stocks, subject a Fund to the risks associated with both fixed-income securities and equity securities. If a convertible security's investment value is greater than its conversion value, its price will likely increase when interest rates fall and decrease when interest rates rise. If the conversion value exceeds the investment value, the price of the convertible security will tend to fluctuate directly with the price of the underlying equity security.

Counterparty Risk. The risk exists that a counterparty to a financial instrument held by a Fund or by a special purpose or structured vehicle in which the Fund invests may become insolvent or otherwise fail to perform its obligations due to financial difficulties, including making payments to the Fund. The Fund may obtain no or limited recovery in a bankruptcy or other organizational proceedings, and any recovery may be significantly delayed. Transactions that a Fund enters into may involve counterparties in the financial services sector and, as a result, events affecting the financial services sector may cause the Fund's share value to fluctuate.

Credit Default Swap Index Products Risk. Credit default swap index products ("CDSIP") are typically two-party financial contracts that transfer the credit exposure of the constituents of an index between the two parties (for example, between an exchange and the Fund). Under a typical CDSIP, one party (the "seller") receives pre-determined periodic payments from the other party (the "buyer"). The seller agrees to make compensating specific payments to the buyer if a negative credit event occurs, such as the bankruptcy or default by the issuer of the underlying debt instrument. The use of CDSIP involves investment techniques and risks different from those associated with ordinary portfolio security transactions, such as potentially heightened counterparty, concentration and exposure risks.

Credit Default Swap Risk. Credit default swaps ("CDS") are typically two-party financial contracts that transfer credit exposure between the two parties. Under a typical CDS, one party (the "seller") receives pre-determined periodic payments from the other party (the "buyer"). The seller agrees to make compensating specific payments to the buyer if a negative credit event occurs, such as the bankruptcy or default by the issuer of the underlying debt instrument. The use of CDS involves investment techniques and risks different from those associated with ordinary portfolio security transactions, such as potentially heightened counterparty, concentration and exposure risks.

Credit Risk. Credit risk is the risk that an issuer of a security will fail to pay principal and interest in a timely manner, reducing a Fund's total return. In addition, the credit quality of fixed income securities held by the Fund may be lowered if an issuer's financial condition changes. Credit risk may be substantial for the Fund.

Credit Risk (for Floating Rate Loans). Credit risk is the risk that the issuer of a security and other instrument will not be able to make principal and interest payments when due. The value of a Fund's shares, and the Fund's ability to pay dividends, is dependent upon the performance of the assets in its portfolio. Prices of a Fund's investments can fall if the actual or perceived financial health of the borrowers on, or issuers of, such investments deteriorates, whether because of broad economic or issuer-specific reasons. In severe cases, the borrower or issuer could be late in paying interest or principal, or could fail to pay altogether.

In the event a borrower fails to pay scheduled interest or principal payments on an investment held by a Fund, the Fund will experience a reduction in its income and a decline in the market value of such investment. This will likely reduce the amount of dividends paid by a Fund and likely lead to a decline in the net asset value of the Fund's shares.

A Fund may invest in floating rate loans that are senior in the capital structure of the borrower or issuer, and that are secured with specific collateral. Loans that are senior and secured generally involve less risk than unsecured or subordinated debt and equity instruments of the same borrower because the payment of principal and interest on senior loans is an obligation of the borrower that, in most instances, takes precedence over the payment of dividends or the return of capital to the borrower's shareholders, and payments to

bond holders; and because of the collateral supporting the repayment of the debt instrument. However, the value of the collateral may not equal a Fund's investment when the debt instrument is acquired or may decline below the principal amount of the debt instrument subsequent to the Fund's investment. Also, to the extent that collateral consists of stocks of the borrower, or its subsidiaries or affiliates, a Fund bears the risk that the stocks may decline in value, be relatively illiquid, or may lose all or substantially all of their value, causing the Fund's investment to be undercollateralized. Therefore, the liquidation of the collateral underlying a floating rate loan in which a Fund has invested, may not satisfy the borrower's obligation to the Fund in the event of non-payment of scheduled interest or principal, and the collateral may not be able to be readily liquidated.

In the event of the bankruptcy of a borrower or issuer, a Fund could experience delays and limitations on its ability to realize the benefits of the collateral securing the Fund's investment. Among the risks involved in a bankruptcy are assertions that the pledge of collateral to secure a loan constitutes a fraudulent conveyance or preferential transfer that would have the effect of nullifying or subordinating a Fund's rights to the collateral.

The floating rate debt in which a Fund invests may be generally rated lower than investment-grade credit quality, i.e., rated lower than "Baa3" by Moody's Investors Service, Inc. ("Moody's") or "BBB-" by Standard & Poor's Ratings Services ("S&P"), or have been made to borrowers who have issued debt securities that are rated lower than investment-grade in quality or, if unrated, would be rated lower than investment-grade credit quality. Investment decisions for a Fund will be based largely on the credit analysis performed by the Sub-Advisor, and not entirely on rating agency evaluation. This analysis may be difficult to perform. Information about a loan and its borrower generally is not in the public domain. Many borrowers have not issued securities to the public and are not subject to reporting requirements under federal securities laws. Generally, however, borrowers are required to provide financial information to lenders and information may be available from other loan market participants or agents that originate or administer loans.

Currency Risk. Currency risk is the risk that fluctuations in exchange rates will adversely affect the market value of a Fund's investments. Currency risk includes the risk that the currencies in which a Fund has taken a position, or in which the Fund's investments are denominated, will decline in value. Derivative transactions in foreign currencies (such as futures, forwards, options, and swaps) are also subject to currency risk. Some currencies are illiquid, and the Fund may not be able to convert them into U.S. dollars or may only be able to do so at an unfavorable exchange rate. Currency trading involves significant risks, including market risk, interest rate risk, country risk, country risk, counterparty credit risk and short sale risk. Market risk results from the price movement of foreign currency values in response to shifting market supply and demand. Since exchange rate changes can readily move in one direction, a currency position carried overnight or over a number of days may involve greater risk than one carried a few minutes or hours. Interest rate risk arises whenever a country changes its stated interest rate target associated with its currency. Country risk arises because virtually every country has interfered with international transactions in its currency. Interference has taken the form of regulation of the local exchange market, restrictions on foreign investment by residents or limits on inflows of investment funds from abroad. Restrictions on the exchange market or on international transactions are intended to affect the level or movement of the exchange rate. This risk could include the country issuing a new currency, effectively making the "old" currency worthless. A Fund may also take short positions, through derivatives, if the Advisor or Sub-Advisor believes the value of a currency is likely to depreciate in value. A "short" position is, in effect, similar to a sale in which a Fund sells a currency it does not own but, has borrowed in anticipation that the market price of the currency will decline. The Fund must replace a short currency position by purchasing it at the market price at the time of replacement, which may be more or less than the price at which the Fund took a short position in the currency.

Derivatives Risk. A Fund may use derivatives (including options, futures, swap contracts and other transactions) to hedge against market declines. A Fund's use of derivative instruments involves risks different from, or possibly greater than, the risks associated with investing directly in securities and other traditional investments. These risks include (i) the risk that the counterparty to a derivative transaction may not fulfill its contractual obligations; (ii) risk of mispricing or improper valuation; and (iii) the risk that changes in the value of the derivative may not correlate perfectly with the underlying asset, rate or index. Derivative prices are highly volatile and may fluctuate substantially during a short period of time. Such prices are influenced by numerous factors that affect the markets, including, but not limited to: changing supply and demand relationships; government programs and policies; national and international political and economic events, changes in interest rates, inflation and deflation and changes in supply and demand relationships. Trading derivative instruments involves risks different from, or possibly greater than, the risks associated with investing directly in securities including:

- Leverage and Volatility Risk: Derivative contracts ordinarily have leverage inherent in their terms. The low margin deposits normally required in trading derivatives, including futures contracts, permit a high degree of leverage. Accordingly, a relatively small price movement may result in an immediate and substantial loss to a Fund. The use of leverage may also cause a Fund to liquidate portfolio positions when it would not be advantageous to do so in order to satisfy its obligations. The use of leveraged derivatives can magnify a Fund's potential for gain or loss and, therefore, amplify the effects of market volatility on the Fund's share price.
- Liquidity Risk: It is possible that particular derivative investments might be difficult to purchase or sell, possibly preventing a Fund from executing positions at an advantageous time or price, or possibly requiring them to dispose of other investments at unfavorable times or prices in order to satisfy their obligations. Most U.S. commodity futures exchanges impose daily limits regulating the maximum amount above or below the previous day's settlement price which a futures contract price may

fluctuate during a single day. During a single trading day no trades may be executed at prices beyond the daily limit. Once the price of a particular futures contract has increased or decreased to the limit point, it may be difficult, costly or impossible to liquidate a position. It is also possible that an exchange or the Commodity Futures Trading Commission ("CFTC"), which regulates commodity futures exchanges, may suspend trading in a particular contract, order immediate settlement of a contract or order that trading to the liquidation of open positions only.

o *Risk of Options:* Because option premiums paid or received by a Fund are small in relation to the market value of the investments underlying the options, buying and selling put and call options can be more speculative than investing directly in securities.

Development Stage Company Risk. The Fund may invest a substantial portion of the portfolio in development stage companies that are not generating meaningful revenue.

Distribution Policy Risk. A Fund may, at the discretion of management, target a specific level of monthly distributions from time to time. Shareholders should not assume that the source of a distribution from the Fund is net profit. Shareholders receiving periodic payments from a Fund may be under the impression that they are receiving net profits. However, all or a portion of a distribution may consist of a return of capital (i.e., from your original investment). Distributions in excess of the Fund's earnings and profits will be treated as a return of capital. Shareholders should not assume that the source of a distribution from a Fund is net profit. Shareholders should note that return of capital will reduce the tax basis of their shares and potentially increase the taxable gain, if any, upon disposition of their shares. A Fund will provide disclosures, with each monthly distribution, that estimate the percentages of the current and year-to-date distributions that represent (1) net investment income, (2) capital gains and (3) return of capital. At the end of the year, a Fund may be required under applicable law to re-characterize distributions made previously during that year among (1) ordinary income, (2) capital gains and (3) return of capital for tax purposes.

Dividend Yield Risk. While a Fund may hold securities of companies that have historically paid a dividend, those companies may reduce or discontinue their dividends, thus reducing the yield of a Fund. Lower priced securities in a Fund may be more susceptible to these risks. Past dividend payments are not a guarantee of future dividend payments. Also, the market return of high dividend yield securities, in certain market conditions, may be worse than the market return of other investment strategies or the overall stock market.

Duration Risk. Longer-term securities may be more sensitive to interest rate changes. A heightened risk is posed by rising interest rates to a fund whose portfolios include longer-term fixed income securities. Effective duration estimates price changes for relatively small changes in rates. If rates rise significantly, effective duration may tend to understate the drop in a security's price. If rates drop significantly, effective duration may tend to overstate the rise in a security's price.

Emerging Markets Risk. A Fund may invest in countries with newly organized or less developed securities markets. There are typically greater risks involved in investing in emerging markets securities. Generally, economic structures in these countries are less diverse and mature than those in developed countries and their political systems tend to be less stable. There may also be less reliable or publicly available information about emerging markets due to non-uniform regulatory, auditing or financial recordkeeping standards (including material limits on PCAOB inspection, investigation, and enforcement), which could cause errors in the implementation of a Fund's investment strategy. Emerging market economies may be based on only a few industries, therefore security issuers, including governments, may be more susceptible to economic weakness and more likely to default. Emerging market countries also may have relatively unstable governments, weaker economies, and less-developed legal systems with fewer security holder rights. A Fund's performance may depend on issues other than those that affect U.S. companies and may be adversely affected by different rights and remedies associated with emerging market investments, or the lack thereof, compared to those associated with U.S. companies. Investments in emerging markets countries may be affected by government policies that restrict foreign investment in certain issuers or industries. The potentially smaller size of their securities markets and lower trading volumes can make investments relatively illiquid and potentially more volatile than investments in developed countries, and such securities may be subject to abrupt and severe price declines. Due to this relative lack of liquidity, a Fund may have to accept a lower price or may not be able to sell a portfolio security at all. An inability to sell a portfolio position can adversely affect the Fund's value or prevent the Fund from being able to meet cash obligations or take advantage of other investment opportunities.

Energy Sector Risk. Risks of energy related securities include the risks that a decrease in the production of natural gas, natural gas liquids, crude oil, coal or other energy commodities or a decrease in the volume of such commodities available for transportation, mining, processing, storage or distribution may adversely impact the financial performance of energy related securities. To maintain or grow their revenues, these companies need to maintain or expand their reserves through exploration of new sources of supply, through the development of existing sources, through acquisitions, or through long-term contracts to acquire reserves. The financial performance of energy related securities may be adversely affected if a master limited partnership ("MLP"), or the companies to whom it provides the service, are unable to cost-effectively acquire additional reserves sufficient to replace the natural decline. Various governmental authorities have the power to enforce compliance with regulations and the permits issued under them, and violators are subject to administrative, civil and criminal penalties, including civil fines, injunctions or both. Stricter laws, regulations or enforcement policies could be enacted in the future which would likely increase compliance costs and may adversely affect the financial performance of energy related securities. Volatility of commodity prices, which may lead to a reduction in production or supply, may also negatively impact the performance of energy related securities are also subject to risks that are specific to the industry they serve. Energy related entities that provide crude oil, refined product, natural gas liquids and natural gas services are subject to supply and demand fluctuations in the markets they

serve which will be impacted by a wide range of factors, including fluctuating commodity prices, weather, increased conservation or use of alternative fuel sources, increased governmental or environmental regulation, depletion, rising interest rates, declines in domestic or foreign production, accidents or catastrophic events, and economic conditions, among others.

Equity Security Risk. Common and preferred stocks are susceptible to general stock market fluctuations and to volatile increases and decreases in value as market confidence in and perceptions of their issuers change. Warrants and rights may expire worthless if the price of a common stock is below the conversion price of the warrant or right. Convertible bonds may decline in value if the price of a common stock falls below the conversion price. Investor perceptions are based on various and unpredictable factors, including expectations regarding government, economic, monetary and fiscal policies; inflation and interest rates; economic expansion or contraction and global or regional political, economic and banking crises.

ETF Risk. The Underlying Funds in which a Fund invests are subject to investment advisory and other expenses, which will be indirectly paid by the Fund. As a result, the cost of investing in a Fund will be higher than the cost of investing directly in the Underlying Funds and may be higher than other mutual funds that invest directly in stocks and bonds. Each of the Underlying Funds is subject to its own specific risks, but the Advisor/Sub-Advisor expects the principal investments risks of such Underlying Funds will be similar to the risks of investing in a Fund. Like an open-end investment company (mutual fund), the value of an ETF can fluctuate based on the prices of the securities owned by the ETF, and ETFs are also subject to the following additional risks: (i) the ETF's market price may be less than its net asset value; (ii) an active market for the ETF may not develop; and (iii) market trading in the ETF may be halted under certain circumstances. Additional risks of investing in ETFs and mutual funds are described below:

- O Closed-End Fund Risk: Closed-end funds are subject to investment advisory and other expenses, which will be indirectly paid by the Fund. As a result, your cost of investing will be higher than the cost of investing directly in a closed-end fund and may be higher than other mutual funds that invest directly in stocks and bonds. Closed-end funds are also subject to management risk because the adviser to the underlying closed-end fund may be unsuccessful in meeting the fund's investment objective. These funds may also trade at a discount or premium to their net asset value and may trade at a larger discount or smaller premium subsequent to purchase by the Fund. Since closed-end funds trade on exchanges, the Fund will also incur brokerage expenses and commissions when it buys or sells closed-end fund shares.
- o *ETF Tracking Risk:* Investment in the Fund should be made with the understanding that the passive ETFs in which the Fund invests will not be able to replicate exactly the performance of the indices they track because the total return generated by the securities will be reduced by transaction costs incurred in adjusting the actual balance of the securities. In addition, the passive ETFs in which the Fund invests will incur expenses not incurred by their applicable indices. Certain securities comprising the indices tracked by the passive ETFs may, from time to time, temporarily be unavailable, which may further impede the passive ETFs' ability to track their applicable indices.
- o *Inverse Correlation Risk:* Underlying Funds that are inverse funds should lose value as the index or security tracked by such fund's benchmark increases in value; a result that is the opposite from traditional mutual funds. Successful use of inverse funds requires that the Advisor and/or Sub-Advisor correctly predict short term market movements. If the Fund invests in an inverse fund and markets rise, the Fund could lose money. Inverse funds may also employ leverage such that their returns are more than one times that of their benchmark.
- o *Management Risk:* When a Fund invests in Underlying Funds there is a risk that the investment advisers of those Underlying Funds may make investment decisions that are detrimental to the performance of the Fund.
- Mutual Fund Risk: Mutual funds are subject to investment advisory and other expenses, which will be indirectly paid by the Fund. As a result, your cost of investing will be higher than the cost of investing directly in a mutual fund and may be higher than other mutual funds that invest directly in stocks and bonds. Mutual funds are also subject management risk because the adviser to the underlying mutual fund may be unsuccessful in meeting the fund's investment objective and may temporarily pursue strategies which are inconsistent with the Fund's investment objective.
- Net Asset Value and Market Price Risk: The market value of ETF shares may differ from their net asset value. This difference in price may be due to the fact that the supply and demand in the market for fund shares at any point in time is not always identical to the supply and demand in the market for the underlying basket of securities. Accordingly, there may be times when shares trade at a premium or discount to net asset value.
- Strategies Risk: Each Underlying Fund is subject to specific risks, depending on the nature of the fund. These risks could include liquidity risk, sector risk, and foreign currency risk, as well as risks associated with fixed income securities and commodities.

Exchange Traded Note ("ETN") Risk. Similar to ETFs, owning an ETN generally reflects the risks of owning the assets that comprise the underlying market benchmark or strategy that the ETN is designed to reflect. ETNs also are subject to issuer and fixed-income risk.

Extension Risk. Refers to the risk that if interest rates rise, repayments of principal on certain debt securities, including, but not limited to, floating rate loans and mortgage-related securities, may occur at a slower rate than expected and the expected maturity of those

securities could lengthen as a result. Securities that are subject to extension risk generally have a greater potential for loss when prevailing interest rates rise, which could cause their values to fall sharply.

Financials Sector Risk. Performance of companies in the financials sector may be adversely impacted by many factors, including, among others, government regulations, economic conditions, credit rating downgrades, changes in interest rates, and decreased liquidity in credit markets. The impact of more stringent capital requirements, recent or future regulation of any individual financial company, or recent or future regulation of the financials sector as a whole cannot be predicted.

Fixed Income Risk. When a Fund invests in fixed income securities ("U.S. Treasuries"), the value of your investment in the Fund will fluctuate with changes in interest rates. Typically, a rise in interest rates causes a decline in the value of fixed income securities owned by a Fund. In general, the market price of fixed income securities with longer maturities will increase or decrease more in response to changes in interest rates than shorter-term securities. Other risk factors include credit risk (the debtor may pay its obligation early, reducing the amount of interest payments). Other risk factors include credit risk (the debtor may default). Lowered credit ratings may cause a drop in a fixed income security's price and are associated with greater risk of default on interest and principal payments. Certain fixed income securities may be paid off early when the issuer can repay the principal prior to a security's maturity. If interest rates are falling, the Fund may have to reinvest the unanticipated proceeds at lower interest rates, resulting in a decline in the Fund's income. If interest rates rise, repayments of principal on certain fixed income securities may occur at a slower rate than expected and the expected maturity of those securities could lengthen as a result, which reduces the Fund's ability to reinvest at higher rates. These risks could affect the value of a particular investment by a Fund, possibly causing the Fund's share price and total return to be reduced and fluctuate more than other types of investments.

Prior to the cessation of LIBOR, the Funds may have had exposure to LIBOR-linked investments. While some instruments contemplate a scenario where LIBOR is no longer available by providing for an alternative rate setting methodology, not all instruments have such provisions and there is significant uncertainty regarding the effectiveness of any such alternative methodologies and potential for short-term and long-term market instability. The Funds cannot reasonably estimate the impact of the transition away from LIBOR at this time. There could be an adverse impact on the value of preferred and debt securities with floating or fixed-to-floating rate coupons.

Foreign Currency Risk. Currency trading risks include market risk, credit risk and country risk. Market risk results from adverse changes in exchange rates in the currencies in which a Fund is long or short. Credit risk results because a currency-trade counterparty may default. Country risk arises because a government may interfere with transactions in its currency.

Foreign Exchanges Risk. A portion of the derivatives trades made by a Fund may be take place on foreign markets. Neither existing CFTC regulations nor regulations of any other U.S. governmental agency apply to transactions on foreign markets. Some of these foreign markets, in contrast to U.S. exchanges, are so-called principals' markets in which performance is the responsibility only of the individual counterparty with whom the trader has entered into a commodity interest transaction and not of the exchange or clearing corporation. In these kinds of markets, there is risk of bankruptcy or other failure or refusal to perform by the counterparty.

Foreign Investment Risk. To the extent a Fund invest in foreign securities, the Fund could be subject to greater risks because the Fund's performance may depend on issues other than the performance of a particular company or U.S. market sector. Changes in foreign economies and political climates are more likely to affect the Fund than a mutual fund that invests exclusively in U.S. companies. The value of foreign securities is also affected by the value of the local currency relative to the U.S. dollar. There may also be less government supervision of foreign markets, resulting in non-uniform accounting practices and less publicly available information. The values of foreign investments may be affected by changes in exchange control regulations, application of foreign tax laws (including withholding tax), changes in governmental administration or economic or monetary policy (in this country or abroad) or changed circumstances in dealings between nations. In addition, foreign brokerage commissions, custody fees and other costs of investing in foreign securities are generally higher than in the United States. Investments in foreign issues could be affected by other factors not present in the United States, including expropriation, armed conflict, confiscatory taxation, and potential difficulties in enforcing contractual obligations. As a result, the Fund may be exposed to greater risk and will be more dependent on the Sub-Advisor's ability to assess such risk than if the Fund invested solely in more developed countries.

The departure of the United Kingdom and the potential departure of additional countries from the European Union may have significant political and financial consequences on global markets. Uncertainty relating to the withdrawal procedures and timeline may have adverse effects on valuations and the renegotiation of current trade agreements, as well as an increase in financial regulation in such markets.

Forwards and Futures Contract Risk. Foreign currency forward contracts are a type of derivative contract whereby a Fund may agree to buy or sell a country's or region's currency at a specific price on a specific date, usually 30, 60, or 90 days in the future. These contracts are subject to the risk of political and economic factors applicable to the countries issuing the underlying currencies and may fall in value due to foreign market downswings or foreign currency value fluctuations. Forward foreign currency contracts are individually negotiated and privately traded so they are dependent upon the creditworthiness of the counterparty and subject to counterparty risk. A Fund's investment or hedging strategies may not achieve their objective. Derivative prices are highly volatile and may fluctuate substantially during a short period of time. Such prices are influenced by numerous factors that affect the markets,

including, but not limited to: changing supply and demand relationships; government programs and policies; national and international political and economic events, changes in interest rates, inflation and deflation and changes in supply and demand relationships. Derivative contracts ordinarily have leverage inherent in their terms and low margin deposits normally required in trading derivatives permit a high degree of leverage. Accordingly, a relatively small price movement may result in an immediate and substantial loss to a Fund. The use of leverage may also cause a Fund to liquidate portfolio positions when it would not be advantageous to do so in order to satisfy its obligations or to meet collateral segregation requirements. The use of leveraged derivatives can magnify a Fund's potential for gain or loss and, therefore, amplify the effects of market volatility on the Fund's share price.

Futures Contract Risk. A Fund's use of futures involves risks different from, or possibly greater than, the risks associated with investing directly in securities and other traditional investments. These risks include (i) leverage risk (ii) risk of mispricing or improper valuation; and (iii) the risk that changes in the value of the futures contract may not correlate perfectly with the underlying index. Investments in futures involve leverage, which means a small percentage of assets invested in futures can have a disproportionately large impact on a Fund. This risk could cause a Fund to lose more than the principal amount invested. Futures contracts may become mispriced or improperly valued when compared to the Advisor's expectation and may not produce the desired investment results. Additionally, changes in the value of futures contracts may not track or correlate perfectly with the underlying index because of temporary, or even long-term, supply and demand imbalances and because futures do not pay dividends unlike the stocks upon which they are based. Foreign futures markets may be subject to fewer regulations, fewer investor protections, and may have less liquidity than domestic futures markets.

Geographic Concentration Risk. A Fund may be particularly susceptible to economic, political, regulatory or other events or conditions affecting countries within the specific geographic regions in which the Fund invests. Currency devaluations could occur in countries that have not yet experienced currency devaluation to date, or could continue to occur in countries that have already experienced such devaluations. As a result, a Fund's net asset value may be more volatile than a more geographically diversified fund.

Growth Stock Risk. "Growth" stocks can react differently to issuer, political, market, and economic developments than the market as a whole and other types of stocks. "Growth" stocks also tend to be more expensive relative to their earnings or assets compared to other types of stocks. As a result, "growth" stocks tend to be sensitive to changes in their earnings and more volatile in price than the stock market as a whole. In addition, companies that the Advisor or Sub-Advisor believes have significant growth potential are often companies with new, limited or cyclical product lines, markets or financial resources and the management of such companies may be dependent upon one or a few key people. The stocks of such companies can therefore be subject to more abrupt or erratic market movements than stocks of larger, more established companies or the stock market in general.

Healthcare Equipment and Supplies Industry Risk. Companies in the healthcare equipment and supplies industry are likely to react similarly to legislative or regulatory changes, adverse market conditions and/or increased competition affecting their market segment. Due to the rapid pace of technological development, there is the risk that the products and services developed by these companies may become rapidly obsolete or have relatively short product cycles. There is also the risk that the products and services offered by these companies will not meet expectations or even reach the marketplace.

Healthcare Facilities and Services Industry Risk. Companies in the healthcare facilities and services industry are likely to react to legislative or regulatory changes, adverse market conditions and/or increased competition affecting their market segment. Due to the rapid pace of technological development, there is the risk that the products and services developed by these companies may become rapidly obsolete or have relatively short product cycles. There is also the risk that the products and services offered by these companies will not meet expectations or even reach the marketplace.

Healthcare Sector Risk. Companies in the healthcare sector, including drug related companies, may be heavily dependent on clinical trials with uncertain outcomes and decisions made by the governments and regulatory authorities. Further, these companies are dependent on patent protection, and the expiration of patents may adversely affect the profitability of the companies. Additionally, the profitability of some healthcare and life sciences companies may be dependent on a relatively limited number of products, and their products can become obsolete due to sector innovation, changes in technologies or other market developments.

Healthcare Technology Industry Risk. Healthcare technology companies face the risk of small or limited markets, changes in business cycles, world economic growth, technological progress, rapid obsolescence, and government regulation. Healthcare technology companies may have limited product lines, markets, financial resources or personnel. Securities of healthcare technology companies, especially smaller, start-up companies, tend to be more volatile than securities of companies that do not rely heavily on technology. Rapid change to technologies that affect a company's products could have a material adverse effect on such company's operating results. Healthcare technology companies also rely heavily on a combination of patents, copyrights, trademarks and trade secret laws to establish and protect their proprietary rights in their products and technologies. There can be no assurance that the steps taken by these companies to protect their proprietary rights will be adequate to prevent the misappropriation of their technology or that competitors will not independently develop technologies that are substantially equivalent or superior to such companies' technology. Healthcare technology

companies typically engage in significant amounts of spending on research and development, and there is no guarantee that the products or services produced by these companies will be successful.

Hedging Risk. Hedging is a strategy in which a Fund uses a security or derivative to reduce the risks associated with other Fund holdings. There can be no assurance that a Fund's hedging strategy will reduce risk or that hedging transactions will be either available or cost effective. A Fund is not required to use hedging strategies and may choose not to do so.

Household Durables Industry Risk. The household durables industry includes companies involved in the design, production, or distribution of household durables, leisure equipment and goods, textiles, luxury goods or apparel, each of which may be affected by changes in domestic and international economies, consumer confidence, disposable household income and spending, and consumer tastes and preferences. Companies in the household durables industry face intense competition, which may have an adverse effect on their profitability. The success of companies in the household durables industry may be strongly affected by social trends and marketing campaigns. Companies in the household durables industry may be dependent on outside financing, which may be difficult to obtain. Many of these companies are dependent on third party suppliers and distribution systems. Household durables companies may be unable to protect their intellectual property rights or may be liable for infringing the intellectual property rights of others. In addition, goods in the household durables industry may face the risk of rapid obsolescence

Index Risk. If the derivative is linked to the performance of an index, it will be subject to the risks associated with changes in that index.

Industrials Sector Risk. The value of securities issued by companies in the industrials sector may be adversely affected by supply and demand related to their specific products or services and industrials sector products in general. The products of manufacturing companies may face obsolescence due to rapid technological developments and frequent new product introduction. Government regulations, world events, economic conditions and exchange rates may adversely affect the performance of companies in the industrials sector may be adversely affected by liability for environmental damage and product liability claims. Companies in the industrials sector, particularly aerospace and defense companies, may also be adversely affected by government spending policies because companies involved in this sector rely to a significant extent on government demand for their products and services.

Industry Concentration Risk. A Fund that concentrates its investments in an industry or group of industries is more vulnerable to adverse market, economic, regulatory, political or other developments affecting such industry or group of industries than a fund that invests its assets more broadly.

Inflation-Indexed Bond Risk. Inflation-indexed bonds are fixed income securities whose principal values are periodically adjusted according to a measure of inflation. If the index measuring inflation falls, the principal value of inflation-indexed bonds will be adjusted downward, and consequently the interest payable on these securities (calculated with respect to a smaller principal amount) will be reduced. Repayment of the original bond principal upon maturity (as adjusted for inflation) is guaranteed in the case of U.S. Treasury inflation indexed bonds. For bonds that do not provide a similar guarantee, the adjusted principal value of the bond repaid at maturity may be less than the original principal. With regard to municipal inflation-indexed bonds and certain corporate inflation-indexed bonds, the inflation adjustment is reflected in the semi-annual coupon payment. As a result, the principal value of municipal inflation-indexed bonds and such corporate inflation indexed bonds does not adjust according to the rate of inflation. The value of inflation-indexed bonds is expected to change in response to changes in real interest rates. Real interest rates are tied to the relationship between nominal interest rates and the rate of inflation. If nominal interest rates increase at a faster rate than inflation, real interest rates may rise, leading to a decrease in value of inflation-indexed bonds. Inflation-indexed bonds may cause a potential cash flow mismatch to investors, because an increase in the principal amount of an inflation-indexed bond will be treated as interest income currently subject to tax at ordinary income rates even though investors will not receive repayment of principal until maturity. If a Fund invests in such bonds, it will be required to distribute such interest income in order to qualify for treatment as a regulated investment company and eliminate the Fund-level tax, without a corresponding receipt of cash, and therefore may be required to dispose of portfolio securities at a time when i

Inflation Protected Securities Risk. Inflation-protected debt securities tend to react to changes in real interest rates. Real interest rates represent nominal (stated) interest rates reduced by the expected impact of inflation. In general, the price of an inflation-protected debt security can fall when real interest rates rise, and can rise when real interest rates fall. Interest payments on inflation-protected debt securities can be unpredictable and will vary as the principal and/or interest is adjusted for inflation.

Information Technology Sector Risk. Information technology companies face intense competition and potentially rapid product obsolescence.

Infrastructure Sector Risk. Companies in the infrastructure sector are subject to risks that can negatively impact their revenues and viability including, but not limited to, commodity price volatility risk, supply and demand risk, reserve and depletion risk, operations risk, regulatory risk, environmental risk, terrorism risk and the risk of natural disasters.

Interest Rate Risk. Interest rate risk is the risk that bond prices overall, including the prices of securities held by a Fund, will decline over short or even long periods of time due to rising interest rates. Bonds with longer maturities tend to be more sensitive to interest rates than bonds with shorter maturities. For example, if interest rates go up by 1.0%, the price of a 4% coupon bond will decrease by

approximately 1.0% for a bond with 1 year to maturity and approximately 4.4% for a bond with 5 years to maturity. Rising interest rates pose a heightened risk to the Fund's longer-term fixed income securities.

Interest Rate Risk (for Floating Rate Loans). Changes in short-term market interest rates will directly affect the yield on the shares of a Fund whose investments are normally invested in floating rate debt. If short-term market interest rates fall, the yield on a Fund's shares will also fall. Conversely, when short-term market interest rates rise, because of the lag between changes in such short-term rates and the resetting of the floating rates on the floating rate debt in a Fund's portfolio, the impact of rising rates will be delayed to the extent of such lag. In addition, to the extent that the interest rate spreads on floating rate debt in a Fund's portfolio experience a general decline, the yield on a Fund's shares will fall and the value of the Fund's assets may decrease, which will cause the Fund's net asset value to decrease. With respect to a Fund's investments in fixed rate instruments, a rise in interest rates generally causes values to fall. The values of fixed rate securities with longer maturities or duration are more sensitive to changes in interest rates.

Inverse ETF Risk. Investing in inverse ETFs may result in increased volatility due to the Funds' possible use of short sales of securities and derivatives such as options and futures. The use of leverage by an ETF increases risk to a Fund. The more the Fund invests in leveraged instruments, the more the leverage will magnify any gains or losses on those investments. During periods of increased volatility, inverse ETFs may not perform in the manner they are designed.

Investment Style Risk. The particular type of investments in which a Fund focuses (such as large-capitalization stocks or growth stocks) may underperform other asset classes or the overall market. Individual market segments such as the large-cap, mid-cap and small-cap U.S. equity market segments tend to go through cycles of performing better or worse than other types of securities. These periods may last as long as several years. Additionally, a particular market segment could fall out of favor with investors, causing the Fund that focuses on that market segment to underperform those that favor other kinds of securities.

IPO Risk. A Fund may invest in IPOs at the time of the initial offering and in post-IPO trading. The stocks of such companies are unseasoned equities lacking a trading history, a track record of reporting to investors and widely available research coverage. IPOs are thus often subject to extreme price volatility and speculative trading. These stocks may have above-average price appreciation in connection with the initial public offering prior to inclusion in a Fund. The price of stocks included in a Fund may not continue to appreciate. In addition, IPOs share similar liquidity risks as private equity and venture capital. Such liquidity risks exist when particular investments of a Fund would be difficult to purchase or sell, possibly preventing the Fund from selling such illiquid securities at an advantageous time or price, or possibly requiring the Fund to dispose of other investments at unfavorable times or prices in order to satisfy its obligations. The free float shares held by the public in an IPO are typically a small percentage of the market capitalization. The ownership of many IPOs often includes large holdings by venture capital and private equity investors who seek to sell their shares in the public market in the months following an IPO when shares restricted by lock-up are released, causing greater volatility and possible downward pressure during the time that locked-up shares are released.

Issuer Specific Risk. The value of a specific security can be more volatile than the market as a whole and can perform differently from the value of the market as a whole. The value of securities of smaller issuers can be more volatile than those of larger issuers. The value of certain types of securities can be more volatile due to increased sensitivity to adverse issuer, political, regulatory, market, or economic developments. The value of each underlying pool will be dependent on the success of the strategies used by its manager or managers. Certain managers may be dependent upon a single individual or small group of individuals, the loss of which could adversely affect their success.

Junk Bond Risk. Lower-quality bonds, known as "high yield" or "junk" bonds, present a significant risk for loss of principal and interest. These bonds offer the potential for higher return, but also involve greater risk than bonds of higher quality, including an increased possibility that the bond's issuer, obligor or guarantor may not be able to make its payments of interest and principal (credit quality risk). If that happens, the value of the bond may decrease, and the Fund's share price may decrease and its income distribution may be reduced. An economic downturn or period of rising interest rates (interest rate risk) could adversely affect the market for these bonds and reduce the Fund's ability to sell its bonds (liquidity risk). Such securities may also include "Rule 144A" securities, which are subject to resale restrictions. The lack of a liquid market for these bonds could decrease a Fund's share price.

Large Capitalization Stock Risk. Large-capitalization companies may be less able than smaller capitalization companies to adapt to changing market conditions. Large-capitalization companies may be more mature and subject to more limited growth potential compared with smaller capitalization companies. During different market cycles, the performance of large capitalization companies has trailed the overall performance of the broader securities markets.

Legislative Risk. Legislative changes can adversely affect the value of a Fund's portfolio. Legal, tax and other regulatory changes can be expected to occur over time that may adversely affect the Fund. The regulatory environment with respect to investment funds and their managers is evolving, and changes in regulations that affect investment funds and asset managers may result in an adverse effect on the value of the investments made by a Fund and on the ability of the Fund to pursue its investment objectives. In addition, the securities and futures markets are subject to comprehensive statutes and regulations and the authority of the SEC and CFTC with regard to such matters was greatly augmented by the Dodd-Frank Act. Securities and commodities regulators in the United States and elsewhere

and self-regulatory organizations are authorized to take extraordinary actions in times of market crisis and this could have an adverse effect on a Fund. The U.S. Congress and the governing bodies of non-U.S. jurisdiction may periodically consider certain legislation impacting greater regulation of the private investment fund industry, such as certain changes under the Dodd-Frank Act that the SEC is in the process of implementing with regard to the registration of, or reporting by, investment advisers. It is impossible to predict what, if any, changes in the regulations applicable to a Fund, the Advisor or Sub-Advisors, the markets in which they trade and invest, or the counterparties with which they do business may be instituted in the future. Any such regulation could have a material adverse effect on a Fund's performance. In addition, there is a risk that there could be changes in legislation at the federal or state level which could affect the ability of states and municipal issuers to declare bankruptcy. Currently, there are statutory prohibitions in numerous jurisdictions against such occurrence and even in the absence of express prohibition there are significant legal and practical restrictions on such an option. However, there is increasing discussion of changing the law in this area. Any such change in law, or even the specter of the possibility of such change in law, could have an adverse effect on the municipal bond market as a whole and a Fund in particular.

Leverage Risk. A Fund may use actual and economic leverage. Using derivatives like futures to increase a Fund's combined long and short exposure creates leverage, which can magnify a Fund's potential for gain or loss and, therefore, amplify the effects of market volatility on a Fund's share price. The purchase of closed end funds could also add leverage as many of these funds have embedded leverage. Inverse floaters also can be used to add leverage, as would borrowings. A Fund's use of a line of credit is direct leverage. The embedded borrowing of municipal closed-end funds is indirect, or embedded, leverage. Inverse floaters and the futures and swaps used in the overlay strategy is economic leverage. The use of leverage exposes a Fund to additional levels of risk including (i) greater losses from positions than would otherwise have been the case had the Fund not borrowed to take the positions, (ii) margin calls or changes in margin requirements on the municipal bonds or the futures contracts or credit default swaps used by the overlay may force premature liquidations of positions and (iii) losses on positions where the positions fail to earn a return that equals or exceeds the Fund's cost of leverage related to such positions. In case of a sudden, precipitous drop in value of a Fund's assets, the Fund might not be able to liquidate assets quickly enough to repay its borrowings, further magnifying the losses incurred by the Fund.

The use of leverage by a Fund, such as borrowing money to purchase securities or the use of derivatives, will cause the Fund to incur additional expenses and magnify the Fund's gains or losses.

Leveraged ETF Risk. Investing in leveraged ETFs will amplify a Fund's gains and losses. Most leveraged ETFs "reset" daily. Due to the effect of compounding, their performance over longer periods of time can differ significantly from the performance of their underlying index or benchmark during the same period of time.

LIBOR Transition Risk. LIBOR settings are no longer published. While some instruments may address a scenario where LIBOR is no longer available by providing for an alternative rate setting methodology, and an increasing number of existing U.S. dollar debt instruments provide for a benchmark reference rate other than LIBOR, not all instruments will have such provisions and there is significant uncertainty regarding the effectiveness of alternative methodologies and the potential for short-term and long-term market instability. These matters may result in a sudden or prolonged increase or decrease in reported benchmark rates, benchmark rates being more volatile than they have been in the past, and/or fewer debt instruments utilizing given benchmark rates as a component of interest payments. Additionally, in connection with the adoption of another benchmark as a replacement for LIBOR in a debt instrument's documentation, the interest rate (or method for calculating the interest rate) applicable to that debt instrument may be modified to account for differences between LIBOR and the applicable replacement benchmark used to calculate the rate of interest payable in respect of that instrument, which modification may be based on industry-accepted spread adjustments or recommendations from various governmental and non-governmental bodies. The Funds cannot reasonably estimate the impact of the transition away from LIBOR at this time. There could be an adverse impact on the value of debt instruments with floating or fixed-to-floating rate coupons and, in turn, a material adverse impact on the value of the Funds. The transition away from LIBOR may affect the cost of capital, may require amending or restructuring debt instruments and related hedging arrangements for a Fund and its portfolio companies, and may impact the liquidity and/or value of floating rate instruments based on LIBOR that are held or may be held by a Fund in the future, which may result in additional costs or adversely affect the Fund's liquidity, results of operations, and financial condition. Any such effects of the transition away from LIBOR, as well as other unforeseen effects, could result in losses for the Funds.

Life Sciences Sector Risk. Companies in the life sciences sector, including drug related companies, may be heavily dependent on clinical trials with uncertain outcomes and decisions made by the governments and regulatory authorities. Further, these companies are dependent on patent protection, and the expiration of patents may adversely affect the profitability of the companies. Additionally, the profitability of some healthcare and life sciences companies may be dependent on a relatively limited number of products, and their products can become obsolete due to sector innovation, changes in technologies or other market developments.

Life Sciences Tools and Services Industry Risk. Life sciences companies, including drug related companies, may be heavily dependent on clinical trials with uncertain outcomes and decisions made by the governments and regulatory authorities. Further, these companies are dependent on patent protection, and the expiration of patents may adversely affect the profitability of the companies. Additionally, the profitability of some healthcare and life sciences companies may be dependent on a relatively limited number of products, and their products can become obsolete due to innovation, changes in technologies or other market developments.

Limited History of Operations Risk. A Fund may have a limited history of operations for investors to evaluate. Due to such Fund's small asset size, certain of the Fund's expenses and its portfolio transaction costs may be higher than those of a fund with a larger asset size. There can be no assurance that the Fund will grow to an economically viable size, in which case the Fund may cease operations. In such an event, investors may be required to liquidate or transfer their investments at a loss.

Liquidity Risk. Liquidity risk exists when particular investments are difficult to sell. Although most of a Fund's securities must be liquid at the time of investment, a Fund may purchase illiquid investments and securities may become illiquid after purchase by the Fund, particularly during periods of market turmoil. When a Fund holds illiquid investments, the Fund's investments may be harder to value, especially in changing markets, and if the Fund is forced to sell these investments to meet redemptions or for other cash needs, the Fund may suffer a loss. In addition, when there is illiquidity in the market for certain securities, the Fund, due to limitations on investments in illiquid investments, may be unable to achieve its desired level of exposure to a certain sector.

Litigation Risk. A Fund may be named in a lawsuit despite no wrongdoing by the Fund, its Advisor or Sub-Advisor or any other service provider to the Fund. The defense of a lawsuit may detrimentally impact the Fund and its shareholders, including incurring legal defense cost, regulatory costs and increased insurance premiums.

Loan Risk. Investments in bank loans may subject a Fund to heightened credit risks because such loans tend to be highly leveraged and potentially more susceptible to the risks of interest deferral, default and/or bankruptcy. Senior floating rate loans are often rated below investment grade, but may also be unrated. The risks associated with these loans can be similar to the risks of below investment grade fixed income instruments. An economic downturn would generally lead to a higher non-payment rate, and a senior floating rate loan may lose significant market value before a default occurs. Moreover, any specific collateral used to secure a senior floating rate loan may decline in value or become illiquid, which would adversely affect the loan's value. Unlike the securities markets, there is no central clearinghouse for loan trades, and the loan market has not established enforceable settlement standards or remedies for failure to settle. Therefore, portfolio transactions in loans may have uncertain settlement time periods. Senior floating rate loans are subject to a number of risks described elsewhere in this Prospectus, including liquidity risk and the risk of investing in below-investment grade fixed income instruments.

Machinery and Electrical Equipment Industry Risk. The machinery and electrical equipment industries can be significantly affected by general economic trends, including employment, economic growth, and interest rates; changes in consumer sentiment and spending; overall capital spending levels, which are influenced by an individual company's profitability and broader factors such as interest rates and foreign competition; commodity prices; technical obsolescence; labor relations legislation; government regulation and spending; import controls; and worldwide competition. Companies in these industries also can be adversely affected by liability for environmental damage, depletion of resources, and mandated expenditures for safety and pollution control.

Management Risk. The Advisor's and/or Sub-Advisor's reliance on its strategy and its judgments about the value and potential appreciation securities in which a Fund invests may prove to be incorrect, including the tactical allocation of the Fund's portfolio among its investments. The ability of a Fund to meet its investment objective is directly related to the Advisor's and/or Sub-Advisor's proprietary investment process. The Advisor's and/or Sub-Advisor's assessment of the relative value of securities, their attractiveness and potential appreciation of particular investments in which a Fund invests may prove to be incorrect and there is no guarantee that the Advisor's and/or Sub-Advisor's investment strategy will produce the desired results.

Manufacturing Sector Risk. Companies in this sector could be adversely affected by commodity price volatility, changes in exchange rates, imposition of import controls, increased competition, depletion of resources, technological developments and labor relations

Market Risk. Overall market risks may also affect the value of the Funds. The market values of securities or other investments owned by the Funds will go up or down, sometimes rapidly or unpredictably. Factors such as economic growth and market conditions, interest rate levels, exchange rates and political events affect the securities markets. Changes in market conditions and interest rates generally do not have the same impact on all types of securities and instruments. Unexpected local, regional or global events and their aftermath, such as war; acts of terrorism; financial, political or social disruptions; natural, environmental or man-made disasters; climate change and climate-related events; the spread of infectious illnesses or other public health issues; recessions and depressions; or other tragedies, catastrophes and events could have a significant impact on each Fund and its investments and could result in increased premiums or discounts to the Fund's net asset value, and may impair market liquidity, thereby increasing liquidity risk. Such events can cause investor fear and panic, which can adversely affect the economies of many companies, sectors, nations, regions and the market in general, in ways that cannot necessarily be foreseen. The Funds could lose money over short periods due to short-term market movements and over longer periods during more prolonged market downturns. During a general market downturn, multiple asset classes may be negatively affected. In times of severe market disruptions you could lose your entire investment.

The impact of COVID-19 adversely affected, and other infectious illness outbreaks that may arise in the future could adversely affect, the economies of many nations and the entire global economy, individual issuers and capital markets in ways that cannot necessarily be foreseen. In addition, the impact of infectious illnesses in emerging market countries may be greater due to generally less established healthcare systems. Public health crises may exacerbate other pre-existing political, social and economic risks in certain countries or globally. The duration of these effects cannot be determined with certainty.

Market Price Variance Risk. A Fund bears the risk that the market price that it pays for an inverse ETF will not be equal to the ETF's true value.

Market Volatility-Linked ETFs Risk. ETFs that are linked to market volatility have the risks associated with investing in futures. An ETF's use of futures involves risks different from, or possibly greater than, the risks associated with investing directly in securities and other traditional investments. These risks include (i) leverage risk (ii) risk of mispricing or improper valuation; and (iii) the risk that changes in the value of the futures contract may not correlate perfectly with the underlying index. Investments in futures involve leverage, which means a small percentage of assets invested in futures can have a disproportionately large impact on a Fund. This risk could cause the ETF to lose more than the principal amount invested. Futures contracts may become mispriced or improperly valued when compared to the advisor's expectation and may not produce the desired investment results. Additionally, changes in the value of futures contracts may not track or correlate perfectly with the underlying index because of temporary, or even long-term, supply and demand imbalances and because futures do not pay dividends unlike the stocks upon which they are based.

Media Sector Risk. Companies engaged in design, production or distribution of goods or services for the media industry may become obsolete quickly. Media companies are subject to risks which include cyclicality of revenues and earnings, a decrease in the discretionary income of targeted individuals, changing consumer tastes and interests, competition in the industry and the potential for increased government regulation.

Medical Equipment and Devices Industry Risk. Many companies in the medical equipment and devices industry are affected by the expiration of patents, litigation based on product liability, industry competition, product obsolescence and regulatory approvals, among other factors.

Medium (Mid) Capitalization Stock Risk. To the extent a Fund invests in the stocks of mid-sized companies, the Fund may be subject to additional risks. The earnings and prospects of these companies are more volatile than larger companies. These companies may experience higher failure rates than larger companies. Mid-sized companies normally have a lower trading volume than larger companies, which may tend to make their market price fall more disproportionately than larger companies in response to selling pressures. Mid-sized companies may also have limited markets, product lines or financial resources and may lack management experience.

Metals and Mining Industry Risk. Metals and mining companies can be significantly affected by events relating to international political and economic developments, energy conservation, the success of exploration projects, commodity prices, and tax and other government regulations. Investments in metals and mining companies may be speculative and may be subject to greater price volatility than investments in other types of companies. Risks of metals and mining investments include: changes in international monetary policies or economic and political conditions that can affect the supply of precious metals and consequently the value of metals and mining company investments; the United States or foreign governments may pass laws or regulations limiting metals investments for strategic or other policy reasons; and increased environmental or labor costs may depress the value of metals and mining investments.

Micro Capitalization Risk. Micro capitalization companies may be newly formed or have limited product lines, distribution channels and financial and managerial resources. The risks associated with those investments are generally greater than those associated with investments in the securities of larger, more established companies. This may cause a Fund's net asset value to be more volatile when compared to investment companies that focus only on large capitalization companies.

Generally, securities of micro capitalization companies are more likely to experience sharper swings in market value, less liquid markets in which it may be more difficult for the Advisor and/or Sub-Advisor to sell at times and at prices that the Advisor and/or Sub-Advisor believes appropriate and generally are more volatile than those of larger companies. Compared to large companies, micro capitalization companies are more likely to have (i) less information publicly available, (ii) more limited product lines or markets and less mature businesses, (iii) fewer capital resources, (iv) more limited management depth and (v) shorter operating histories. Further, the equity securities of micro capitalization companies are often traded over the counter and generally experience a lower trading volume than is typical for securities that are traded on a national securities exchange. Consequently, a Fund may be required to dispose of these securities over a larger period of time (and potentially at less favorable prices) than would be the case for securities of larger companies, offering greater potential for gains and losses and associated tax consequences.

MLP and MLP-Related Securities Risk. Investments in MLPs and MLP-related securities involve risks different from those of investing in common stock including risks related to limited control and limited rights to vote on matters affecting the MLP or MLP-related security, risks related to potential conflicts of interest between an MLP and the MLP's general partner, cash flow risks, dilution risks (which could occur if the MLP raises capital and then invests it in projects whose return fails to exceed the cost of capital raised) and risks related to the general partner's limited call right. MLPs and MLP-related securities are generally considered interest-rate sensitive investments. During periods of interest rate volatility, these investments may not provide attractive returns. During periods of rising interest rates, the use of MLPs or MLP-related securities could hinderthe overall performance of a Fund.

a share of the partnership's income, gains, losses, deductions and expenses. A change in current tax law or in the underlying business mix of a given MLP could result in an MLP being treated as a corporation for U.S. federal income tax purposes, which would result in such MLP being required to pay U.S. federal income tax on its taxable income. The classification of an MLP as a corporation for U.S. federal income tax purposes would have the effect of reducing the amount of cash available for distribution by the MLP. Thus, if any of the MLPs owned by the Fund were treated as corporations for U.S. federal income tax purposes, it could result in a reduction of the value of your investment in the Fund and lower income, as compared to an MLP that is not taxed as a corporation.

Model and Data Risk. Like all quantitative analysis, the investment models utilized by a Sub-Advisor carry the risk that the ranking system, valuation results and predictions might be based on one or more incorrect assumptions, insufficient historical data, inadequate design, or may not be suitable for the purpose intended. In addition, models may not perform as intended for many reasons including errors, omissions, imperfections or malfunctions. Because the use of models is usually based on data supplied by third parties, the success of a Sub-Advisor's use of such models is dependent on the accuracy and reliability of the supplied data. Historical data inputs may be subject to revision or corrections, which may diminish data reliability and quality of predictive results. Changing and unforeseen market dynamics could also lead to a decrease in the short-term or long-term effectiveness of a model. Models may lose their predictive validity and incorrectly forecast future market behavior and asset prices, leading to potential losses. No assurance can be given that a model will be successful under all or any market conditions.

Municipal Market Risks. The municipal market is a fragmented market that is very technically driven. There can be regional variations in economic conditions or supply-demand fundamentals. Municipals essentially cannot be shorted or be the subject of standard repurchase agreements, and any interest or other expenses incurred for their purchase cannot be deducted for U.S. federal income tax purposes. What is issued by municipalities must be held by beneficial owners for their interest to be treated as tax-exempt in the U.S. The municipal market is also still predominantly a retail buyer-driven market which impacts supply-demand fundamentals for the market. This is particularly evident with fund flows into mutual funds which in the past have been very sensitive to "headline" risk. For these reasons, it is subject to very different supply-demand fundamentals than those of the securities underlying the futures used in the overlay's interest rate strategy. Public information in the municipal market is also less available than in other markets, increasing the difficulty of evaluating and valuing securities. Some bonds in the municipal market are insured by private companies. Changes in market conditions affecting the bonds insured, the availability of capacity of such private insurance companies to insure, or the downgrade or insolvency of any or all of such insurers could have a negative impact on the municipal market and a Fund's performance. A Sub-Advisor will rely on the issuer's counsel's tax opinions on the exemption of a security's interest income from federal taxation. At times, the tax-exempt nature of a municipal bond's interest income is challenged or denied by the Internal Revenue Service. Were this to occur for a security held by a Fund, there could be a significant loss of value in that security.

Municipal Securities Risk. The value of municipal bonds that depend on a specific revenue source or general revenue source to fund their payment obligations may fluctuate as a result of changes in the cash flows generated by the revenue source(s) or changes in the priority of the municipal obligation to receive the cash flows generated by the revenue source(s). In addition, changes in federal tax laws or the activity of an issuer may adversely affect the tax-exempt status of municipal bonds. There is no guarantee that a municipality will pay interest or repay principal. In addition, the ability of an issuer to make payments or repay interest may be affected by litigation or bankruptcy. In the event of such an issuer's bankruptcy, a Fund could experience delays in collecting principal and interest, and may not, in all circumstances, be able to collect all principal and interest to which it is entitled. To enforce its rights in the event of a default in the payment of interest or repayment of principal, or both, a debt holder may, in some instances, take possession of, and manage, the assets securing the issuer's obligations on such securities, which may increase the Fund's operating expenses. Any income derived from a Fund's ownership or operation of such assets may not be tax-exempt. Municipal bonds are generally subject to interest rate, credit and market risk.

Because many municipal bonds are issued to finance similar projects (such as those relating to education, health care, housing, transportation, and utilities), conditions in those sectors may affect the overall municipal securities market. In addition, changes in the financial condition of an individual municipal issuer can affect the overall municipal market. Municipal bonds backed by current or anticipated revenues from a specific project or specific assets can be negatively affected by the discontinuance of the supporting taxation or the inability to collect revenues for the specific project or specific assets. Municipal bonds are subject to the risk that the Internal Revenue Service (the "IRS") may determine that an issuer has not complied with applicable tax requirements and that interest from the municipal bond is taxable, which may result in a 20 significant decline in the value of the security. Municipal bonds may be less liquid than taxable bonds and there may be less publicly available information on the financial condition of municipal bond issuers than for issuers of other securities, and the investment performance of a Fund may, therefore, be more dependent on the analytical abilities of a Sub-Advisor than if the Fund held other types of investments. The secondary market for municipal bonds also tends to be less well-developed or liquid than many other securities markets, a by-product of lower capital commitments to the asset class by the dealer community, which may adversely affect the Fund's ability to sell municipal bonds at attractive prices or value municipal bonds.

New Sub-Advisor Risk. Mutual funds and their advisors are subject to restrictions and limitations imposed by the Investment Company Act of 1940, as amended, and the Internal Revenue Code that do not apply to the management of other types of individual and

institutional accounts. Investors may not have a long-term track record of managing a mutual fund from which to judge a Sub-Advisor and the Sub-Advisor may not achieve the intended result in managing the Fund.

Non-diversification Risk. If a Fund is non-diversified, it may invest a larger portion of its assets in a limited number of companies than a diversified fund. Because a relatively high percentage of the Fund's assets may be invested in the securities of a limited number of companies that could be in the same or related economic sectors, the Fund's portfolios may be more susceptible to any single economic, technological or regulatory occurrence than the portfolio of a diversified fund.

Options Risk. There are risks associated with a Fund's options strategy. Generally, options may not be an effective hedge because they may have imperfect correlation to the value of a Fund's portfolio securities. Additionally, the underlying reference instrument on which the option is based may have imperfect correlation to the value of a Fund's portfolio securities. As the buyer of a call option, a Fund risks losing the entire premium invested in the option if the underlying reference instrument does not rise above the strike price, which means the option will expire worthless. As the buyer of a put option, a Fund risks losing the entire premium invested in the option if the underlying reference instrument does not fall below the strike price, which means the option will expire worthless. Additionally, purchased options may decline in value due to changes in price of the underlying reference instrument, passage of time and changes in volatility. As a seller (writer) of a put option, a Fund will lose money if the value of the underlying reference instrument falls below the strike price. As a seller (writer) of a call option, a Fund will lose money if the value of the underlying reference instrument rises above the strike price. A Fund's losses are potentially large in a written put transaction and potentially unlimited in a written call transaction. Option premiums are treated as short-term capital gains and when distributed to shareholders, are usually taxable as ordinary income, which may have a higher tax rate than long-term capital gains for shareholders holding Fund shares in a taxable account.

In general, option prices are highly volatile and may fluctuate substantially during a short period of time. Such prices are influenced by numerous factors that affect the markets, including, but not limited to: changing supply and demand relationships; government programs and policies; national and international political and economic events, changes in interest rates, inflation and deflation and changes in supply and demand relationships. Trading options involves risks different from, or possibly greater than, the risks associated with investing directly in securities including:

- o Leverage and Volatility Risk: Option contracts ordinarily have leverage inherent in their terms. The low initial investment normally required in trading options permits a high degree of leverage. Accordingly, a relatively small price movement in the underlying reference instrument may result in an immediate and substantial loss. The use of options leverage may also cause a Fund to liquidate portfolio positions when it would not be advantageous to do so in order to satisfy its obligations or to meet collateral requirements. The use of options can amplify the effects of market volatility on a Fund's share price.
- Liquidity Risk: Although it is anticipated that the options traded will be actively traded, it is possible that particular options might be difficult to purchase or sell, possibly preventing a Fund from executing positions at an advantageous time or price, or possibly requiring it to dispose of other investments at unfavorable times or prices in order to satisfy its obligations.
- Tracking Risk: Options may not be perfect substitutes for the securities or other underlying reference instrument they are intended to track or hedge. Factors such as differences in supply and demand for certain options may cause their returns to deviate from the Advisor's or Sub-Advisor's expectations. Consequently, option returns may not be highly correlated to the securities they are intended to hedge.
- o *Sub-strategy Risk:* Certain hedging strategies know as spreads or straddles expose a Fund to the risk that these sub-strategies may not perform as expected. In a spread transaction a Fund will invest in a combination of long and sold (written) positions on an option on an underlying reference instrument but with, for example, different strike prices. The long option may underperform while the sold option increases in price more than the Advisor or Sub-Advisor expects. In a straddle transaction a Fund will invest in long puts and calls or sell puts and calls on an underlying reference instrument. Long straddle options may expire worthless. Short straddle options expose a Fund to potentially large losses on sold puts and potentially unlimited losses on sold calls.

Options Market Risk. Markets for options and options on futures may not always operate on a fair and orderly basis. At times, prices for options and options on futures may not represent fair market value and prices may be subject to manipulation, which may be extreme under some circumstances. The dysfunction and manipulation of volatility and options markets may make it difficult for the fund to effectively implement its investment strategy and achieve its objectives and could potentially lead to significant losses.

Over-the-Counter ("OTC") **Trading Risk.** Certain of the derivatives in which a Fund may invest may be traded (and privately negotiated) in the OTC market. While the OTC derivatives market is the primary trading venue for many derivatives, it is largely unregulated. As a result and similar to other privately negotiated contracts, a Fund is subject to counterparty credit risk with respect to such derivative contracts.

Overlay Risk. The overlay is expected to help mitigate interest rate and credit spread risks. Generally, hedging is a strategy in which a Fund uses a derivative or other type of security to offset the risks associated with other Fund holdings. There can be no assurance that the Fund's implementation of an interest rate and credit spread overlay strategy will reduce overall risk or mitigate changes in value of the municipal securities. In addition, the overlay strategy may increase overall interest rate risk or credit risk in certain markets,

increasing the volatility of the Fund. The overlay strategy is not required to hedge interest rate or credit spread risk and may not do so in certain market environments.

Preferred Stock Risk. The value of preferred stocks will fluctuate with changes in interest rates. Typically, a rise in interest rates causes a decline in the value of preferred stock. Preferred stocks are also subject to credit risk, which is the possibility that an issuer of preferred stock will fail to make its dividend payments. Preferred stock prices tend to move more slowly upwards than common stock prices. In an issuer bankruptcy, preferred stockholders are subordinate to the claims of debtholders and may receive little or no recovery.

Prepayment Risk. A Fund may invest in debt securities that may be paid off early when the issuer of a debt security can repay the principal prior to a security's maturity. If interest rates are falling, a Fund may have to reinvest the unanticipated proceeds at lower interest rates, resulting in a decline in the Fund's income.

Privately Held Companies Risk. Privately held companies are not subject to SEC reporting requirements, are not required to maintain their accounting records in accordance with generally accepted accounting principles, and are not required to maintain effective internal controls over financial reporting. As a result, the Sub-Advisor may not have timely or accurate information about the business, financial condition and results of operations of the privately held companies in which the fund invests. Investments in privately held companies may be illiquid and difficult to value.

Real Estate and REIT Risk. The Funds are subject to the risks of the real estate market as a whole, such as taxation, regulations and economic and political factors that negatively impact the real estate market and the direct ownership of real estate. These may include decreases in real estate values, overbuilding, rising operating costs, interest rates and property taxes. In addition, some real estate related investments are not fully diversified and are subject to the risks associated with financing a limited number of projects. Investing in REITs involves certain unique risks in addition to those associated with the real estate sector generally. REITs whose underlying properties are concentrated in a particular industry or region are also subject to risks affecting such industries and regions. REITs (especially mortgage REITs) are also subject to interest rate risks. By investing in REITs through a Fund, a shareholder will bear expenses of the REITs in addition to Fund expenses. An entity that fails to qualify as a REIT would be subject to a corporate level tax, would not be entitled to a deduction for dividends paid to its shareholders and would not pass through to its shareholders the character of income earned by the entity.

Regulatory Risk. Regulatory authorities in the United States or other countries may adopt rules that restrict the ability of a Fund to fully implement its strategy, either generally, or with respect to certain securities, industries or countries, which may impact a Fund's ability to fully implement its investment strategies. Regulators may interpret rules differently than a Fund or the mutual fund industry generally, and disputes over such interpretations can increase in legal expenses incurred by a Fund.

Repurchase and Reverse Repurchase Agreements Risk. A Fund may enter into repurchase agreements in which it purchases a security (known as the "underlying security") from a securities dealer or bank. In the event of a bankruptcy or other default by the seller of are purchase agreement, a Fund could experience delays in liquidating the underlying security and losses in the event of a decline in the value of the underlying security while a Fund is seeking to enforce its rights under the repurchase agreement. Reverse repurchase agreements involve the sale of securities held by a Fund with an agreement to repurchase the securities at an agreed-upon price, date and interest payment, and involve the risk that (i) the other party may fail to return the securities in a timely manner, or at all, and (ii) the market value of assets that are required to be repurchased decline below the purchase price of the asset that has to be sold, resulting in losses to the Fund.

Restricted Securities Risk. A Fund may hold securities that are restricted as to resale under the U.S. federal securities laws. There can be no assurance that a trading market will exist at any time for any particular restricted security. Limitations on the resale of these securities may prevent the Fund from disposing of them promptly at reasonable prices or at all. A Fund may have to bear the expense of registering the securities for resale and the risk of substantial delays in effecting the registration. Also, restricted securities may be difficult to value because market quotations may not be readily available, and the values of restricted securities may have significant volatility.

Risk Management Risk. The measures that the Advisor, Sub-Advisors or portfolio manager use to monitor and manage the risks of a Fund may not accomplish the intended results and a Fund may experience losses significantly greater than expected.

Robotics and Automation Companies Risk. A Fund that invests primarily in the equity securities of robotics and automation companies is particularly sensitive to risks to those types of companies. These risks include, but are not limited to, small or limited markets for such securities, changes in business cycles, world economic growth, technological progress, rapid obsolescence, and government regulation. Securities of robotics and automation companies, especially smaller, start-up companies, tend to be more volatile than securities of companies that do not rely heavily on technology. Rapid change to technologies that affect a company's products could have a material adverse effect on such company's operating results. Robotics and automation companies may rely on a combination of patents, copyrights, trademarks and trade secret laws to establish and protect their proprietary rights in their products and technologies. There can be no assurance that the steps taken by these companies to protect their proprietary rights will be adequate to prevent the misappropriation of their technology or that competitors will not independently develop technologies that are substantially equivalent or superior to such companies' technology.

Sector Exposure Risk. Sector exposure risk is the possibility that securities within the same sector will decline in price due to sector-specific market or economic developments. If a Fund invests more heavily in a particular sector, the value of its shares may be especially sensitive to factors and economic risks that specifically affect that sector. As a result, the Fund's share price may fluctuate more widely than the value of shares of a mutual fund that invests in a broader range of sectors. Additionally, some sectors could be subject to greater government regulation than other sectors. Therefore, changes in regulatory policies for those sectors may have a material effect on the value of securities issued by companies in those sectors.

- o *Communications Sector Risk:* Companies in the communications sector are subject to the risk that they will underperform the market as a whole due to legislative or regulatory changes, adverse market conditions and/or increased competition.
- o *Energy Sector Risk:* Companies in the energy sector may be adversely affected by the regulation of various product components and production methods, marketing campaigns and other factors affecting consumer demand.
- Healthcare Sector Risk: The healthcare sector may be affected by government regulations and government healthcare
 programs, increases or decreases in the cost of medical products and services and product liability claims, among other factors.
 Healthcare companies are subject to competitive forces that may result in price discounting.
- Information Technology Sector Risk: Information technology companies face intense competition and potentially rapid product obsolescence.
- o *Infrastructure Sector Risk:* Companies in the infrastructure sector are subject to risks that can negatively impact their revenues and viability including, but not limited to, commodity price volatility risk, supply and demand risk, reserve and depletion risk, operations risk, regulatory risk, environmental risk, terrorism risk and the risk of natural disasters.
- Manufacturing Sector Risk: Companies focused on manufacturing activities may be adversely affected by changes in government regulation, world events and economic conditions. In addition, these companies are at risk for environmental damage claims. Companies in this sector could be adversely affected by commodity price volatility, changes in exchange rates, imposition of import controls, increased competition, depletion of resources, technological developments and labor relations.
- Media Sector Risk: Companies engaged in design, production or distribution of goods or services for the media industry may become obsolete quickly. Media companies are subject to risks which include cyclicality of revenues and earnings, a decrease in the discretionary income of targeted individuals, changing consumer tastes and interests, competition in the industry and the potential for increased government regulation. Media companies' revenues are dependent in large part on advertising spending. A weakening general economy or shift from online to other forms of advertising may lead to a reduction in discretionary spending on online advertising.
- o *Transportation Sector Risk:* Companies in the transportation sector can be significantly affected by changes in the economy, fuel prices, labor relations, technology developments, exchange rates, insurance costs, industry competition and government regulation.

Security Risk. The value of a Fund may decrease in response to the activities and financial prospects of an individual security in the Fund's portfolio. The net asset value of a Fund will fluctuate based on changes in the value of the securities in which the Fund invests. A Fund may invest in securities that may be more volatile and carry more risk than some other forms of investment. The price of securities may rise or fall because of economic or political changes. Security prices in general may decline over short or even extended periods of time. Market prices of securities in broad market segments may be adversely affected by a prominent issuer having experienced losses, lack of earnings, failure to meet the market's expectations with respect to new products or services, or even by factors wholly unrelated to the value or condition of the issuer, such as changes in interest rates

Segregation Risk. In order to secure its obligations to cover its short positions on options, a Fund will either own the underlying assets, enter into offsetting transactions or set aside cash or readily marketable securities. This requirement may cause a Fund to miss favorable trading opportunities, due to a lack of sufficient cash or readily marketable securities. This requirement may also cause the Fund to realize losses on offsetting or terminated derivative contracts or special transactions.

Semiconductor and Semiconductor Equipment Industry Risk. Semiconductor companies face intense competition, both domestically and internationally, and such competition may have an adverse effect on profit margins. Semiconductor companies may have limited product lines, markets, financial resources or personnel. The products of semiconductor companies may face obsolescence due to rapid technological developments and frequent new product introduction, unpredictable changes in growth rates and competition for the services of qualified personnel. Capital equipment expenditures could be substantial, and equipment generally suffers from rapid obsolescence. Companies in the semiconductor industry are heavily dependent on patent and intellectual property rights. The loss or impairment of these rights would adversely affect the profitability of these companies.

Short Selling Risk. A Fund's use of short positions to eliminate or reduce risk exposure in the Fund's long positions may not be successful and the Fund may lose money on its long positions. An increase in the value of a security over the price at which it was sold short will result in a loss to the Fund, and there can be no assurance that the Advisor or Sub-Advisor will be able to close out the position at any particular time or at an acceptable price. The loss from a short position is potentially unlimited. A Fund's use of short sales will likely result in the creation of leverage in the Fund.

A Fund may have substantial short security positions and must borrow those securities to make delivery to the buyer. A Fund may not be able to borrow a security that it needs to deliver or it may not be able to close out a short position at an acceptable price and may have to sell related long positions before it had intended to do so. Thus, a Fund may not be able to successfully implement its short sale strategy due to limited availability of desired securities or for other reasons.

A Fund also may be required to pay a commission and other transaction costs, which would increase the cost of the security sold short. The amount of any gain will be decreased, and the amount of any loss increased, by the amount of the commission, dividends, interest or expenses a Fund may be required to pay in connection with the short sale.

Until a Fund replaces a borrowed security, it is required to maintain a segregated account of cash or liquid assets with a broker or custodian to cover the Fund's short position. Generally, securities held in a segregated account cannot be sold unless they are replaced with other liquid assets. A Fund's ability to access the pledged collateral may also be impaired in the event the broker fails to comply with the terms of the contract. In such instances the Fund may not be able to substitute or sell the pledged collateral. Additionally, a Fund must maintain sufficient liquid assets (less any additional collateral pledged to the broker), marked-to-market daily, to cover the short sale obligations. This may limit a Fund's investment flexibility, as well as its ability to meet redemption requests or other current obligations.

Smaller Capitalization Stock Risk. Smaller-sized companies may experience higher failure rates than larger companies and normally have a lower trading volume than larger companies, which may tend to make their market price fall more disproportionately than larger companies in response to selling pressures and companies may have limited markets, product lines or financial resources and lack management experience.

Small and Medium Capitalization Stock Risk. To the extent a Fund invests in the stocks of small and mid-sized companies, the Fund may be subject to additional risks. The earnings and prospects of these companies are more volatile than larger companies. These companies may experience higher failure rates than larger companies. Small and mid-sized companies normally have a lower trading volume than larger companies, which may tend to make their market price fall more disproportionately than larger companies in response to selling pressures. Small and mid-sized companies may also have limited markets, product lines or financial resources and may lack management experience.

Software Industry Risk. Software companies can be significantly affected by competitive pressures, aggressive pricing, technological developments, changing domestic demand, the ability to attract and retain skilled employees and availability and price of components. The market for products produced by software companies is characterized by rapidly changing technology, rapid product obsolescence, cyclical market patterns, evolving industry standards and frequent new product introductions. The success of software companies depends in substantial part on the timely and successful introduction of new products and the ability to service such products. An unexpected change in one or more of the technologies affecting an issuer's products or in the market for products based on a particular technology could have a material adverse effect on a participant's operating results. Many software companies rely on a combination of patents, copyrights, trademarks and trade secret laws to establish and protect their proprietary rights in their products and technologies. There can be no assurance that the steps taken by software companies to protect their proprietary rights will be adequate to prevent misappropriation of their technology or that competitors will not independently develop technologies that are substantially equivalent or superior to such companies' technology.

Sovereign Debt Risk. Sovereign debt securities are issued or guaranteed by foreign governmental entities. These investments are subject to the risk that a governmental entity may delay or refuse to pay interest or repay principal on its sovereign debt, due, for example, to cash flow problems, insufficient foreign currency reserves, political considerations, the relative size of the governmental entity's debt position in relation to the economy or the failure to put in place economic reforms required by the International Monetary Fund or other multilateral agencies. If a governmental entity defaults, it may ask for more time in which to pay or for further loans. There is no legal process for collecting sovereign debts that a government does not pay nor are there bankruptcy proceedings through which all or part of the sovereign debt that a governmental entity has not repaid may be collected. Securities issued by certain governmental entities may be lower rated securities. These securities are considered predominately speculative with respect to the issuer's continuing ability to make principal and interest payments. An economic downturn or period of rising interest rates could adversely affect the market for these securities and lead to liquidity risk. These risks are magnified to the extent that a Fund concentrates its investments in the sovereign debt of a single country. The market prices of sovereign debt, and a Fund's net asset value, may be more volatile than prices of U.S. debt obligations.

Structured Note Risk. A Fund may seek investment exposure to sectors through structured notes that may be exchange traded or may trade in the over-the-counter market. These notes are typically issued by banks or brokerage firms, and have interest and/or principal payments which are linked to changes in the price level of certain assets or to the price performance of certain indices. The value of a structured note will be influenced by time to maturity, level of supply and demand for this type of note, interest rate and market volatility, changes in the issuer's credit quality rating, and economic, legal, political, events that affect the industry, and adverse changes in the index or reference asset to which payments are linked. In addition, there may be a lag between a change in the value of the underlying

reference asset and the value of the structured note. Structured notes may also be subject to issuer default risk. A Fund is also exposed to increased transaction costs when it seeks to sell such notes in the secondary market.

Sub-Prime Mortgage Risk. Lower-quality notes, such as those considered "sub-prime" are more likely to default than those considered "prime" by a rating evaluation agency or service provider. An economic downturn or period of rising interest rates could adversely affect the market for sub-prime notes and reduce a Fund's ability to sell these securities. The lack of a liquid market for these securities could decrease a Fund's share price. Additionally, borrowers may seek bankruptcy protection which would delay resolution of security holder claims and may eliminate or materially reduce liquidity.

Swaps Risk. A Fund may use swaps to enhance returns and manage risk. A Fund's use of swaps involves risks different from, or possibly greater than, the risks associated with investing directly in securities and other traditional investments. These risks include (i) the risk that the counterparty to a derivative transaction may not fulfill its contractual obligations; (ii) risk of mispricing or improper valuation; and (iii) the risk that changes in the value of the derivative may not correlate perfectly with the underlying asset, rate or index. Derivative prices are highly volatile and may fluctuate substantially during a short period of time. Such prices are influenced by numerous factors that affect the markets, including, but not limited to: changing supply and demand relationships; government programs and policies; national and international political and economic events, changes in interest rates, inflation and deflation and changes in supply and demand relationships. Trading derivative instruments involves risks different from, or possibly greater than, the risks associated with investing directly in securities. Derivative contracts ordinarily have leverage inherent in their terms. The low margin deposits normally required in trading derivatives, including futures contracts, permit a high degree of leverage. Accordingly, a relatively small price movement may result in an immediate and substantial loss to a Fund. The use of leverage may also cause a Fund to liquidate portfolio positions when it would not be advantageous to do so in order to satisfy its obligations. The use of leveraged derivatives can magnify a Fund's potential for loss and, therefore, amplify the effects of market volatility on the Fund's share price.

Taxation Risk. If a Fund invests in commodities indirectly through a subsidiary, the Fund will obtain exposure to the commodities markets within the federal tax requirements that apply to the Fund. A subsidiary is classified as a controlled foreign corporation for US tax purposes. Typically any gains/losses from trading in 1256 futures contracts, such as exchange-traded commodity futures contracts, are taxed as 60% long term capital gains/losses and 40% short term capital gains/losses. However, because a subsidiary is a controlled foreign corporation, any income received from its investments will be passed through to a Fund as ordinary income and reflected on shareholder's tax Form 1099s as such.

Tax Reform Risk on Municipals. Municipal bonds are appealing to many investors, both retail and institutional, due to the federal (and state) tax preference on their interest income. Changes to the tax code could change the desirability and value of municipal bonds versus alternatives and hence the value of the bonds in a Fund's portfolio. Of particular concern would be large changes in marginal income tax rates or the elimination of the tax preference for municipal interest income versus currently taxable interest income. Also, the failure or possible failure of such debt issuances to qualify for tax-exempt treatment in the U.S. may cause the prices of such municipal securities to decline, possibly adversely affecting the value of a Fund's portfolio.

Technology Hardware, Storage and Peripherals Industry Risk. Technology companies face intense competition, both domestically and internationally, which may have an adverse effect on profit margins. Technology companies may have limited product lines, markets, financial resources or personnel. The products of technology companies may face obsolescence due to rapid technological developments and frequent new product introduction, unpredictable changes in growth rates and competition for the services of qualified personnel. Technology companies are heavily dependent on patent and intellectual property rights. The loss or impairment of these rights may adversely affect the profitability of these companies.

Technology Sector Risk. Technology companies face intense competition, both domestically and internationally, which may have an adverse effect on profit margins. Technology companies may have limited product lines, markets, financial resources or personnel. The products of technology companies may face obsolescence due to rapid technological developments and frequent new product introduction, unpredictable changes in growth rates and competition for the services of qualified personnel. Companies in the technology sector are heavily dependent on patent and intellectual property rights. The loss or impairment of these rights may adversely affect the profitability of these companies.

Tender Option Bonds Risk. A Fund's participation in tender option bond transactions may reduce the Fund's returns and/or increase volatility. Investments in tender option bond transactions expose the Fund to counterparty risk and leverage risk. An investment in a tender option bond transaction typically will involve greater risk than an investment in a municipal fixed rate security, including the risk of loss of principal. Distributions on TOB Residuals will bear an inverse relationship to short-term municipal security interest rates. Distributions on TOB Residuals paid to the Fund will be reduced or, in the extreme, eliminated as short-term municipal interest rates rise and will increase when short-term municipal interest rates fall. TOB Residuals generally will underperform the market for fixed rate municipal securities in a rising interest rate environment. The Fund may invest in TOB Trusts on either a non-recourse or recourse basis. If the Fund invests in a TOB Trust on a recourse basis, it could suffer losses in excess of the value of its TOB Residuals.

Tracking Risk of ETFs. The ETFs in which a Fund may invest will not be able to replicate exactly the performance of the indices or sector they track because the total return generated by the securities will be reduced by transaction costs incurred in adjusting the actual balance of the securities. In addition, the ETFs in which a Fund may invest will incur expenses not incurred by their applicable indices.

Certain securities comprising the indices tracked by the ETFs may, from time to time, temporarily be unavailable, which may further impede the ETFs' ability to track their applicable indices.

Transportation Sector Risk. Companies in the transportation sector can be significantly affected by changes in the economy, fuel prices, labor relations, technology developments, exchange rates, insurance costs, industry competition and government regulation

Turnover Risk. A Fund may have portfolio turnover rates in excess of 100%. Increased portfolio turnover causes a Fund to incur higher brokerage costs, which may adversely affect the Fund's performance and may produce increased taxable distributions.

U.S. Agency Securities Risk. A Fund may invest in U.S. government or agency obligations. Securities issued or guaranteed by federal agencies and U.S. government sponsored entities may or may not be backed by the full faith and credit of the U.S. government. In the case of securities not backed by the full faith and credit of the United States, a Fund must look principally to the agency issuing or guaranteeing the obligation for ultimate repayment and may not be able to assert a claim against the United States itself in the event the agency or instrumentality does not meet its commitments.

U.S. Government Obligations Risk. U.S. Treasury obligations are backed by the "full faith and credit" of the U.S. government and generally have negligible credit risk. Securities issued or guaranteed by federal agencies or authorities and U.S. government-sponsored instrumentalities or enterprises may or may not be backed by the full faith and credit of the U.S. government. A Fund may be subject to such risk to the extent it invests in securities issued or guaranteed by federal agencies or authorities and U.S. government-sponsored instrumentalities or enterprises.

Utilities Sector Risk. Deregulation may subject utility companies to greater competition and may adversely affect their profitability. As deregulation allows utility companies to diversify outside of their original geographic regions and their traditional lines of business, utility companies may engage in riskier ventures. In addition, deregulation may eliminate restrictions on the profits of certain utility companies, but may also subject these companies to greater risk of loss. Companies in the utilities industry may have difficulty obtaining an adequate return on invested capital, raising capital, or financing large construction projects during periods of inflation or unsettled capital markets; face restrictions on operations and increased cost and delays attributable to environmental considerations and regulation; find that existing plants, equipment or products have been rendered obsolete by technological innovations; or be subject to increased costs because of the scarcity of certain fuels or the effects of man-made or natural disasters. Existing and future regulations or legislation may make it difficult for utility companies to operate profitably. Government regulators monitor and control utility revenues and costs, and therefore may limit utility profits. There is no assurance that regulatory authorities will grant rate increases in the future, or that such increases will be adequate to permit the payment of dividends on stocks issued by a utility company. Energy conservation and changes in climate policy may also have a significant adverse impact on the revenues and expenses of utility companies.

Volatility Risk. Significant short-term price movements could adversely impact the performance of a Fund. Market conditions in which significant price movements develop, but then repeatedly reverse, could cause substantial losses due to prices moving against a Fund's long or short positions (which are based on prior trends). The performance of a Fund is based in part on the prices of one or more of the VIX Futures or other volatility products in which the Fund invests. Each of the equity securities held by a Fund and the volatility products are affected by a variety of factors and may change unpredictably, affecting the value of such equity securities and volatility products and, consequently, the value and the market price of the Fund's shares.'

Volatility ETN Risk. ETNs that are linked to market volatility are subject to default risk of the issuer; may not provide an effective hedge as historical correlation trends between the reference volatility index or measure and other asset classes may not continue or may reverse, limiting or eliminating any potential hedging effect; may become mispriced or improperly valued when compared to expectations and may not produce the desired investment results; may have tracking risk if the ETN does not move in step with its reference index; and may become illiquid.

Wholly-Owned Subsidiary Risk: A Subsidiary is not registered under the 1940 Act and, unless otherwise noted in this Prospectus, is not subject to all of the investor protections of the 1940 Act. Changes in the laws of the United States and/or the Cayman Islands, under which a Fund and Subsidiary, respectively, are organized, could result in the inability of the Fund and/or Subsidiary to operate as described in this Prospectus and could negatively affect the Fund and its shareholders. Your cost of investing in a Fund may be higher because you indirectly bear the expenses of a Subsidiary. Shareholders of a Fund will indirectly be subject to the principal risks of the Subsidiary by virtue of the Fund's investment in the Subsidiary. A Fund and Subsidiary are "commodity pools" under the U.S. Commodity Exchange Act, and the Advisor is a "commodity pool operator" registered with and regulated by the Commodity Futures Trading Commission ("CFTC"). As a result, additional CFTC-mandated disclosure, reporting and recordkeeping obligations apply with respect to a Fund and Subsidiary and subject each to CFTC penalties if reporting was found to be deficient.

Portfolio Holdings Disclosure Policies

A description of the Funds' policies regarding disclosure of the securities in the Funds' portfolios is found in the SAI.

Cybersecurity

The computer systems, networks and devices used by the Funds and their service providers to carry out routine business operations employ a variety of protections designed to prevent damage or interruption from computer viruses, network failures, computer and telecommunication failures, infiltration by unauthorized persons and security breaches. Despite the various protections utilized by the Funds and their service providers, systems, networks, or devices potentially can be breached. The Funds and their shareholders could be negatively impacted as a result of a cybersecurity breach.

Cybersecurity breaches can include unauthorized access to systems, networks, or devices; infection from computer viruses or other malicious software code; and attacks that shut down, disable, slow, or otherwise disrupt operations, business processes, or website access or functionality. Cybersecurity breaches may cause disruptions and impact the Funds' business operations, potentially resulting in financial losses; interference with the Funds' ability to calculate their net asset value; impediments to trading; the inability of the Funds, the Advisor, and other service providers to transact business; violations of applicable privacy and other laws; regulatory fines, penalties, reputational damage, reimbursement or other compensation costs, or additional compliance costs; as well as the inadvertent release of confidential information.

Similar adverse consequences could result from cybersecurity breaches affecting issuers of securities in which the Funds invest; counterparties with which the Funds engage in transactions; governmental and other regulatory authorities; exchange and other financial market operators, banks, brokers, dealers, insurance companies, and other financial institutions (including financial intermediaries and service providers for the Funds' shareholders); and other parties. In addition, substantial costs may be incurred by these entities in order to prevent any cybersecurity breaches in the future.

HOW TO BUY SHARES

Purchasing Shares

You may buy shares on any business day. This includes any day that the Funds are open for business, other than weekends and days on which the New York Stock Exchange ("NYSE") is closed, including the following holidays: New Year's Day, Martin Luther King, Jr. Day, Presidents' Day, Good Friday, Memorial Day, Independence Day, Juneteenth, Labor Day, Thanksgiving and Christmas Day.

Each Fund calculates its net asset value ("NAV") per share as of the close of regular trading on the NYSE every day the NYSE is open. The NYSE normally closes at 4:00 p.m. Eastern Time ("ET"). Each Fund's NAV is calculated by taking the total value of the Fund's assets, subtracting its liabilities, and then dividing by the total number of shares outstanding, rounded to the nearest cent.

All shares will be purchased at the NAV per share (plus applicable sales charges, if any) next determined after the Fund receives your application or request in good order. All requests received in good order by the Fund before 4:00 p.m. ET will be processed on that same day. Requests received after 4:00 p.m. will be processed on the next business day.

Good Order: When making a purchase request, make sure your request is in good order. "Good order" means your purchase request includes:

- the name of the Fund and share class
- the dollar amount of shares to be purchased
- a completed purchase application or investment stub
- check payable to the applicable Fund

Sales Charge Waivers and Reductions Available Through Certain Financial Intermediaries

The availability of certain sales charge waivers and discounts may depend on whether you purchase your shares directly from a Fund or through a financial intermediary. Intermediaries may impose different sales charges other than those listed below for Class A shares and may have different policies and procedures regarding the availability of sales load and waivers or reductions. Such intermediary-specific sales charge variations are described in Appendix A to this prospectus, titled "Intermediary-Specific Sales Charge Reductions and Waivers". Appendix A is incorporated by reference into (or legally considered part of) this prospectus.

In all instances, it is the shareholder's responsibility to notify the Fund or the shareholder's financial intermediary at the time of purchase of any relationship or other facts qualifying the shareholder for sales charge reductions or waivers. For reductions and waivers not available through a particular intermediary, shareholders will have to purchase Fund shares directly from the Fund or through another intermediary to receive these reductions or waivers.

Multiple Classes

Each Fund offers Class A, Class C and Class I shares for sale. Each Class of shares has a different distribution arrangement and expenses to provide for different investment needs. This allows you to choose the class of shares most suitable for you depending on the amount and length of investment and other relevant factors. Sales personnel may receive different compensation for selling each class of shares. Each class of shares represents an interest in the same portfolio of investments in a Fund. Not all share classes may be available in all states.

Class A Shares

You can buy Class A shares at the public offering price, which is the NAV plus an up-front sales charge. You may qualify for a reduced sales charge, or the sales charge may be waived, as described below. The up-front sales charge also does not apply to Class A shares acquired through reinvestment of dividends and capital gains distributions. Intermediaries may impose different sales charges other than those listed below for Class A shares and may have different policies and procedures regarding the availability of sales load and waivers or reductions. Such intermediary-specific sales charge variations are described in Appendix A to this prospectus, titled "Intermediary-Specific Sales Charge Reductions and Waivers". Class A shares are subject to a 12b-1 fee of 0.25% which is lower than the 12b-1 fee for the Class C shares of 1.00%.

The up-front Class A sales charge and the commissions paid to dealers for the AlphaCentric Premium Opportunity Fund, AlphaCentric LifeSci Healthcare Fund, AlphaCentric Robotics and Automation Fund, and AlphaCentric Symmetry Strategy Fund are as follows:

	Sales Charge as % of Public	Sales Charge as % of Net	Authorized Dealer Commission as % of
Amount of Purchase	Offering Price	Amount Invested	Public Offering Price
Less than \$50,000	5.75%	6.10%	5.00%
\$50,000 but less than \$100,000	4.75%	4.99%	4.00%
\$100,000 but less than \$250,000	4.00%	4.17%	3.25%
\$250,000 but less than \$500,000	3.00%	3.09%	2.50%
\$500,000 but less than \$1,000,000	2.50%	2.56%	2.00%
\$1,000,000 and above (1)	0.00%	0.00%	0.00%(2)

The up-front Class A sales charge and the commissions paid to dealers for the AlphaCentric Income Opportunities Fund and the AlphaCentric SWBC Municipal Opportunities Fund are as follows:

	Sales Charge as % of Public	Sales Charge as % of Net	Authorized Dealer Commission as % of
Amount of Purchase	Offering Price	Amount Invested	Public Offering Price
Less than \$50,000	4.75%	4.99%	4.00%
\$50,000 but less than \$100,000	4.25%	4.44%	3.50%
\$100,000 but less than \$250,000	3.75%	3.90%	3.00%
\$250,000 but less than \$500,000	2.50%	2.56%	2.00%
\$500,000 but less than \$1,000,000	2.00%	2.04%	1.50%
\$1,000,000 and above (1)	0.00%	0.00%	$0.00\%^{(2)}$

⁽¹⁾ In the case of investments at or above the \$1 million breakpoint (where you do not pay an initial sales charge), a 1.00% contingent deferred sales charge ("CDSC") may be assessed on shares redeemed within eighteen months of purchase. As explained below, the CDSC for these Class A shares is based on the NAV at the time of purchase. The holding period for the CDSC begins on the day you buy your shares. Some intermediaries may waive the CDSC under certain circumstances. Please refer to Appendix A for more information.

How to Reduce Your Sales Charge

The Funds offer a number of ways to reduce or eliminate the up-front sales charge on Class A shares.

Class A Sales Charge Reductions

Reduced sales charges are available to shareholders with investments of \$50,000 or more. In addition, you may qualify for reduced sales charges under the following circumstances.

⁽²⁾ The Advisor may pay a commission out of its own resources to broker-dealers who initiate and are responsible for the purchase of \$1 million or more in accordance with the following schedule: 1.00% of Class A shares purchases of \$1,000,000 to \$4,999,999; 0.50% of Class A shares purchases of \$5,000,000 to \$9,999,999; and 0.25% of Class A shares purchases of \$10,000,000 and over.

Letter of Intent: An investor may qualify for a reduced sales charge immediately by stating his or her intention to invest in one or more of the funds in the AlphaCentric Family of Funds, during a 13-month period, an amount that would qualify for a reduced sales charge and by signing a Letter of Intent, which may be signed at any time within 90 days after the first investment to be included under the Letter of Intent. However, if an investor does not buy enough shares to qualify for the lower sales charge by the end of the 13-month period (or when you sell your shares, if earlier), the additional shares that were purchased due to the reduced sales charge credit the investor received will be liquidated to pay the additional sales charge owed.

Rights of Accumulation: You may add the current value of all of your existing AlphaCentric Fund shares to determine the front-end sales charge to be applied to your current Class A purchase. Only balances currently held entirely at the Funds or, if held in an account through a financial services firm, at the same firm through whom you are making your current purchase, will be eligible to be added to your current purchase for purposes of determining your Class A sales charge. You may include the value of AlphaCentric Fund investments held by the members of your immediate family, including the value of Fund investments held by you or them in individual retirement plans, such as individual retirement accounts, or IRAs, provided such balances are also currently held entirely at the Funds or, if held in an account through a financial services firm, at the same financial services firm through whom you are making your current purchase. The value of shares eligible for a cumulative quantity discount equals the cumulative cost of the shares purchased (not including reinvested dividends) or the current account market value; whichever is greater. The current market value of the shares is determined by multiplying the number of shares by the previous day's NAV. If you believe there are cumulative quantity discount eligible shares that can be combined with your current purchase to achieve a sales charge breakpoint, you must, at the time of your purchase (including at the time of any future purchase) specifically identify those shares to your current purchase broker-dealer.

Class A Sales Charge Waivers: The Funds may sell Class A shares at NAV (i.e. without the investor paying any initial sales charge) to certain categories of investors, including: (1) investment advisory clients or investors referred by the Advisor or its affiliates; (2) officers and present or former Trustees; directors and employees of selected dealers or agents; the spouse, sibling, direct ancestor or direct descendant (collectively "relatives") of any such person; any trust, individual retirement account or retirement plan account for the benefit of any such person or relative; or the estate of any such person or relative; if such shares are purchased for investment purposes (such shares may not be resold except to the Funds); (3) the Advisor or its affiliates and certain employee benefit plans for employees of the Advisor; (4) fee-based financial planners and registered investment advisors who are purchasing on behalf of their clients, where there is an agreement in place with respect to such purchases; (5) registered representatives of broker-dealers who have entered into selling agreements with the Advisor for their own accounts; and (6) participants in no-transaction-fee programs of broker dealers that have entered into an agreement with respect to such purchases.

Investments of \$1 Million or More: With respect to Class A shares, if you invest \$1 million or more, either as a lump sum or through our rights of accumulation quantity discount or letter of intent programs, you can buy Class A shares without an initial sales charge. However, you may be subject to a 1.00% CDSC on shares redeemed within eighteen months of purchase (excluding shares purchased with reinvested dividends and/or distributions). The CDSC for these Class A shares is based on the NAV at the time of purchase. The holding period for the CDSC begins on the day you buy your shares. Your shares will age one month on that same date the next month and each following month. For example, if you buy shares on the 15th of the month, they will age one month on the 15th day of the next month and each following month. To keep your CDSC as low as possible, each time you place a request to sell shares we will first sell any shares in your account that are not subject to a CDSC. If there are not enough of these to meet your request, we will sell the shares in the order they were purchased.

Please refer to the SAI for detailed program descriptions and eligibility requirements. Additional information is available by calling 1-844-ACFUNDS (1-844-223-8637). Your financial advisor can also help you prepare any necessary application forms. You or your financial advisor must notify the Funds at the time of each purchase if you are eligible for any of these programs. The Funds may modify or discontinue these programs at any time. Information on sales charge reductions and/or waivers is not separately available on the Funds' website because it is contained in this Prospectus.

For more information regarding which intermediaries may have agreements with a Fund or distributor and their policies and procedures with respect to purchases at NAV, see Appendix A to this prospectus, titled "Intermediary-Specific Sales Charge Reductions and Waivers". In addition, certain intermediaries may provide for different sales charge discounts, which are described in Appendix A to this prospectus, entitled "Intermediary-Specific Charge Reductions and Waivers".

Class C Shares

You can buy Class C shares at NAV. Class C shares are subject to a 12b-1 fee of 1.00% of the respective Fund's average daily net assets, payable to the Advisor or selected dealers. Because Class C shares pay a higher 12b-1 fee than Class A shares, Class C shares have higher ongoing expenses than Class A shares.

Class I Shares

Sales of Class I shares are not subject to a front-end sales charge. Each Fund except the AlphaCentric Income Opportunities Fund has adopted a 12b-1 plan for Class I Shares pursuant to which the Class is subject to a 12b-1 fee of 0.25% of its average daily net assets. The 12b-1 plan has not been implemented for Class I shares of these Funds and there are no plans to do so. The AlphaCentric Income Opportunities Fund has not adopted a 12b-1 plan for Class I Shares. Availability of Class I shares is subject to agreement between the distributor and financial intermediary. Class I Shares may also be available on certain brokerage platforms. An investor transacting in Class I Shares through a broker acting as an agent for the investor may be required to pay a commission and/or other forms of compensation to the broker.

Distribution Plans

Each Fund has adopted distribution and service plans under Rule 12b-1 of the 1940 Act ("Plan") that allows the Fund to pay distribution and/or service fees in connection with the distribution of its Class A and Class C shares and for services provided to shareholders. Each Fund except the AlphaCentric Income Opportunities Fund has also adopted a Plan that allows the Fund to pay distributions and/or service fees in connection with the distribution of Class I Shares and for services provided to shareholders. Because these fees are paid out of Fund assets on an ongoing basis, over time these fees will increase the cost of your investment and may cost you more than paying other types of sales charges.

Class A Shares - Under the Funds' Plan related to the Class A Shares, each Fund may pay an annual fee of up to 0.50% of the average daily net assets of the respective Fund's Class A Shares (the "Class A 12b 1 Fee") for shareholder services and distribution related expenses. Each Fund is currently paying a Class A 12b-1 Fee of 0.25% of its average daily net assets. If authorized by the Board and upon notice to shareholders, the Fund may increase the percentage paid under the Plan up to the Class A 12b-1 Fee amount. All or a portion of the distribution and services fees may be paid to your financial advisor for providing ongoing services to you.

Class C Shares - Under the Funds' Plan related to the Class C Shares, each Fund may pay an annual fee of up to 1.00% of the average daily net assets of the respective Fund's Class C Shares. All or a portion of the distribution and services fees may be paid to your financial advisor for providing ongoing service to you.

Class I Shares - Under the Funds' Plans related to the Class I Shares, each Fund except the AlphaCentric Income Opportunities Fund pays an annual fee of 0.25% of the average daily net assets of the respective Fund's Class I Shares. No Fund is currently paying 12b-1 fees, and there are no plans to impose these fees.

Opening an Account

You may purchase shares directly through the Funds' transfer agent or through a brokerage firm or other financial institution that has agreed to sell Fund shares. If you purchase shares through a brokerage firm or other financial institution, you may be charged a fee by the firm or institution.

If you are investing in a Fund for the first time through the Fund's transfer agent, you need to establish an account with the Fund. Accounts may be opened by mailing a completed Shareholder Account Application along with payment (in the form of a check or wire transfer) to the Fund to the appropriate address below. Shareholder Account Applications may be obtained on the Funds' website at www.alphacentricfunds.com or by calling 844-223-8637.

Be sure to sign up for all the account options that you plan to take advantage of. For example, if you would like to be able to redeem you shares by telephone, you should select this option on your Shareholder Account Application. Doing so when you open your account means that you will not need to complete additional paperwork later.

Send the completed Shareholder Account Application and payment to the appropriate Fund to the following address:

Regular Mail

Express/Overnight Mail

AlphaCentric Funds

c/o Ultimus Fund Solutions, LLC P.O. Box 541150 Omaha, Nebraska 68154 AlphaCentric Funds c/o Ultimus Fund Solutions, LLC 4221 North 203rd Street, Suite 100 Elkhorn, Nebraska 68022-3474

All purchases must be made in U.S. dollars and checks must be drawn on U.S. banks. No cash, credit cards or third-party checks will be accepted. A \$20 fee will be charged against your account for any payment check returned to the transfer agent or for any incomplete

electronic funds transfer, or for insufficient funds, stop payment, closed account or other reasons. If a check does not clear your bank or a Fund is unable to debit your predesignated bank account on the day of purchase, the Fund reserves the right to cancel the purchase. If your purchase is canceled, you will be responsible for any losses or fees imposed by your bank and losses that may be incurred as a result of a decline in the value of the canceled purchase. Your investment in a Fund should be intended to serve as a long-term investment vehicle. The Funds are not designed to provide you with a means of speculating on the short-term fluctuations in the stock market. Each Fund reserves the right to reject any purchase request that it regards as disruptive to the efficient management of the Fund, which includes investors with a history of excessive trading. Each Fund also reserves the right to stop offering shares at any time.

If you choose to pay by wire, you must call the Funds' transfer agent, at 1-844-ACFUNDS (1-844-223-8637) to obtain instructions on how to set up your account and to obtain an account number and wire instructions.

Wire orders will be accepted only on a day on which the Funds, custodian and transfer agent are open for business. A wire purchase will not be considered made until the wired money and purchase order are received by the Funds. Any delays that may occur in wiring money, including delays that may occur in processing by the banks, are not the responsibility of the Funds or the transfer agent. The Funds presently do not charge a fee for the receipt of wired funds, but the Funds may charge shareholders for this service in the future.

To help the government fight the funding of terrorism and money laundering activities, federal law requires all financial institutions to obtain, verify, and record information that identifies each person who opens an account. This means that when you open an account, we will ask for your name, address, date of birth, and other information that will allow us to identify you. We may also ask for other identifying documents or information, and may take additional steps to verify your identity. We may not be able to open your account or complete a transaction for you until we are able to verify your identity.

Minimum Purchase Amount

The minimum initial investment in all share classes is \$2,500 for a regular account, \$2,500 for an IRA account, or \$100 for an automatic investment plan account. The minimum subsequent investment for each class of shares in a Fund is \$100 for all accounts. The Funds reserve the right to change the amount of these minimums from time to time or to waive them in whole or in part for certain accounts. Investment minimums may be higher or lower for investors purchasing shares through a brokerage firm or other financial institution. To the extent investments of individual investors are aggregated into an omnibus account established by an investment advisor, broker or other intermediary, the account minimums apply to the omnibus account, not to the account of the individual investor.

Automatic Investment Plan

You may open an automatic investment plan account with a \$100 initial purchase and a \$100 monthly investment. If you have an existing account that does not include the automatic investment plan, you can contact the Funds' transfer agent to establish an automatic investment plan. The automatic investment plan provides a convenient method to have monies deducted directly from your bank account for investment in the Funds. You may authorize the automatic withdrawal of funds from your bank account for a minimum amount of \$100. The Funds may alter, modify or terminate this plan at any time. To begin participating in this plan, please complete the Automatic Investment Plan Section found on the application or contact the Funds at 1-844-ACFUNDS (1-844-223-8637).

Additional Investments

The minimum subsequent investment in the Funds is \$100. You may purchase additional shares of a Fund by check, wire, or ACH (Automated Clearing House) debit of your bank account of record. Payment for shares purchased online may be made only through an ACH debit of your bank account of record. Only bank accounts held at domestic financial institutions that are ACH members can be used for transactions with the Fund. ACH payments will not be accepted for initial purchases except those made online. Your bank wire should be sent as outlined above. You also may purchase Fund shares by making automatic periodic investments from your bank account. To use this feature, select the automatic investment option in the account application and provide the necessary information about the bank account from which your investments will be made. You may revoke your election to make automatic investments by calling 1-844-ACFUNDS (1-844-223-8637) or by writing to the Fund at:

AlphaCentric Funds c/o Ultimus Fund Solutions, LLC P.O. Box 541150 Omaha, Nebraska 68154

Other Purchase Information

Each Fund may limit the amount of purchases and refuse to sell to any person. If your wire does not clear, you will be responsible for any loss incurred by the Fund. If you are already a shareholder, each Fund can redeem shares from any identically registered account in the Fund as reimbursement for any loss incurred. You may be prohibited or restricted from making future purchases in the Funds.

Each Fund has authorized certain broker-dealers and other financial institutions (including their designated intermediaries) to accept on its behalf purchase and sell orders. These broker-dealers and financial institutions may charge a fee for their services. A Fund is deemed to have received an order when the authorized person or designee receives the order, and the order is processed at the NAV next calculated thereafter. It is the responsibility of the broker-dealer or other financial institution to transmit orders promptly to the Funds' transfer agent.

Market Timing

The Funds discourage market timing. Market timing is an investment strategy using frequent purchases, redemptions and/or exchanges in an attempt to profit from short term market movements. To the extent that a Fund significantly invests in small or mid-capitalization equity securities or derivative investments, because these securities are often infrequently traded, investors may seek to trade Fund shares in an effort to benefit from their understanding of the value of these securities (referred to as price arbitrage). Market timing may result in dilution of the value of Fund shares held by long term shareholders, disrupt portfolio management and increase Fund expenses for all shareholders. The Board has adopted a policy directing the Funds to reject any purchase order with respect to one investor, a related group of investors or their agent(s), where it detects a pattern of purchases and sales of a Fund that indicates market timing or trading that it determines is abusive. This policy applies uniformly to all Fund shareholders. While the Funds attempt to deter market timing, there is no assurance that they will be able to identify and eliminate all market timers. For example, certain accounts called "omnibus accounts" include multiple shareholders. Omnibus accounts typically provide each Fund with a net purchase or redemption request on any given day where purchasers of Fund shares and redeemers of Fund shares are netted against one another and the identities of individual purchasers and redeemers whose orders are aggregated are not known by the Fund. The netting effect often makes it more difficult for the Funds to detect market timing, and there can be no assurance that the Funds will be able to do so.

HOW TO REDEEM SHARES

You may redeem your shares on any business day. Redemption orders received in good order by the Funds' transfer agent or by a brokerage firm or other financial institution that sells Fund shares, authorized to accept redemption orders on the Funds' behalf, before 4:00 p.m. ET (or before the NYSE closes if the NYSE closes before 4:00 p.m. ET) will be effective at that day's NAV.

Shares of the Funds may be redeemed by mail, telephone or online. Redemptions will be paid by check, wire or ACH transfer only to the address or bank account of record. Only bank accounts held at domestic financial institutions that are ACH members can be used for transactions with the Funds.

The Funds typically expect that it will take up to seven calendar days following the receipt of your redemption request to pay out redemption proceeds by check or electronic transfer. The Funds' transfer agent imposes a \$15 fee for each wire redemption and deducts the fee directly from your account. Your bank may also impose a fee for the incoming wire. If you own an IRA or other retirement plan, you must indicate on your redemption request whether the Fund should withhold federal income tax. Unless you elect in your redemption request that you do not want to have federal tax withheld, the redemption will be subject to withholding.

The Funds typically expect to pay redemptions from cash, cash equivalents, proceeds from the sale of Fund shares, any lines of credit, and then from the sale of portfolio securities. These redemption payment methods will be used in regular and stressed market conditions.

Shares of the Funds may be redeemed by mail, telephone or online. Redemptions will be paid by check, wire or ACH transfer only to the address or bank account of record. Only bank accounts held at domestic financial institutions that are ACH members can be used for transactions with the Funds. Shares of the Funds may be redeemed by mail or telephone. You may receive redemption payments in the form of a check or federal wire transfer, subject to any applicable redemption fee.

By Mail. You may redeem any part of your account in a Fund at no charge by mail. Your request, in good order, should be addressed to:

Regular Mail

Express/Overnight Mail

AlphaCentric Funds

c/o Ultimus Fund Solutions, LLC P.O. Box 541150 Omaha, Nebraska 68154 AlphaCentric Funds

c/o Ultimus Fund Solutions, LLC 4221 North 203rd Street, Suite 100 Elkhorn, Nebraska 68022-3474

"Good order" means your request for redemption must:

- Include the Fund name and account number;
- Include the account name(s) and address;

- State the dollar amount or number of shares you wish to redeem; and
- Be signed by all registered share owner(s) in the exact name(s) and any special capacity in which they are registered.

The Funds may require that the signatures be guaranteed. A medallion signature guarantee assures that a signature is genuine and protects you from unauthorized transfers. You may need your signature guaranteed if:

- you request the redemption check be mailed to an address other than the address of record;
- if you request the redemption check be mailed to a mailing address that has been changed within 30 days of the redemption request;
- if you request that the redemption be sent electronically to a bank account other than bank account on record;
- if the redemption request is in the amount of \$100,000 or more; or
- in other circumstances such as to prevent an unauthorized account transfer or redemption.

You can obtain a signature guarantee from most banks and securities dealers, but not from a notary public. For joint accounts, both signatures must be guaranteed. Please call the transfer agent at 1-844-ACFUNDS (1-844-223-8637) if you have questions. At the discretion of the Funds, you may be required to furnish additional legal documents to insure proper authorization.

By Telephone. You may redeem any part of your account in a Fund by calling the transfer agent at 1-844-ACFUNDS (1-844-223-8637). You must first complete the Optional Telephone Redemption and Exchange section of the investment application to institute this option. The Funds, the transfer agent and the custodian are not liable for following redemption instructions communicated by telephone to the extent that they reasonably believe the telephone instructions to be genuine. However, if they do not employ reasonable procedures to confirm that telephone instructions are genuine, they may be liable for any losses due to unauthorized or fraudulent instructions. Procedures employed may include recording telephone instructions and requiring a form of personal identification from the caller.

The Funds may terminate the telephone redemption procedures at any time. During periods of extreme market activity it is possible that shareholders may encounter some difficulty in telephoning the Funds, although neither the Funds nor the transfer agent have ever experienced difficulties in receiving or responding to telephone requests for redemptions or exchanges in a timely fashion. If you are unable to reach the Funds by telephone, you may request a redemption or exchange by mail. If redeeming from an IRA account, you will be asked about tax withholding.

Systematic Withdrawal Plan. You may participate in the Funds' Systematic Withdrawal Plan, an investment plan that automatically moves money to your bank account from a Fund through the use of electronic funds transfers. You may elect to make subsequent withdrawals by transfer of a minimum of \$100 on specified days of each month into your established bank account. Please contact the Funds at 1-844-ACFUNDS (1-844-223-8637) for more information about the Funds' Systematic Withdrawal Plan.

Redemptions in Kind: The Funds reserve the right to honor requests for redemption or repurchase orders by making payment in whole or in part in readily marketable securities ("redemption in kind") if the amount is greater than the lesser of \$250,000 or 1% of a Fund's assets. The securities will be chosen by a Fund and valued under a Fund's NAV procedures. A shareholder will be exposed to market risk until these securities are converted to cash and may incur transaction expenses in converting these securities to cash. However, the Board has determined that, until otherwise approved by the Board, all redemptions in a Fund be made in cash only. If the Board determines to allow the Funds to redeem in kind in the future, the Funds will provide shareholders with notice of such change to the redemption policy.

Additional Information. If you are not certain of the requirements for redemption please call the transfer agent at 1-844-ACFUNDS (1-844-223-8637). Redemptions specifying a certain date or share price cannot be accepted and will be returned. You may be assessed a fee if a Fund incurs bank charges because you request that the Fund re-issue a redemption check. Also, when the NYSE is closed (or when trading is restricted) for any reason other than its customary weekend or holiday closing or under any emergency circumstances, as determined by the Securities and Exchange Commission, the Funds may suspend redemptions or postpone payment dates.

Because each Fund incurs certain fixed costs in maintaining shareholder accounts, a Fund may require you to redeem all of your shares in the Fund on 30 days written notice if the value of your shares in the Fund is less than \$2,500 due to redemption, or such other minimum amount as the Fund may determine from time to time. You may increase the value of your shares in a Fund to the minimum amount within the 30-day period. All shares of a Fund are also subject to involuntary redemption if the Board determines

to liquidate the Fund. An involuntary redemption will create a capital gain or a capital loss, which may have tax consequences about which you should consult your tax advisor.

Online Transactions

To establish online transaction privileges, you must enroll through the website at www.alphacentricfunds.com. You automatically have the ability to establish online transaction privileges unless you decline the privileges on your Shareholder Account Application or IRA Application. You will be required to enter into a user's agreement through the website in order to enroll in these privileges. To purchase shares online, you must also have ACH instructions on your account. Redemption proceeds may be sent to you by check to the address or record, or if your account has existing bank information, by wire or ACH. Only bank accounts held at domestic financial institutions that are ACH members can be used for transactions through the Fund's' website. Transactions through the website are subject to the same minimums and maximums as other transaction methods. Online transactions are subject to the same purchase minimums and maximums as other purchase methods. However, the maximum online redemption amount is \$100,000.

You should be aware that the internet is an unsecured, unstable, unregulated and unpredictable environment. Your ability to perform online transactions is dependent upon the internet and equipment, software, systems, data and services provided by various vendors and third parties. While the Funds and their service providers have established certain security procedures, the Funds, their distributor and their transfer agent cannot assure you that trading information will be completely secure. There may also be delays, malfunctions, or other inconveniences generally associated with this medium. There also may be times when the website is unavailable for Fund transactions or other purposes. Should this happen, you should consider purchasing or redeeming shares by another method. Neither the Funds nor their transfer agent, distributor or Advisor will be liable for any such delays or malfunctions or unauthorized interception or access to communications or account information

Exchange Privilege

You may exchange shares of a particular class of a Fund only for shares of the same class of another Fund in the AlphaCentric Family of Funds (including AlphaCentric Funds offered by a separate prospectus), given that the accounts have the same registration provided the accounts have the same registration information and are the same type of account. For example, you can exchange Class A shares of the AlphaCentric Income Opportunities Fund for Class A shares of the AlphaCentric Premium Opportunity Fund. Shares of the Fund selected for exchange must be available for sale in your state of residence. You must meet the minimum purchase requirements for the Fund you purchase by exchange. For tax purposes, exchanges of shares involve a sale of shares of the Fund you own and a purchase of the shares of the other Fund, which may result in a capital gain or loss. In order to exchange shares of a Fund on a particular day, the Fund or its designated agent must receive your request before the close of regular trading on the NYSE (normally 4:00 p.m. ET) that day. Exchanges are made at the NAV determined after the order is considered received. You will not be charged the upfront sales charge or the CDSC on exchanges of Class A shares.

Shareholders of a Fund may elect on a voluntary basis to convert their shares in one class of the Fund into shares of a different class of the same Fund, subject to satisfying the eligibility requirements for investment in the new share class.

Shares held through a financial intermediary offering different programs and fee structures that has an agreement with the Advisor or the Funds' distributor may be converted by the financial intermediary, without notice, to another share class of the Funds, including share classes with a higher expense ratio than the original share class, if such conversion is consistent with the fee-based or wrap fee program's policies.

An investor may directly or through his or her financial intermediary contact the Funds to request a voluntary conversion between share classes of the same Fund as described above. You may be required to provide sufficient information to establish eligibility to convert to the new share class.

Class C shares convert automatically to Class A shares after ten years (unless otherwise specified by your financial intermediary), provided that the financial intermediary through which you purchased Class C shares has records verifying that the Class C shares have been held for at least ten years. Class A shares are available for purchase by persons in your state or territory of residence and the shares are not subject to a CDSC. Under the Funds' Plan related to Class A shares, each Fund may pay an annual fee of up to 0.50% of the average daily net assets of its Class A shares (the "Class A 12b-1 Fee") for shareholder services and distribution related expenses (Class C shares presently pay a 1.00% 12b-1 fee). Each Fund is currently paying a Class A 12b-1 Fee of 0.25% of its average daily net assets. If authorized by the Board and upon notice to the shareholders, a Fund may increase the percentage paid under the 12b-1 Plan up to the Class A 12b-1 Fee amount. Because these fees are paid out of each Fund's assets on an on-going basis, over time these fees will increase the cost of your investment and may cost you more than paying other types of sales charges. You should consult your financial representative for more information about eligibility for Class C share conversion.

All permissible conversions will be made on the basis of the relevant NAVs of the two classes without the imposition of any front-end sales load. A share conversion within a Fund will not result in a capital gain or loss for federal income tax purposes. The Funds may change, suspend or terminate this these conversion features at any time.

VALUING THE FUNDS' ASSETS

Each Fund's assets are generally valued at their market value. If market prices are not available or, in the Advisor's opinion, market prices do not reflect fair value, or if an event occurs after the close of trading on the domestic or foreign exchange or market on which the security is principally traded (but prior to the time the NAV is calculated) that materially effects fair value, the Advisor will value the Funds' assets at their fair value according to policies approved by the Board. For example, if trading in a portfolio security is halted and does not resume before the Fund calculates its NAV, the Advisor may need to price the security using the Fund's fair value pricing guidelines. In these cases, the Funds' NAV will reflect certain portfolio securities' fair value rather than their market price. Fair value pricing involves subjective judgments and it is possible that the fair value determined for a security is materially different than the value that could be realized upon the sale of that security. The fair value prices can differ from market prices when they become available or when a price becomes available. Without a fair value price, short term traders could take advantage of the arbitrage opportunity and dilute the NAV of long-term investors. Securities trading on overseas markets present time zone arbitrage opportunities when events effecting portfolio security values occur after the close of the overseas market, bur prior to the close of the U.S. market. Fair valuation of a Fund's securities can serve to reduce arbitrage opportunities available to short term traders, but there is no assurance that fair value pricing policies will prevent dilution of a Fund's NAV by short term traders. The Funds may use pricing services to determine market value. The NAV for a Fund investing in other investment companies is calculated based upon the NAV of the underlying investment companies in its portfolio, and the prospectuses of those companies explain the circumstances under which they will use fair value pricing and the effects of using fair value pricing. Because the Funds may invest in securities primarily listed on foreign exchanges, and these exchanges may trade on weekends or other days when the Funds do not price its shares, the value of some of the Funds' portfolio securities may change on days when you may not be able to buy or sell Fund shares.

DIVIDENDS, DISTRIBUTIONS AND TAXES

Dividends and Distributions

Each Fund typically distributes substantially all of its net investment income in the form of dividends and taxable capital gains to its shareholders. These distributions are automatically reinvested in the applicable Fund unless you request cash distributions on your application or through a written request to the Fund. Each Fund expects that its distributions will consist of both capital gains and dividend income. The AlphaCentric Robotics and Automation Fund, the AlphaCentric Premium Opportunity Fund, the AlphaCentric Symmetry Strategy Fund and the AlphaCentric LifeSci Healthcare Fund intend to make annual dividend distributions. The AlphaCentric Income Opportunities Fund and the AlphaCentric SWBC Municipal Opportunities Fund intend to make monthly dividend distributions. Each Fund may make distributions of its net realized capital gains (after any reductions for capital loss carry forwards) annually.

Please refer to the sub-heading "Distribution Policy and Goals" under the section headings "Additional Information About the Fund's Principal Investment Strategies and Related Risks – Principal Investment Strategies – AlphaCentric Income Opportunities Fund" and "Additional Information About the Fund's Principal Investment Strategies and Related Risks – Principal Investment Risks" for a detailed description of the AlphaCentric Income Opportunities Fund's distribution policy and tax consequences.

Taxes

Selling or exchanging shares of a Fund are taxable events that may be subject to federal income tax. Depending on the purchase price and the sale or exchange price, you may have a gain or a loss on any shares sold or exchanged. Generally, receiving income or capital gain distributions (whether reinvested or taken in cash) are taxable events. These distributions are taxable as ordinary income or capital gains, which may be taxable at different rates depending on how long a Fund has held an asset. However, AlphaCentric SWBC Municipal Opportunities Fund intends to make dividend distributions that will be exempt from federal income tax, but all or a portion of these distributions may be subject to the federal alternative minimum tax as well as state and local taxes. AlphaCentric SWBC Municipal Opportunities Fund expects that some dividend and capital gain distributions will be subject to federal income tax.

Any tax liabilities generated by your transactions or by receiving distributions are your responsibility. You may want to avoid making a substantial investment when a Fund is about to make a taxable distribution because you would be responsible for any taxes on the distribution regardless of how long you have owned your shares. A Fund may produce capital gains even if it does not have income to distribute and performance has been poor.

Early each year, the Funds will mail to you a statement setting forth the federal income tax information for all distributions made during the previous year. If you do not provide your taxpayer identification number, your account will be subject to backup withholding.

The Funds must report to the IRS and furnish to shareholders the cost basis information for shares purchased and sold. Each Fund uses average cost as its standing (default) tax lot identification method for all shareholders, which means this method is used to determine which specific shares are deemed to be sold when there are multiple purchases on different dates at differing NAVs, and the entire position is not sold at one time. Shareholders may, however, choose a method other than the Fund's standing method at the time of their purchase or upon sale of covered shares. Shareholders should consult their tax advisors to determine the best IRS-accepted cost basis method for their tax situation and to obtain more information about how cost basis reporting applies to them. Shareholders also should carefully review the cost basis information provided to them by a Fund and make any additional basis, holding period or other adjustments that are required when reporting these amounts on their federal income tax returns.

The tax considerations related to taxable events described in this section do not apply to tax-deferred accounts or other non-taxable entities. Because each investor's tax circumstances are unique, please consult with your tax advisor about your investment.

MANAGEMENT OF THE FUNDS

Advisor

AlphaCentric Advisors LLC, a Delaware limited liability company located at 53 Palmeras St. Suite 601, San Juan, PR 00901 serves as Advisor to the Funds. The Advisor was formed in February 2014. Management of the Funds is currently its primary business. The Advisor is under common control with Catalyst Capital Advisors LLC and Rational Advisors, Inc, the investment advisers of other funds in the same group of investment companies also known as a "Fund Complex". Information regarding the funds in the Fund Complex can be found at http://intelligentaltfunds.com. MFund Services, LLC, an affiliate of the Advisor, provides the Funds with management, legal administrative and compliance services. Under the terms of the management agreement, AlphaCentric Advisors LLC is responsible for formulating the Funds' investment policies, making ongoing investment decisions and engaging in portfolio transactions.

Sub-Advisor: AlphaCentric Income Opportunities Fund

Garrison Point Capital, LLC ("Garrison Point"), located at 2033 N Main Street, Suite 1050, Walnut Creek, CA 94596, serves as investment sub-advisor to the Fund. Garrison Point was founded in 2012 and, in addition to serving as investment sub-advisor to the Fund, provides investment advice to individuals, high net worth individuals, trusts and various institutions.

Subject to the oversight and approval of the Advisor, Garrison Point is responsible for making investment decisions and executing portfolio transactions for the Fund. In addition, Garrison Point is responsible for maintaining certain transaction and compliance related records of the Fund. As compensation for the sub-advisory services it provides to the Fund, the Advisor, and not the Fund, will pay Garrison Point 50% of the net management fees that the Advisor receives from the Fund.

Portfolio Managers: AlphaCentric Income Opportunities Fund

Garrett Smith and Brian Loo are jointly and primarily responsible for the day-to-day management of the Opportunities Fund's portfolio.

Garrett Smith

Garrett Smith has been a Principal and Portfolio Manager of Garrison Point since 2012. He has also been a Principal and Portfolio Manager of Garrison Point Funds, LLC since 2012. From 2008 to co-founding Garrison Point in 2012, Mr. Smith was Vice President of Barclays Capital, Inc. and, from 2006 to 2008, he was a Securitized Product Trader for Lehman Brothers, Inc. where he traded agency and non-agency mortgage-backed securities. From 1996 to 2005, Mr. Smith was an officer in the U.S. Navy. Mr. Smith received MBA and MEM degrees from Northwestern University and BS degrees from the United States Naval Academy and University of Maryland.

Brian Loo

Brian Loo has been a Portfolio Manager of Garrison Point since 2013. He has also been the Managing Director of Garrison Point Funds, LLC since 2013. Mr. Loo joined the Sub-Advisor in 2013 from The TCW Group, Inc. where he served as a Portfolio Manager in the Structured Products Group beginning in 2009. Mr. Loo began his career in the mortgage-backed securities department of TCW in 1994 and left in 1996 to co-found Metropolitan West Asset Management, a fixed income money manager, which was acquired by TCW in 1996. Mr. Loo holds his BS in Math/Applied Science with a specialization in Computing from UCLA, an MSIA from Carnegie Mellon, and is a CFA charterholder.

Sub-Advisor: AlphaCentric LifeSci Healthcare Fund

LifeSci Fund Management LLC ("LifeSci"), located at 250 West 55th Street, Suite 3401, New York, NY, 10019 serves as investment sub-advisor to the Fund's portfolio. LifeSci Fund Management was formed in 2019 and is an independent entity under common control with LifeSci Advisors, LLC, LifeSci Public Relations, LLC, LifeSci Capital LLC, LifeSci Venture Management, LLC and LifeSci Index

Partners, LLC (collectively, the "LifeSci Companies"). The LifeSci Companies are providers of strategic scientific consulting services in the areas of investor relations, public relations, corporate communications, executive search and capital markets advisory. Combining deep domain expertise in the life sciences with decades of experience in capital markets and corporate communications, LifeSci Companies seek to deliver unparalleled services to life sciences companies globally.

Subject to the oversight and approval of the Advisor, LifeSci is responsible for making investment decisions and executing portfolio transactions for the Fund. In addition, LifeSci is responsible for maintaining certain transaction and compliance related records of the Fund. As compensation for the sub-advisory services it provides to the Fund, the Advisor pays LifeSci 50% of the net management fees that the Advisor receives from the Fund.

Portfolio Managers: AlphaCentric LifeSci Healthcare Fund

Mark G. Charest, Ph.D., is primarily responsible for the day-to-day management of the Fund's portfolio.

Mark G. Charest

Dr. Charest has served as a portfolio manager of LifeSci since 2019. In 2017, he founded Phenomic Capital LLC to provide investment advice and consulting services focused on the healthcare sector. In 2019 Phenomic Capital became an affiliated majority owner of the LifeSci Fund Management. From 2015 to 2016, Mark was SVP at Tekla Capital Management, focused on public and private healthcare technology investments. Between 2012 and 2015, he was Portfolio Manager at New Leaf Venture Partners, focused on public healthcare technology investments. From 2010 to 2012, Dr. Charest was a Kauffman Fellow at Panorama Capital where he served on the board of directors of Itero Biopharmaceuticals and was a board observer at Presidio Pharmaceuticals and PowerVision. Dr. Charest is an inventor on eight drug patents. Prior to his investment career, he held an operating role in the oncology area as a Medicinal Chemistry Lab Manager at the Novartis Institutes for BioMedical Research. Dr. Charest earned his PhD in chemistry and chemical biology from Harvard University as a National Science Foundation Graduate Research Fellow, his MS in chemistry and chemical biology from Harvard University, and his BA in chemistry, with Highest Honors, from Rutgers University.

Sub-Advisor: AlphaCentric SWBC Municipal Opportunities Fund

SWBC Investment Company

SWBC Investment Company ("SWBC"), located at 9311 San Pedro Suite 600, San Antonio, Texas 78216, serves as investment sub-advisor to the municipal securities portion of the Fund's portfolio. SWBC was formed in 2007 and, in addition to serving as investment sub-advisor to the Fund, provides investment advisory services to individuals (other than high net worth individuals), high net worth individuals, banking or thrift institutions, charitable organizations and corporations.

Subject to the oversight and approval of the Advisor, SWBC is responsible for making investment decisions and executing portfolio transactions for the Fund. In addition, SWBC is responsible for maintaining certain transaction and compliance related records of the Fund. As compensation for the sub-advisory services it provides to the Fund, the Advisor will pay SWBC 40% of the net management fees that the Advisor receives from the Fund.

Mount Lucas Management LP

Mount Lucas Management LP ("Mount Lucas"), located at 405 South State Street, Newtown, Pennsylvania 18940 serves as investment sub-advisor to the overlay strategy portion of the Fund's portfolio. Mount Lucas was formed in 1986 and, in addition to serving as investment sub-advisor to the Fund, provides investment advice to institutional investors, pension plans, trusts, mutual funds and high-net-worth individuals.

Subject to the oversight and approval of the Advisor, Mount Lucas is responsible for making investment decisions and executing portfolio transactions for the Fund. In addition, Mount Lucas is responsible for maintaining certain transaction and compliance related records of the Fund. As compensation for the sub-advisory services it provides to the Fund, the Advisor will pay Mount Lucas 10% of the net management fees that the Advisor receives from the Fund.

Portfolio Managers: AlphaCentric SWBC Municipal Opportunities Fund

Roberto Roffo, Gerald L. Prior, III, David Aspell and Timothy J. Rudderow Sr. are primarily responsible for the day-to-day management of the Fund's portfolio. Mr. Roffo is the Lead Portfolio Manager.

Roberto Roffo

Roberto Roffo is the Lead Portfolio Manager of the Fund since its inception. He has over 25 years' experience as a Portfolio Manager. Prior to joining SWBC in 2020, Mr. Roffo was a Portfolio Manager for R&C Investment Advisors, LLC from December 2019 to

December 2020; the Senior Portfolio Manager, Asset Management Development and Portfolio Consultant for HJ Sims/Braintree Capital Partners from 2016 to 2018; the Senior Vice President and Head of Municipal Fixed Income, Advisors Asset Management from 2013 to 2014; Managing Director/Senior Portfolio Manager of SMC Fixed Income Management where he managed mutual funds, separately managed accounts and structured products totaling \$2 billion from 2006 to 2013; Managing Director of Claymore Advisors where he managed mutual funds and separately managed accounts totaling \$1.2 billion from 2003 to 2006; Director and Portfolio Manager of Merrill Lynch Asset Management from 1992 to 2003. Mr. Roffo earned a BA degree from the University of Massachusetts.

Gerald L. Prior, III

Gerald L. Prior, III is Chief Operating Officer and Portfolio Manager of Mount Lucas Management LP and a Manager of its General Partner, MLM LLC. Mr. Prior joined the predecessor to Mount Lucas Management LP (Mount Lucas Management Corp.) in 1997. He served as portfolio manager for MLM IndexTM, for MLM SymmetryTM and for custom quantitative derivative products. Previously, he was responsible for maintaining the firm's investment technology infrastructure and for conducting extensive portfolio research using futures modelling. Mr. Prior's particular expertise is in the development, implementation, and oversight of the firm's proprietary models, and their execution through the trading operation. Mr. Prior graduated cum laude in 1997 from Villanova University with a B.S. in Mathematics.

David Aspell

David Aspell, Portfolio Manager, joined Mount Lucas in 2011 as the firm's Chief Risk Officer. Prior to joining Mount Lucas, Mr. Aspell spent approximately 6 years at Man Group as a Senior Risk Manager, working in London, New York, and Chicago. Mr. Aspell holds a Masters degree from Nottingham University.

Timothy J. Rudderow, Sr.

Timothy J. Rudderow Sr., is the Chief Executive and Chief Investment Officer of Mount Lucas Management LP and a Manager of its General Partner, MLM LLC. Mr. Rudderow helped to establish Mount Lucas Management Corporation in 1986. Prior to the mergers that took place in October 1999, Mr. Rudderow was also a principal of Little Brook Corporation in New Jersey, which he joined in 1983 as Director of Research and Development, and of CA Partners, Inc., a company he helped form in 1990. From 1984 to 2000, he was registered as a Commodity Trading Advisor in his own name. Prior to joining Little Brook, Mr. Rudderow was employed by Commodities Corporation with responsibilities for the design and management of technical trading systems. Before joining Commodities Corporation, Mr. Rudderow taught Economics at Drexel University. Mr. Rudderow received a B.A. in Mathematics from Rutgers University in 1977 and an M.B.A. in Management Analysis from Drexel University in 1979.

Portfolio Manager: AlphaCentric Premium Opportunity Fund

Russell Kellites is primarily responsible for the day-to-day management of the Fund's portfolio.

Russell Kellites

Russell Kellites has been the portfolio manager of the Fund since its inception in 2016. He has been a portfolio manager at the Advisor since 2016 and has served as Managing Director of Theta Capital Partners since 2008. Prior to joining Theta Capital Partners, Mr. Kellites' employment included Goldman Sachs & Co where he was an Associate and Merrill Lynch & Co where he was a Vice President. Mr. Kellites attended Columbia University where he received a BS in computer science (*cum laude*), matriculated in the MS computer science program, with a focus in artificial intelligence, and received an MBA.

Sub-Advisor: AlphaCentric Robotics and Automation Fund

Contego Capital Group, Inc, ("Contego"), located at 7400 Metro Blvd, Edina, Minnesota 55439, serves as investment sub-advisor to the Fund. Contego was formed in 2011 and, in addition to serving as investment sub-advisor to the Fund, provides investment advice to individuals, high net worth individuals and pension and profit-sharing plans.

Subject to the oversight and approval of the Advisor, Contego is responsible for making investment decisions and executing portfolio transactions for the Fund. In addition, Contego is responsible for maintaining certain transaction and compliance related records of the Fund. As compensation for the sub-advisory services it provides to the Fund, the Advisor will pay Contego 50% of the net management fees that the Advisor receives from the Fund.

Portfolio Manager: AlphaCentric Robotics and Automation Fund

Brian Gahsman is primarily responsible for the day-to-day management of the Fund's portfolio.

Brian Gahsman

Brian Gahsman, Chief Investment Officer of Contego, has been the portfolio manager of the Fund since the Fund's inception. Mr. Gahsman was portfolio manager of Pacific View's Global Innovations Team from 2017 through November 30, 2018. Mr. Gahsman was a founder and the Chief Investment Officer of Gahsman Branton, LLC from its inception in 2016 to its merger with Pacific View in 2017. Prior thereto, Mr. Gahsman was employed by The Leuthold Group as an Operations Research Analyst/Institutional Trader

(2008 to 2013), and as a Portfolio Manager (2013-2015). Mr. Gahsman graduated with a Bachelor of Business Administration in Finance from the Haworth College of Business at Western Michigan University.

Sub-Advisor: AlphaCentric Symmetry Strategy Fund

Mount Lucas Management LP ("Mount Lucas"), located at 405 South State Street, Newtown, Pennsylvania 18940 serves as investment sub-advisor to the Fund's portfolio. Mount Lucas was formed in 1986 and, in addition to serving as investment sub-advisor to the Fund, provides investment advice to institutional investors, pension plans, trusts, mutual funds and high-net-worth individuals.

Subject to the oversight and approval of the Advisor, Mount Lucas is responsible for making investment decisions and executing portfolio transactions for the Fund. In addition, Mount Lucas is responsible for maintaining certain transaction and compliance related records of the Fund. As compensation for the sub-advisory services the Sub-Advisors provide to the Fund, the Advisor pays Mount Lucas 100% of the net advisory fees paid to the Advisor on assets received by the Fund in connection with the reorganization of the Predecessor Fund and 50% of the net advisory fees earned by the Advisor from the Fund on all other Fund assets.

Portfolio Managers: AlphaCentric Symmetry Strategy Fund

Gerald L. Prior, III, David Aspell, and Timothy J. Rudderow Sr. are jointly and primarily responsible for the day-to-day management of the Fund's portfolio.

Gerald L. Prior, III

Gerald L. Prior, III is Chief Operating Officer and Portfolio Manager of Mount Lucas Management LP and a Manager of its General Partner, MLM LLC. Mr. Prior joined the predecessor to Mount Lucas Management LP (Mount Lucas Management Corp.) in 1997. He served as portfolio manager for MLM IndexTM, for MLM SymmetryTM and for custom quantitative derivative products. Previously, he was responsible for maintaining the firm's investment technology infrastructure and for conducting extensive portfolio research using futures modelling. Mr. Prior's particular expertise is in the development, implementation, and oversight of the firm's proprietary models, and their execution through the trading operation. Mr. Prior graduated cum laude in 1997 from Villanova University with a B.S. in Mathematics.

David Aspell

David Aspell, Portfolio Manager, joined Mount Lucas in 2011 as the firm's Chief Risk Officer. Prior to joining Mount Lucas, Mr. Aspell spent approximately 6 years at Man Group as a Senior Risk Manager, working in London, New York, and Chicago. Mr. Aspell holds a Masters degree from Nottingham University.

Timothy J. Rudderow, Sr.

Timothy J. Rudderow Sr., is the Chief Executive and Chief Investment Officer of Mount Lucas Management LP and a Manager of its General Partner, MLM LLC. Mr. Rudderow helped to establish Mount Lucas Management Corporation in 1986. Prior to the mergers that took place in October 1999, Mr. Rudderow was also a principal of Little Brook Corporation in New Jersey, which he joined in 1983 as Director of Research and Development, and of CA Partners, Inc., a company he helped form in 1990. From 1984 to 2000, he was registered as a Commodity Trading Advisor in his own name. Prior to joining Little Brook, Mr. Rudderow was employed by Commodities Corporation with responsibilities for the design and management of technical trading systems. Before joining Commodities Corporation, Mr. Rudderow taught Economics at Drexel University. Mr. Rudderow received a B.A. in Mathematics from Rutgers University in 1977 and an M.B.A. in Management Analysis from Drexel University in 1979. Mr. Rudderow was born in 1955

The SAI provides additional information about each portfolio manager's compensation, other accounts managed and ownership of securities in the Funds.

Advisory Fees

Each Fund is authorized to pay the Advisor an annual fee based on its average daily net assets. The management fee is paid monthly. The Advisor has contractually agreed to waive fees and/or reimburse expenses, but only to the extent necessary to maintain each Fund's total annual operating expenses (excluding brokerage costs; underlying fund expenses; borrowing costs, such as (a) interest and (b) dividends on securities sold short; taxes; and extraordinary expenses) such as regulatory inquiry and litigation expenses) at a certain level through July 31, 2024. Fee waivers and expense reimbursements are subject to possible recoupment from each Fund in future years on a rolling three-year basis (within the three years after the fees have been waived or reimbursed) if such recoupment can be achieved within the lesser of the expense limitation in place at the time of waiver/reimbursement and the expense limitation in place at the time of recapture. so long as such recoupment does not cause the Fund's expense ratio (after the repayment is taken into account) to exceed either: (i) the Fund's expense limitation at the time such expenses were waived or (ii) the Fund's current expense limitation at the time of recoupment.

The following table describes (i) the contractual management fee, (ii) the management fees, after waivers, as a percentage of each Fund's average net assets, received by the Adviser for the Fund's most recent fiscal year and (iii) the expense limitation for each Fund.

	Contractual Management Fee	Net Management Fee Received	Expense Limitation*
AlphaCentric Income Opportunities	1.50%**	1.23%	Class A - 1.74%
Fund			Class C – 2.49%
			Class I – 1.49%
AlphaCentric LifeSci Healthcare Fund	1.25%	0.90%	Class A – 1.65%
			Class C – 2.40%
			Class I – 1.40%
AlphaCentric SWBC Municipal	1.00%	0%	Class A - 1.50%
Opportunities Fund			Class C – 2.25%
			Class I – 1.25%
AlphaCentric Premium Opportunity	1.75%	1.62%	Class A – 2.24%
Fund			Class C – 2.99%
			Class I – 1.99%
AlphaCentric Robotics and Automation	1.25%	0.59%	Class A - 1.65%
Fund			Class C – 2.40%
			Class I – 1.40%
AlphaCentric Symmetry Strategy Fund	1.35%	1.25%	Class A – 1.85%
			Class C – 2.60%
			Class I – 1.60%

^{*} Fee waivers and expense reimbursements are subject to possible recoupment by the Advisor from the Fund in future years on a rolling three-year basis (within the three years after the fees have been waived or reimbursed) if such recoupment can be achieved within the lesser of the expense limitation in place at the time of waiver/reimbursement and the expense limitation in place at the time of recapture so long as such recoupment does not cause the Fund's expense ratio (after the repayment is taken into account) to exceed both: (i) the Fund's expense limitation at the time such expenses were waived and (ii) the Fund's current expense limitation at the time of recoupment.

The Funds may directly enter into agreements with financial intermediaries (which may include banks, brokers, securities dealers and other industry professionals) pursuant to which a Fund will pay the financial intermediary for services such as networking or sub-transfer agency, including the maintenance of "street name" or omnibus accounts and related sub-accounting, record-keeping and administrative services provided to such accounts. Each Fund, through its rule 12b-1 distribution plan, or each Fund's respective Advisor or Sub-Advisor (not the Fund) may also pay certain financial intermediaries a fee for providing distribution related services for each respective Fund's shareholders to the extent these institutions are allowed to do so by applicable statute, rule or regulation. Please refer to the section of the SAI entitled "Additional Compensation to Financial Intermediaries" for more information.

The discussions regarding the basis of the Board's renewal of the management agreement with the Advisor with respect to the AlphaCentric LifeSci Healthcare Fund, AlphaCentric SWBC Municipal Opportunities Fund, AlphaCentric Symmetry Strategy Fund, AlphaCentric Robotics and Automation Fund, AlphaCentric Income Opportunities Fund and AlphaCentric Premium Opportunity Fund; the sub-advisory agreement between the Advisor and Garrison Point with respect to the AlphaCentric Income Opportunities Fund; the sub-advisory agreement between the Advisor and Contego with respect to the AlphaCentric Robotics and Automation Fund; the sub-advisory agreement between the Advisor and Mount Lucas with respect to the AlphaCentric SWBC Municipal Opportunities Fund and the AlphaCentric Symmetry Strategy Fund and the sub-advisory agreement between the Advisor and SWBC with respect to the AlphaCentric SWBC Municipal Opportunities Fund are available in the Funds' annual report to shareholders dated March 31, 2023.

^{**} The contractual management fee for AlphaCentric Income Opportunities Fund is 1.30% as of April 1, 2023.

FINANCIAL HIGHLIGHTS

AlphaCentric Income Opportunities Fund

The following table is intended to help you better understand the Fund's financial performance for the past five years. Certain information reflects financial results for a single Fund share. Total return represents the rate you would have earned (or lost) on an investment in the Fund, assuming reinvestment of all dividends and distributions. This information has been audited by Cohen & Company, Ltd., an independent registered public accounting firm, whose report, along with the Fund' financial statements, is included in the annual report, which is available upon request.

Class A (IOFAX)	 ar Ended arch 31, 2023		ar Ended arch 31, 2022		ar Ended larch 31, 2021	 ar Ended arch 31, 2020	 ar Ended larch 31, 2019
Net asset value, beginning of year	\$ 11.48	\$	11.50	\$	8.15	\$ 12.28	\$ 12.23
Activity from investment operations:							
Net investment income (1)	0.22		0.13		0.19	0.46	0.56
Net realized and unrealized gain (loss) on investments	(2.52)		0.30		3.62	(4.02)	0.08
Total from investment operations	 (2.30)		0.43		3.81	 (3.56)	0.64
Less distributions from:							
Net investment income	(0.19)		(0.26)		(0.21)	(0.48)	(0.57)
Return of capital	(0.31)		(0.19)		(0.25)	(0.09)	(0.02)
Total distributions	(0.50)		(0.45)		(0.46)	(0.57)	(0.59)
Net asset value, end of year	\$ 8.68	\$	11.48	\$	11.50	\$ 8.15	\$ 12.28
Total return (2)(5)	(20.20)%		3.68%		47.64 [%]	(30.45)%	5.31%
Net assets, at end of year (000s)	\$ 44,561	\$	146,192	\$	221,961	\$ 152,646	\$ 334,481
Ratio of gross expenses to average net assets before expense reimbursement or recapture (3)(4) Ratio of net expenses to average net assets after expense	2.18% (11	1)	1.95% (10	D)	1.97% (9)	1.93% (8)	 1.92% (7)
reimbursement or recapture (4)	1.90% (11	1)	1.76% (10	D)	1.75% (9)	1.75% (8)	1.75% (7)
Ratio of net investment income to average net assets (4)(6)	2.32% (11	I)	1.09% (10	O)	1.83% (9)	3.67% (8)	4.56% (7)
Portfolio Turnover Rate (5)	0%		14%		3%	54%	33%

⁽¹⁾ Per share amounts calculated using the average shares method.

- (3) Represents the ratio of expenses to average net assets absent fee waivers and/or expense reimbursements by the manager.
- (4) Annualized for periods less than one year.
- (5) Not annualized for periods less than one year.
- (6) Recognition of net investment income (loss) is affected by the timing and declaration of dividends by the underlying investment companies in which the Fund invests.
- (7) Includes 0.01% for the year ended March 31, 2019 attributed to line of credit fees which are not subject to waiver by the manager.
- (8) Includes 0.01% for the year ended March 31, 2020 attributed to line of credit fees which are not subject to waiver by the manager.
- (9) Includes 0.01% for the year ended March 31, 2021 attributed to line of credit fees and deemed extraordinary expenses which are not subject to waiver by the manager.
- (10) Includes 0.02% for the year ended March 31, 2022 attributed to line of credit fees and deemed extraordinary expenses which are not subject to waiver by the manager.
- (11) Includes 0.16% for the year ended March 31, 2023 attributed to line of credit fees and deemed extraordinary expenses which are not subject to waiver by the manager.

⁽²⁾ Total return in the above table is historical in nature and represents the rate that the investor would have earned or lost on an investment in the Fund assuming reinvestment of dividends and capital gain distributions, if any, and does not reflect the impact of sales charges. Had the manager not waived a portion of the Fund's expenses, total returns would have been lower.

Class C (IOFCX)	 ar Ended arch 31, 2023		ar Ended arch 31, 2022	Year Ended March 31, 2021		Year Ended March 31, 2020			ar Ended arch 31, 2019
Net asset value, beginning of year	\$ 11.43	\$	11.45	\$	8.12	\$	12.24	\$	12.20
Activity from investment operations: Net investment income (1) Net realized and unrealized gain (loss)	 0.16		0.04		0.11		0.37		0.47
on investments	 (2.51)		0.30		3.61		(4.01)		0.07
Total from investment operations	(2.35)		0.34		3.72		(3.64)		0.54
Less distributions from:									
Net investment income	(0.17)		(0.21)		(0.14)		(0.41)		(0.48)
Return of capital	 (0.26)		(0.15)		(0.25)		(0.07)		(0.02)
Total distributions	(0.43)	_	(0.36)		(0.39)		(0.48)		(0.50)
Net asset value, end of year	\$ 8.65	\$	11.43	\$	11.45	\$	8.12	\$	12.24
Total return (2)(5)	(20.74)%		2.92%		46.47%		(30.98)%		4.50%
Net assets, at end of year (000s)	\$ 46,084	\$	100,794	\$	118,599	\$	87,724	\$	98,682
Ratio of gross expenses to average net assets before expense reimbursement	2.020/ (4/		2.740/ /40		2.720/ /0		2.690/ /0	`	2.699/ /7\
or recapture (3)(4) Ratio of net expenses to average net assets after expense reimbursement	2.93% (1	1)	2.71% (10	')	2.72% (9	")	2.68% (8)	2.68% (7)
or recapture (4)	2.65% (1	1)	2.51% (10)	2.50% (9	9)	2.50% (8)	2.50% (7)
Ratio of net investment income to									
average net assets (4)(6)	1.66% (1	1)	0.34% (10)	1.08% (9	9)	2.95% (8)	3.80% (7)
Portfolio Turnover Rate (5)	0%		14%		3%		54%		33%

⁽¹⁾ Per share amounts calculated using the average shares method.

- (2) Total return in the above table is historical in nature and represents the rate that the investor would have earned or lost on an investment in the Fund assuming reinvestment of dividends and capital gain distributions, if any, and does not reflect the impact of sales charges. Had the manager not waived a portion of the Fund's expenses, total returns would have been lower.
- (3) Represents the ratio of expenses to average net assets absent fee waivers and/or expense reimbursements by the manager.
- (4) Annualized for periods less than one year.
- (5) Not annualized for periods less than one year.
- (6) Recognition of net investment income (loss) is affected by the timing and declaration of dividends by the underlying investment companies in which the Fund invests.
- (7) Includes 0.01% for the year ended March 31, 2019 attributed to line of credit fees which are not subject to waiver by the manager.
- (8) Includes 0.01% for the year ended March 31, 2020 attributed to line of credit fees which are not subject to waiver by the manager.
- (9) Includes 0.01% for the year ended March 31, 2021 attributed to line of credit fees and deemed extraordinary expenses which are not subject to waiver by the manager.
- (10) Includes 0.02% for the year ended March 31, 2022 attributed to line of credit fees and deemed extraordinary expenses which are not subject to waiver by the manager.
- (11) Includes 0.16% for the year ended March 31, 2023 attributed to line of credit fees and deemed extraordinary expenses which are not subject to waiver by the manager.

Class I (IOFIX)	Year Ende March 31 2023		ear Ended larch 31, 2022	Marc	Ended h 31, 21	Marc	Ended th 31, 20	Mar	Ended ch 31, 019
Net asset value, beginning of year	\$ 11.4	9 \$	11.51	\$	8.16	\$	12.30	\$	12.25
Activity from investment operations: Net investment income (1) Net realized and unrealized gain (loss)	0.2	5	0.16		0.22		0.50		0.59
on investments	(2.5	2)	0.30		3.63		(4.03)		0.08
Total from investment operations	(2.2	7)	0.46		3.85		(3.53)		0.67
Less distributions from:					<u></u>				
Net investment income	(0.2	0)	(0.28)		(0.23)		(0.52)		(0.60)
Return of capital	(0.3	<u>3</u>)	(0.20)		(0.27)		(0.09)		(0.02)
Total distributions	(0.5	<u>3</u>)	(0.48)		(0.50)		(0.61)		(0.62)
Net asset value, end of year	\$ 8.6	9 \$	11.49	\$	11.51	\$	8.16	\$	12.30
Total return (2)(5)	(19.9	9)%	3.93%		47.94%		(30.29)%		5.56%
Net assets, at end of year (000s)	\$ 528,77	8 \$	2,189,289	\$ 3,31	15,245	\$ 1,5	15,562	\$ 2,1	69,166
Ratio of gross expenses to average net assets before expense reimbursement or recapture (3)(4)	1.9		1.70% (10)		1.72% (9)		1.68% (8)		1.68% (7)
Ratio of net expenses to average net assets after expense reimbursement		, ,	,		,		,		, ,
or recapture (4)	1.6	5% (11)	1.51% (10)		1.50% (9)		1.50% (8)		1.50% (7)
Ratio of net investment income to average net assets (4)(6)	2.5	6% (11)	1.34% (10)		2.07% (9)		3.91% (8)		4.80% (7)
Portfolio Turnover Rate (5)		0%	14%		3%		54%		33%

⁽¹⁾ Per share amounts calculated using the average shares method.

- (3) Represents the ratio of expenses to average net assets absent fee waivers and/or expense reimbursements by the manager.
- (4) Annualized for periods less than one year.
- (5) Not annualized for periods less than one year.
- (6) Recognition of net investment income (loss) is affected by the timing and declaration of dividends by the underlying investment companies in which the Fund invests.
- (7) Includes 0.01% for the year ended March 31, 2019 attributed to line of credit fees which are not subject to waiver by the manager.
- (8) Includes 0.01% for the year ended March 31, 2020 attributed to line of credit fees which are not subject to waiver by the manager.
- (9) Includes 0.01% for the year ended March 31, 2021 attributed to line of credit fees and deemed extraordinary expenses which are not subject to waiver by the manager.
- (10) Includes 0.02% for the year ended March 31, 2022 attributed to line of credit fees and deemed extraordinary expenses which are not subject to waiver by the manager.
- (11) Includes 0.16% for the year ended March 31, 2023 attributed to line of credit fees and deemed extraordinary expenses which are not subject to waiver by the manager.

⁽²⁾ Total return in the above table is historical in nature and represents the rate that the investor would have earned or lost on an investment in the Fund assuming reinvestment of dividends and capital gain distributions, if any, and does not reflect the impact of sales charges. Had the manager not waived a portion of the Fund's expenses, total returns would have been lower.

AlphaCentric LifeSci Healthcare Fund

The following table is intended to help you better understand the Fund's financial performance since its inception. Certain information reflects financial results for a single Fund share. Total return represents the rate you would have earned (or lost) on an investment in the Fund, assuming reinvestment of all dividends and distributions. This information has been audited by Cohen & Company, Ltd., an independent registered public accounting firm, whose report, along with the Fund's financial statements, is included in the annual report, which is available upon request.

Class A (LYFAX)	Ma	ır Ended ırch 31, 2023	Year Ended March 31, 2022		Ма	r Ended rch 31, 2021	Ma	od Ended rch 31, 020 (1)
Net asset value, beginning of period	\$	13.38	\$	15.56	\$	9.55	\$	10.00
Activity from investment operations: Net investment loss (2) Net realized and unrealized gain (loss) on		(0.09)		(0.21)		(0.19)		(0.04)
investments		0.44		(0.32)		6.55		(0.41)
Total from investment operations		0.35		(0.53)		6.36		(0.45)
Less distributions from:								
Net investment income				(0.07)		-		_
Net realized gains		(0.55)		(1.58)		(0.35)		
Total distributions		(0.55)		<u>(1.65</u>)		(0.35)		
Net asset value, end of period	\$	13.18	\$	13.38	\$	15.56	\$	9.55
Total return (3)(6)		3.00%		(2.74)%		66.70%		(4.50)%
Net assets, at end of period (000s)	\$	3,786	\$	1,815	\$	1,300	\$	10 (7)
Ratio of gross expenses to average net assets before expense reimbursement or recapture								
(4)(5)		2.00% (10)		2.11% (9)		2.78% (8)		24.39%
Ratio of net expenses to average net assets after expense reimbursement or recapture (5)		1.65% (10)		1.66% (9)		1.66% (8)		1.65%
Ratio of net investment loss to average net assets (5)		(0.71)% (10)		(1.46)% (9)		(1.21)% (8)		(0.48)%
Portfolio Turnover Rate (6)		142%		167%		141%		215%

⁽¹⁾ The AlphaCentric LifeSci Healthcare Fund Class A commenced operations on November 29, 2019.

- (4) Represents the ratio of expenses to average net assets absent fee waivers and/or expense reimbursements by the manager.
- (5) Annualized for periods less than one year.
- (6) Not annualized for periods less than one year.
- (7) Actual net assets, not truncated.
- (8) Includes 0.01% for the year ended March 31, 2021 attributable to extraordinary expenses which are not subject to waiver by the manager.
- (9) Includes 0.01% for the year ended March 31, 2022 attributed to line of credit fees which are not subject to waiver by the manager.
- (10) Includes 0.00% for the year ended March 31, 2023 attributed to line of credit fees which are not subject to waiver by the manager.

⁽²⁾ Per share amounts calculated using the average shares method.

⁽³⁾ Total return in the above table is historical in nature and represents the rate that the investor would have earned or lost on an investment in the Fund assuming reinvestment of dividends and capital gain distributions, if any, and does not reflect the impact of sales charges. Had the manager not waived and reimbursed a portion of the Fund's expenses, total returns would have been lower.

Class C (LYFCX)	Ma	r Ended rch 31, 2023	Ma	r Ended rch 31, 2022	Ma	r Ended rch 31, 2021	E Ma	eriod nded rch 31, 20 (1)
Net asset value, beginning of period	\$	13.31	\$	15.53	\$	9.55	\$	10.00
Activity from investment operations: Net investment loss (2)		(0.18)		(0.32)		(0.32)		(0.06)
Net realized and unrealized gain (loss) on investments		0.43		(0.32)		6.65		(0.39)
Total from investment operations Less distributions from:		0.25		(0.64)		6.33		(0.45)
Net realized gains		(0.55)		(1.58)		(0.35)		
Total distributions		(0.55)		(1.58)		(0.35)		
Net asset value, end of period	\$	13.01	\$	13.31	\$	15.53	\$	9.55
Total return (3)(6)		2.26%		(3.54)%		66.38%		(4.50)%
Net assets, at end of period (000s)	\$	709	\$	302	\$	215	\$	10 (7)
Ratio of gross expenses to average net assets before expense reimbursement or recapture (4)(5) Ratio of net expenses to average net assets after		2.75% (10)		2.86% (9)		3.53% (8)		25.14%
expense reimbursement or recapture (5)		2.40% (10)		2.41% (9)		2.41% (8)		2.40%
Ratio of net investment loss to average net assets (5)		(1.49)% (10)		(2.21)% (9)		(1.96)% (8)		(1.23)%
Portfolio Turnover Rate (6)		142%		167%		141%		215%

⁽¹⁾ The AlphaCentric LifeSci Healthcare Fund Class C commenced operations on November 29, 2019.

- (2) Per share amounts calculated using the average shares method.
- (3) Total return in the above table is historical in nature and represents the rate that the investor would have earned or lost on an investment in the Fund assuming reinvestment of dividends and capital gain distributions, if any, and does not reflect the impact of sales charges. Had the manager not waived and reimbursed a portion of the Fund's expenses, total returns would have been lower.
- (4) Represents the ratio of expenses to average net assets absent fee waivers and/or expense reimbursements by the manager.
- (5) Annualized for periods less than one year.
- (6) Not annualized for periods less than one year.
- (7) Actual net assets, not truncated.
- (8) Includes 0.01% for the year ended March 31, 2021 attributable to extraordinary expenses which are not subject to waiver by the manager.
- (9) Includes 0.01% for the year ended March 31, 2022 attributed to line of credit fees which are not subject to waiver by the manager.
- (10) Includes 0.00% for the year ended March 31, 2023 attributed to line of credit fees which are not subject to waiver by the manager.

Class I (LYFIX)	Year Ended March 31, 2023		Year Ended March 31, 2022		Ma	r Ended Irch 31, 2021	E Ma	Period Ended arch 31, 020 (1)
Net asset value, beginning of period	\$	13.42	\$	15.59	\$	9.55	\$	10.00
Activity from investment operations:								
Net investment loss (2)		(0.06)		(0.18)		(0.14)		(0.01)
Net realized and unrealized gain (loss) on investments		0.44		(0.31)		6.53		(0.44)
Total from investment operations		0.38		(0.49)		6.39		(0.45)
Less distributions from:								
Net investment income		_		(0.10)		(0.00)(7)		_
Net realized gains		(0.55)		(1.58)		(0.35)		
Total distributions		(0.55)		(1.68)		(0.35)		
Net asset value, end of period	\$	13.25	\$	13.42	\$	15.59	\$	9.55
Total return (3)(6)		3.22%		(2.47)%		67.02%		(4.50)%
Net assets, at end of period (000s)	\$	75,021	\$	29,483	\$	26,404	\$	1,601
Ratio of gross expenses to average net assets before								
expense reimbursement or recapture (4)(5)		1.75% (10)		1.86% (9)		2.53% (8)		24.14%
Ratio of net expenses to average net assets after expense								
reimbursement or recapture (5)		1.40% (10)		1.41% (9)		1.41% (8)		1.40%
Ratio of net investment loss to average net assets (5)		(0.47)% (10)		(1.21)% (9)		(0.96)% (8)		(0.23)%
Portfolio Turnover Rate (6)		142%		167%		141%		215%

⁽¹⁾ The AlphaCentric LifeSci Healthcare Fund Class I commenced operations on November 29, 2019.

- (3) Total return in the above table is historical in nature and represents the rate that the investor would have earned or lost on an investment in the Fund assuming reinvestment of dividends and capital gain distributions, if any, and does not reflect the impact of sales charges. Had the manager not waived and reimbursed a portion of the Fund's expenses, total returns would have been lower.
- (4) Represents the ratio of expenses to average net assets absent fee waivers and/or expense reimbursements by the manager.
- (5) Annualized for periods less than one year.
- (6) Not annualized for periods less than one year.
- (7) Less than \$0.01
- (8) Includes 0.01% for the year ended March 31, 2021 attributable to extraordinary expenses which are not subject to waiver by the manager.
- (9) Includes 0.01% for the year ended March 31, 2022 attributed to line of credit fees which are not subject to waiver by the manager.
- (10) Includes 0.00% for the year ended March 31, 2023 attributed to line of credit fees which are not subject to waiver by the manager.

⁽²⁾ Per share amounts calculated using the average shares method.

AlphaCentric SWBC Municipal Opportunities Fund

The following table is intended to help you better understand the Fund's financial performance since its inception. Certain information reflects financial results for a single Fund share. Total return represents the rate you would have earned (or lost) on an investment in the Fund, assuming reinvestment of all dividends and distributions. This information has been audited by Cohen & Company, Ltd., an independent registered public accounting firm, whose report, along with the Fund's financial statements, is included in the annual report, which is available upon request.

Class A (MUNAX)		r Ended rch 31, 2023	Year Ended March 31, 2022		Mar	Ended ch 31, 021	Er Mar	eriod nded ch 31, 20 (1)
Net asset value, beginning of period	\$	9.35	\$	10.64	\$	10.00	\$	10.00
Activity from investment operations:								
Net investment income (loss) (2)		0.29		0.29		0.21		(0.02)
Net realized and unrealized gain (loss) on investments		(0.92)		(1.21)		0.65		0.02 (8)
Total from investment operations		(0.63)		(0.92)		0.86		(0.00)
Less distributions from:								
Net investment income		(0.29)		(0.37)		(0.22)		
Total distributions		(0.29)		(0.37)		(0.22)		
Net asset value, end of period	\$	8.43	\$	9.35	\$	10.64	\$	10.00
Total return (3)(7)		(6.76)%		(8.94)%		8.70%		0.00%
Net assets, at end of period (000s)	\$	2,099	\$	2,170	\$	300	\$	12
Ratio of gross expenses to average net assets before expense reimbursement or recapture (4)(5)(6) Ratio of net expenses to average net assets after expense		3.02% (10)		3.23% (9)		18.50%		6.29%
reimbursement or recapture (5)(6) Ratio of net investment income (loss) to average net assets		1.50% (10)		1.53% (9)		1.50%		1.50%
(5)(6)		3.40% (10)		2.70% (9)		2.30%		(0.98)%
Portfolio Turnover Rate (7)		404%		639%		143%		314%

⁽¹⁾ The AlphaCentric SWBC Municipal Opportunities Fund Class A commenced operations on December 31, 2019.

- (4) Represents the ratio of expenses to average net assets absent fee waivers and/or expense reimbursements by the manager.
- (5) Does not include the expenses of other investment companies in which the Fund invests.
- (6) Annualized for periods less than one year.
- (7) Not annualized for periods less than one year.
- (8) As required by SEC standard per share calculation methodology, this represents a rebalancing figure derived from other amounts in the financial highlights tables that captures all other changes affecting net asset value per share. This per share gain amount does not correlate to the aggregate of the net realized and unrealized loss in the Statement of Operations for the period ended March 31, 2020, primarily due to the timing of sales and repurchases of the Fund's shares in relation to fluctuating market values of the Fund's portfolio.
- (9) Includes 0.03% for the year ended March 31, 2022 attributed to line of credit fees and deemed extraordinary expenses which are not subject to waiver by the manager.
- (10) Includes 0.00% for the year ended March 31, 2023 attributed to line of credit fees and deemed extraordinary expenses which are not subject to waiver by the manager.

⁽²⁾ Per share amounts calculated using the average shares method.

⁽³⁾ Total return in the above table is historical in nature and represents the rate that the investor would have earned or lost on an investment in the Fund assuming reinvestment of dividends and capital gain distributions, if any, and does not reflect the impact of sales charges. Had the manager not waived and reimbursed a portion of the Fund's expenses, total returns would have been lower.

Class C (MUNCX)	Mar	Ended ch 31,			Mar	Ended ch 31,	Eı Mar	eriod nded rch 31, 20 (1)
Net asset value, beginning of period	\$	9.35	\$	10.65	\$	10.03	\$	10.00
Activity from investment operations:								
Net investment income (loss) (2)		0.23		0.23		0.22		(0.02)
Net realized and unrealized gain (loss) on investments		(0.92)		(1.23)		0.62		0.05 (9)
Total from investment operations		(0.69)		(1.00)		0.84		0.03
Less distributions from:								
Net investment income		(0.22)		(0.30)		(0.22)		
Total distributions		(0.22)		(0.30)		(0.22)		
Net asset value, end of period	\$	8.44	\$	9.35	\$	10.65	\$	10.03
Total return (3)(7)		(7.42)%		(9.69)%		8.47%		0.30%
Net assets, at end of period (000s)	\$	434	\$	473	\$	221	\$	10 (8)
Ratio of gross expenses to average net assets before expense reimbursement or recapture (4)(5)(6) Ratio of net expenses to average net assets after expense		3.77% (11)		3.98% (10)		19.25%		7.04%
reimbursement or recapture (5)(6) Ratio of net investment income (loss) to average net assets		2.25% (11)		2.28% (10)		2.25%		2.25%
(5)(6)		2.65% (11)		1.99% (10)		1.55%		(0.81)%
Portfolio Turnover Rate (7)		404% ` ′		639% ` ′		143%		`314 [′] %

⁽¹⁾ The AlphaCentric SWBC Municipal Opportunities Fund Class C commenced operations on December 31, 2019.

- (3) Total return in the above table is historical in nature and represents the rate that the investor would have earned or lost on an investment in the Fund assuming reinvestment of dividends and capital gain distributions, if any, and does not reflect the impact of sales charges. Had the manager not waived and reimbursed a portion of the Fund's expenses, total returns would have been lower.
- (4) Represents the ratio of expenses to average net assets absent fee waivers and/or expense reimbursements by the manager.
- (5) Does not include the expenses of other investment companies in which the Fund invests.
- (6) Annualized for periods less than one year.
- (7) Not annualized for periods less than one year.
- (8) Actual net assets, not truncated.
- (9) As required by SEC standard per share calculation methodology, this represents a rebalancing figure derived from other amounts in the financial highlights tables that captures all other changes affecting net asset value per share. This per share gain amount does not correlate to the aggregate of the net realized and unrealized loss in the Statement of Operations for the period ended March 31, 2020, primarily due to the timing of sales and repurchases of the Fund's shares in relation to fluctuating market values of the Fund's portfolio.
- (10) Includes 0.03% for the year ended March 31, 2022 attributed to line of credit fees and deemed extraordinary expenses which are not subject to waiver by the manager.
- (11) Includes 0.00% for the year ended March 31, 2023 attributed to line of credit fees and deemed extraordinary expenses which are not subject to waiver by the manager.

⁽²⁾ Per share amounts calculated using the average shares method.

Class I (MUNIX)		r Ended rch 31, 2023	Year Ended March 31, 2022		Year Ended March 31, 2021		E Ma	eriod nded rch 31, 20 (1)
Net asset value, beginning of period	\$	9.36	\$	10.65	\$	10.03	\$	10.00
Activity from investment operations:								
Net investment income (2)		0.32		0.31		0.27		0.04
Net realized and unrealized gain (loss) on investments		(0.94)		(1.20)		0.60		(0.01) (8)
Total from investment operations		(0.62)		(0.89)		0.87		0.03
Less distributions from:								
Net investment income		(0.31)		(0.40)		(0.25)		
Total distributions		(0.31)		(0.40)		(0.25)		
Net asset value, end of period	\$	8.43	\$	9.36	\$	10.65	\$	10.03
Total return (3)(7)		(6.63)%		(8.71)%		8.77%		0.30%
Net assets, at end of period (000s)	\$	7,160	\$	6,252	\$	1,098	\$	383
Ratio of gross expenses to average net assets before expense reimbursement or recapture (4)(5)(6) Ratio of net expenses to average net assets after expense		2.77% (10)		2.98% (9)		18.25%		6.04%
reimbursement or recapture (5)(6)		1.25% (10)		1.28% (9)		1.25%		1.25%
Ratio of net investment income to average net assets (5)(6)		3.64% (10)		2.93% (9)		2.55%		1.64%
Portfolio Turnover Rate (7)		404% ` ´		639% ` ′		143%		314%

- (1) The AlphaCentric SWBC Municipal Opportunities Fund Class I commenced operations on December 31, 2019.
- (2) Per share amounts calculated using the average shares method.
- (3) Total return in the above table is historical in nature and represents the rate that the investor would have earned or lost on an investment in the Fund assuming reinvestment of dividends and capital gain distributions, if any, and does not reflect the impact of sales charges. Had the manager not waived and reimbursed a portion of the Fund's expenses, total returns would have been lower.
- (4) Represents the ratio of expenses to average net assets absent fee waivers and/or expense reimbursements by the manager.
- (5) Does not include the expenses of other investment companies in which the Fund invests.
- (6) Annualized for periods less than one year.
- (7) Not annualized for periods less than one year.
- (8) As required by SEC standard per share calculation methodology, this represents a rebalancing figure derived from other amounts in the financial highlights tables that captures all other changes affecting net asset value per share. This per share gain amount does not correlate to the aggregate of the net realized and unrealized loss in the Statement of Operations for the period ended March 31, 2020, primarily due to the timing of sales and repurchases of the Fund's shares in relation to fluctuating market values of the Fund's portfolio.
- (9) Includes 0.03% for the year ended March 31, 2022 attributed to line of credit fees and deemed extraordinary expenses which are not subject to waiver by the manager.
- (10) Includes 0.00% for the year ended March 31, 2023 attributed to line of credit fees and deemed extraordinary expenses which are not subject to waiver by the manager.

AlphaCentric Premium Opportunity Fund

The following table is intended to help you better understand the Fund's financial performance for the past five years. Certain information reflects financial results for a single Fund share. Total return represents the rate you would have earned (or lost) on an investment in the Fund, assuming reinvestment of all dividends and distributions. This information has been audited by Cohen & Company, Ltd., an independent registered public accounting firm, whose report, along with the Fund's financial statements, is included in the annual report, which is available upon request.

Class A (HMXAX)	Year Ended March 31, 2023	Year Ended March 31, 2022	Year Ended March 31, 2021	Year Ended March 31, 2020	Year Ended March 31, 2019
Net asset value, beginning of year Activity from investmen operations:	\$ 25.14 t	\$ 25.80	\$ 23.12	<u>\$ 18.70</u>	<u>\$ 16.26</u>
Net investment loss (1) Net realized and unrealized gain (loss) on	(0.07)	(0.58)	(0.53)	(0.06)	(0.10)
investments	(1.07)	1.19	3.79	4.48	2.54
Total from investment operations	(1.14)	0.61	3.26	4.42	2.44
Less distributions from:		(4.27)	(0.59)		
Net realized gains Total distributions		(1.27) (1.27)	(0.58) (0.58)		
Net asset value, end of year	\$ 24.00	\$ 25.14	\$ 25.80	\$ 23.12	\$ 18.70
Total return (2)(5)	(4.53)	<u> </u>			
Net assets, at end of year (000s)	\$ 7,452	\$ 6,187	\$ 6,455	\$ 1,722	\$ 1,604
Ratio of gross expenses to average net assets before expense reimbursement or recapture (3)(4) Ratio of net expenses to average net assets after expense	2.37%	2.25%	2.31%	(9) 3.19%	(8) 3.47% (7)
reimbursement or recapture (4) Ratio of net investment	2.24%	2.24%	2.25%	(9) 2.33%	(8) 2.32% (7)
loss to average net assets (4)	(0.31)	% (2.22)%	رِّد (2.11)%	% (9) (0.31)%	% (8) (0.61)% (7)
Portfolio Turnover Rate (5)(6)	0%	5 0%	9%	0%	54%

⁽¹⁾ Per share amounts calculated using the average shares method.

- (3) Represents the ratio of expenses to average net assets absent fee waivers and/or expense reimbursements by the manager.
- (4) Annualized for periods less than one year.
- (5) Not annualized for periods less than one year.
- (6) All securities whose maturity or expiration date at the time of acquisition were one year or less are excluded from the portfolio turnover calculation.
- (7) Includes 0.08% for the year ended March 31, 2019 attributable to margin expense on short sales, which is not subject to waiver by the manager.
- (8) Includes 0.09% for the year ended March 31, 2020 attributable to margin expense on short sales, which is not subject to waiver by the manager.
- (9) Includes 0.01% for the year ended March 31, 2021 attributable to margin expense on short sales, which is not subject to waiver by the manager.

⁽²⁾ Total return in the above table is historical in nature and represents the rate that the investor would have earned or lost on an investment in the Fund assuming reinvestment of dividends and capital gain distributions, if any, and does not reflect the impact of sales charges. Had the manager not waived a portion of the Fund's expenses, total returns would have been lower.

Class C (HMXCX)	Ma	r Ended rch 31, 2023	Ma	r Ended arch 31, 2022	Ma	r Ended rch 31, 2021	Ма	r Ended Irch 31, 2020	Ма	r Ended Irch 31, 2019
Net asset value, beginning of year	\$	24.24	\$	25.10	\$	22.68	\$	18.38	\$	16.10
Activity from investment operations:										<u>_</u>
Net investment loss (1)		(0.29)		(0.75)		(0.71)		(0.25)		(0.23)
Net realized and unrealized gain (loss) on										
investments		(0.99)		1.16		3.71		4.55		2.51
Total from investment operations		(1.28)		0.41		3.00		4.30		2.28
Less distributions from:										
Net realized gains		<u> </u>		(1.27)		(0.58)				_
Total distributions				(1.27)		(0.58)				
Net asset value, end of year	\$	22.96	\$	24.24	\$	25.10	\$	22.68	\$	18.38
Total return (2)(5)		(5.28)%		1.50%		13.29%		23.40%		14.16%
Net assets, at end of year (000s)	\$	1,783	\$	3,652	\$	2,079	\$	164	\$	62
Ratio of gross expenses to average net assets before expense reimbursement or recapture (3)(4)		3.12%		3.00%		3.06% (9)		3.94% (8	١	4.23% (7)
Ratio of net expenses to average net assets after expense reimbursement or recapture						,		,	,	. ,
(4)		2.99%		2.99%		3.00% (9)		3.04% (8)	3.06% (7)
Ratio of net investment loss to average net assets (4)		(1.30)%	,	(2.97)%		(2.88)% (9)	(1.23)% (8	3)	(1.37)% (7)
Portfolio Turnover Rate (5)(6)		0%		0%		9%		0%		54%

⁽¹⁾ Per share amounts calculated using the average shares method.

- (3) Represents the ratio of expenses to average net assets absent fee waivers and/or expense reimbursements by the manager.
- (4) Annualized for periods less than one year.
- (5) Not annualized for periods less than one year.
- (6) All securities whose maturity or expiration date at the time of acquisition were one year or less are excluded from the portfolio turnover calculation.
- (7) Includes 0.07% for the year ended March 31, 2019 attributable to margin expense on short sales, which is not subject to waiver by the manager.
- (8) Includes 0.05% for the year ended March 31, 2020 attributable to margin expense on short sales, which is not subject to waiver by the manager.
- (9) Includes 0.01% for the year ended March 31, 2021 attributable to margin expense on short sales, which is not subject to waiver by the manager.

⁽²⁾ Total return in the above table is historical in nature and represents the rate that the investor would have earned or lost on an investment in the Fund assuming reinvestment of dividends and capital gain distributions, if any, and does not reflect the impact of sales charges. Had the manager not waived a portion of the Fund's expenses, total returns would have been lower.

Class I (HMXIX)	Ma	ar Ended arch 31, 2023		ear Ended larch 31, 2022	 ar Ended arch 31, 2021	 ar Ended arch 31, 2020	Ma	ır Ended arch 31, 2019
Net asset value, beginning of year	\$	25.67	\$	26.25	\$ 23.46	\$ 18.93	\$	16.42
Activity from investment operations:								
Net investment loss (1)		(0.07)		(0.52)	(0.48)	(0.03)		(0.05)
Net realized and unrealized gain (loss) on								
investments		(1.04)		1.21	3.85	4.56		2.56
Total from investment operations		(1.11)		0.69	3.37	4.53		2.51
Less distributions from:								
Net realized gains				(1.27)	(0.58)			<u> </u>
Total distributions				(1.27)	(0.58)	_		
Net asset value, end of year	\$	24.56	\$	25.67	\$ 26.25	\$ 23.46	\$	18.93
Total return (2)(5)		(4.32)%	_	2.51%	14.43%	23.93%		15.29%
Net assets, at end of year (000s)	\$	79,979	\$	167,686	\$ 93,490	\$ 26,792	\$	6,867
Ratio of gross expenses to average net assets before expense reimbursement or recapture (3)(4) Ratio of net expenses to average net assets		2.12%		2.01%	2.06% (9)	2.94% (8)		3.20% (7)
after expense reimbursement or recapture (4) Ratio of net investment loss to average net		1.99%		1.99%	2.00% (9)	2.05% (8)		2.09% (7)
assets (4)		(0.30)%	,	(1.97)%	(1.87)% (9)	(0.13)% (8)		(0.32)% (7)
Portfolio Turnover Rate (5)(6)		0%		0%	9%	0%		54%

⁽¹⁾ Per share amounts calculated using the average shares method.

- (3) Represents the ratio of expenses to average net assets absent fee waivers and/or expense reimbursements by the manager.
- (4) Annualized for periods less than one year.
- (5) Not annualized for periods less than one year.
- (6) All securities whose maturity or expiration date at the time of acquisition were one year or less are excluded from the portfolio turnover calculation.
- (7) Includes 0.10% for the year ended March 31, 2019 attributable to margin expense on short sales, which is not subject to waiver by the manager.
- (8) Includes 0.06% for the year ended March 31, 2020 attributable to margin expense on short sales, which is not subject to waiver by the manager.
- (9) Includes 0.01% for the year ended March 31, 2021 attributable to margin expense on short sales, which is not subject to waiver by the manager.

⁽²⁾ Total return in the above table is historical in nature and represents the rate that the investor would have earned or lost on an investment in the Fund assuming reinvestment of dividends and capital gain distributions, if any, and does not reflect the impact of sales charges. Had the manager not waived a portion of the Fund's expenses, total returns would have been lower.

AlphaCentric Robotics and Automation Fund

The following table is intended to help you better understand the Fund's financial performance since its inception. Certain information reflects financial results for a single Fund share. Total return represents the rate you would have earned (or lost) on an investment in the Fund, assuming reinvestment of all dividends and distributions. This information has been audited by Cohen & Company, Ltd., an independent registered public accounting firm, whose report, along with the Fund's financial statements, is included in the annual report, which is available upon request.

Class A (GNXAX)	Ma	r Ended rch 31, 2023	Ma	r Ended rch 31, 2022	Ма	r Ended Irch 31, 2021	Ma	r Ended rch 31, 2020	Ма	r Ended rch 31, 2019
Net asset value, beginning of year	\$	13.99	\$	17.06	\$	9.63	\$	11.46	\$	12.50
Activity from investment operations:										
Net investment loss (1)		(0.02)		(0.14)		(0.14)		(0.08)		(0.10)
Net realized and unrealized gain (loss) on										
investments		(1.78)		(2.20)		7.57		(1.75)		(0.62)
Total from investment operations		(1.80)		(2.34)		7.43		(1.83)		(0.72)
Less distributions from:										
Net realized gains		(0.58)		(0.73)						(0.32)
Total distributions		(0.58)		(0.73)						(0.32)
Net asset value, end of year	\$	11.61	\$	13.99	\$	17.06	\$	9.63	\$	11.46
Total return (2)(5)		(12.70)%		(14.41)%		77.15%		(15.97)%		(5.29)%
Net assets, at end of year (000s)	\$	3,729	\$	5,853	\$	7,796	\$	4,711	\$	4,450
Ratio of gross expenses to average net assets										
before expense reimbursement or recapture (3)(4) Ratio of net expenses to average net assets after		2.31%		2.02%		2.10%		2.18%		2.41% (6)
expense reimbursement or recapture (4)		1.65%		1.65%		1.65%		1.65%		1.67% (6)
Ratio of net investment loss to average net assets (4)		(0.20)%		(0.85)%		(0.96)%		(0.69)%		(0.84)% (6)
Portfolio Turnover Rate (5)		38%		73%		125%		315%		297%

⁽¹⁾ Per share amounts calculated using the average shares method.

⁽²⁾ Total return in the above table is historical in nature and represents the rate that the investor would have earned or lost on an investment in the Fund assuming reinvestment of dividends and capital gain distributions, if any, and does not reflect the impact of sales charges. Had the manager not waived a portion of the Fund's expenses, total returns would have been lower.

⁽³⁾ Represents the ratio of expenses to average net assets absent fee waivers and/or expense reimbursements by the manager.

⁽⁴⁾ Annualized for periods less than one year.

⁽⁵⁾ Not annualized for periods less than one year.

⁽⁶⁾ Includes 0.02% for the year ended March 31, 2019 attributable to interest expense, which is not subject to waiver by the manager.

Class C (GNXCX)	Year Ended March 31, 2023		Ma	r Ended rch 31, 2022	Year Ended March 31, 2021		Year Ended March 31, 2020		Ma	r Ended rch 31, 2019
Net asset value, beginning of year	\$	13.47	\$	16.57	\$	9.43	\$	11.30	\$	12.43
Activity from investment operations:										
Net investment loss (1)		(0.10)		(0.26)		(0.24)		(0.16)		(0.17)
Net realized and unrealized gain (loss) on										
investments		(1.72)		(2.11)		7.38		<u>(1.71</u>)		(0.64)
Total from investment operations		(1.82)		(2.37)		7.14		(1.87)		(0.81)
Less distributions from:										
Net realized gains		(0.58)		(0.73)						(0.32)
Total distributions		(0.58)		(0.73)						(0.32)
Net asset value, end of year	\$	11.07	\$	13.47	\$	16.57	\$	9.43	\$	11.30
Total return (2)(5)		(13.34)%		(15.03)%		75.72%		(16.55)%		(6.05)%
Net assets, at end of year (000s)	\$	676	\$	1,258	\$	1,258	\$	828	\$	767
Ratio of gross expenses to average net assets before expense reimbursement or recapture										
(3)(4)		3.06%		2.78%		2.85%		2.93%		3.17% (6)
Ratio of net expenses to average net assets after expense reimbursement or recapture (4) Ratio of net investment loss to average net assets		2.40%		2.40%		2.40%		2.40%		2.41% (6)
(4)		(0.96)%		(1.61)%		(1.71)%		(1.47)%		(1.50)% (6)
Portfolio Turnover Rate (5)		38%		73%		125%		315%		297%

⁽¹⁾ Per share amounts calculated using the average shares method.

- (4) Annualized for periods less than one year.
- (5) Not annualized for periods less than one year.
- (6) Includes 0.01% for the year ended March 31, 2019 attributable to interest expense, which is not subject to waiver by the manager.

⁽²⁾ Total return in the above table is historical in nature and represents the rate that the investor would have earned or lost on an investment in the Fund assuming reinvestment of dividends and capital gain distributions, if any, and does not reflect the impact of sales charges. Had the manager not waived a portion of the Fund's expenses, total returns would have been lower.

⁽³⁾ Represents the ratio of expenses to average net assets absent fee waivers and/or expense reimbursements by the manager.

Class I (GNXIX)	Year Ended March 31, 2023		Ma	ar Ended arch 31, 2022	Year Ended March 31, 2021		Year Ended March 31, 2020		Ma	ar Ended arch 31, 2019
Net asset value, beginning of year	\$	14.17	\$	17.23	\$	9.71	\$	11.52	\$	12.54
Activity from investment operations:										
Net investment income (loss) (1)		0.01 (7)		(0.10)		(0.10)		(0.05)		(0.06)
Net realized and unrealized gain (loss) on		(4 = 0)		(0.00)				(4 =0)		(0.04)
investments	_	(1.79)		(2.23)	_	7.62	_	(1.76)		(0.64)
Total from investment operations		(1.78)		(2.33)		7.52		(1.81)		(0.70)
Less distributions from:		>								
Net realized gains	_	(0.58)		(0.73)	_		_			(0.32)
Total distributions	_	(0.58)	_	(0.73)	_		_			(0.32)
Net asset value, end of year	\$	11.81	\$	14.17	\$	17.23	\$	9.71	\$	11.52
Total return (2)(5)		(12.39)%		(14.21)%		77.45%		(15.71)%		(5.11)%
Net assets, at end of year (000s)	\$	27,309	\$	32,289	\$	34,754	\$	20,392	\$	17,968
Ratio of gross expenses to average net assets before expense reimbursement or recapture									· <u> </u>	
(3)(4)		2.06%		1.78%		1.85%		1.93%		2.16% (6)
Ratio of net expenses to average net assets after expense reimbursement or recapture (4)		1.40%		1.40%		1.40%		1.40%		1.42% (6)
Ratio of net investment income (loss) to average net assets (4)		0.03%		(0.60)%		(0.70)%		(0.46)%		(0.53)% (6)
Portfolio Turnover Rate (5)		38%		73%		125%		315%		297%

⁽¹⁾ Per share amounts calculated using the average shares method.

- (3) Represents the ratio of expenses to average net assets absent fee waivers and/or expense reimbursements by the manager.
- (4) Annualized for periods less than one year.
- (5) Not annualized for periods less than one year.
- (6) Includes 0.02% for the year ended March 31, 2019 attributable to interest expense, which is not subject to waiver by the manager.
- (7) Net investment income (loss) per share are balancing amounts necessary to reconcile the change in net asset value per share for the period, and may not accord with the aggregate gains and losses in the Statement of Operations due to share transactions for the period.

⁽²⁾ Total return in the above table is historical in nature and represents the rate that the investor would have earned or lost on an investment in the Fund assuming reinvestment of dividends and capital gain distributions, if any, and does not reflect the impact of sales charges. Had the manager not waived a portion of the Fund's expenses, total returns would have been lower.

AlphaCentric Symmetry Strategy Fund

The following table is intended to help you better understand the Fund's financial performance since its inception. Certain information reflects financial results for a single Fund share. Total return represents the rate you would have earned (or lost) on an investment in the Fund, assuming reinvestment of all dividends and distributions. This information has been audited by Cohen & Company, Ltd., an independent registered public accounting firm, whose report, along with the Fund's financial statements, is included in the annual report, which is available upon request.

Class A (SYMAX)	Year Ended March 31, 2023		Ma	r Ended rch 31, 2022	Mai	r Ended rch 31, 2021	Ended March 31, 2020 (1)		
Net asset value, beginning of period	\$	12.76	\$	11.46	\$	9.75	\$	11.28	
Activity from investment operations:									
Net investment income (loss) (2)		0.08		(80.0)		(0.04)		0.05	
Net realized and unrealized gain (loss) on investments		(0.43)		1.40		1.89		(1.33) (8)	
Total from investment operations		(0.35)		1.32		1.85		(1.28)	
Less distributions from:									
Net investment income		(0.98)		(0.02)		(0.14)		(0.25)	
Net realized gains		(0.13)		<u> </u>					
Total distributions		(1.11)		(0.02)		(0.14)		(0.25)	
Net asset value, end of period	\$	11.30	\$	12.76	\$	11.46	\$	9.75	
Total return (3)(6)		(2.86)%		11.57%		19.11%		(11.64)%	
Net assets, at end of period (000s)	\$	858	\$	211	\$	1,016 (7)	\$	865 (7)	
Ratio of gross expenses to average net assets before expense reimbursement or recapture (4)(5) Ratio of net expenses to average net assets after expense		1.95%		2.38% (11)		2.63% (10)		2.51% (9)	
reimbursement or recapture (5)		1.85%		2.01% (11)		2.26% (10)		2.25% (9)	
Ratio of net investment income (loss) to average net assets (5) Portfolio Turnover Rate (6)		0.65% 362%		(0.54)% (11) 189%		(0.45)% (10) 121%		0.38% (9) 133%	

⁽¹⁾ AlphaCentric Symmetry Strategy Fund Class A commenced operations on August 8, 2019.

- (4) Represents the ratio of expenses to average net assets absent fee waivers and/or expense reimbursements by the manager.
- (5) Annualized for periods less than one year.
- (6) Not annualized for periods less than one year.
- (7) Actual net assets, not truncated.
- (8) As required by SEC standard per share calculation methodology, this represents a rebalancing figure derived from other amounts in the financial highlights tables that captures all other changes affecting net asset value per share. This per share gain amount does not correlate to the aggregate of the net realized and unrealized loss in the Statement of Operations for the period ended March 31, 2020, primarily due to the timing of sales and repurchases of the Fund's shares in relation to fluctuating market values of the Fund's portfolio.
- (9) Includes 0.01% for the period ended March 31, 2020 attributable to margin expense on futures, which is not subject to waiver by the manager.
- (10) Includes 0.02% for the year ended March 31, 2021 attributable to margin expense on futures, which is not subject to waiver by the manager.
- (11) Includes 0.02% for the year ended March 31, 2022 attributable to margin expense on futures, which is not subject to waiver by the manager.

⁽²⁾ Per share amounts calculated using the average shares method.

⁽³⁾ Total return in the above table is historical in nature and represents the rate that the investor would have earned or lost on an investment in the Fund assuming reinvestment of dividends and capital gain distributions, if any, and does not reflect the impact of sales charges. Had the manager not waived a portion of the Fund's expenses, total returns would have been lower.

Class C (SYMCX)	Year Ended March 31, 2023		Ma	r Ended rch 31, 2022	Ma	r Ended rch 31, 2021	E Ma	eriod Inded rch 31, 120 (1)
Net asset value, beginning of period	\$	12.63	\$	11.42	\$	9.75	\$	11.28
Activity from investment operations: Net investment income (loss) (2) Net realized and unrealized gain (loss) on		0.01		(0.15)		(0.12)		(0.00) (7)
investments		(0.44)		1.36		1.88		(1.33) (9)
Total from investment operations		(0.43)		1.21		1.76		(1.33)
Less distributions from:								
Net investment income		(0.96)		_		(0.09)		(0.20)
Net realized gains		(0.13)						
Total distributions		(1.09)				(0.09)		(0.20)
Net asset value, end of period	\$	11.11	\$	12.63	\$	11.42	\$	9.75
Total return (3)(6)		(3.53)%		10.60%		18.10%		(11.97)%
Net assets, at end of period (000s)	\$	954	\$	9	\$	1,013 (8)	\$	864 (8)
Ratio of gross expenses to average net assets before expense reimbursement or recapture (4)(5) Ratio of net expenses to average net assets after		2.70%		3.12% (12)		3.37% (11)		3.26% (10)
expense reimbursement or recapture (5) Ratio of net investment income (loss) to average net		2.60%		2.76% (12)		3.01% (11)		3.00% (10)
assets (5) Portfolio Turnover Rate (6)		0.06% 362%		(1.29)% (12 189%)	(1.20)% (11) 121%		(0.16)% (10) 133%

⁽¹⁾ AlphaCentric Symmetry Strategy Fund Class C commenced operations on August 8, 2019.

- (2) Per share amounts calculated using the average shares method.
- (3) Total return in the above table is historical in nature and represents the rate that the investor would have earned or lost on an investment in the Fund assuming reinvestment of dividends and capital gain distributions, if any, and does not reflect the impact of sales charges. Had the manager not waived a portion of the Fund's expenses, total returns would have been lower.
- (4) Represents the ratio of expenses to average net assets absent fee waivers and/or expense reimbursements by the manager.
- (5) Annualized for periods less than one year.
- (6) Not annualized for periods less than one year.
- (7) Less than \$0.01
- (8) Actual net assets, not truncated.
- (9) As required by SEC standard per share calculation methodology, this represents a rebalancing figure derived from other amounts in the financial highlights tables that captures all other changes affecting net asset value per share. This per share gain amount does not correlate to the aggregate of the net realized and unrealized loss in the Statement of Operations for the period ended March 31, 2020, primarily due to the timing of sales and repurchases of the Fund's shares in relation to fluctuating market values of the Fund's portfolio.
- (10) Includes 0.01% for the period ended March 31, 2020 attributable to margin expense on futures, which is not subject to waiver by the manager.
- (11) Includes 0.02% for the year ended March 31, 2021 attributable to margin expense on futures, which is not subject to waiver by the manager.
- (12) Includes 0.02% for the year ended March 31, 2022 attributable to margin expense on futures, which is not subject to waiver by the manager.

Class I (SYMIX)	Ma	ar Ended arch 31, 2023	 ar Ended arch 31, 2022	Ma	ar Ended arch 31, 2021	E Ma	eriod nded rch 31, 20 (1)
Net asset value, beginning of period	\$	12.75	\$ 11.44	\$	9.75	\$	11.28
Activity from investment operations:		-					
Net investment income (loss) (2)		0.08	(0.04)		(0.02)		0.07
Net realized and unrealized gain (loss) on investments		(0.40)	1.38		1.89		(1.33) (7)
Total from investment operations		(0.32)	 1.34		1.87		(1.26)
Less distributions from:							
Net investment income		(1.00)	(0.03)		(0.18)		(0.27)
Net realized gains		(0.13)	<u> </u>				
Total distributions		(1.14)	(0.03)		(0.18)		(0.27)
Net asset value, end of period	\$	11.30	\$ 12.75	\$	11.44	\$	9.75
Total return (3)(6)		(2.65)%	11.74%		19.37%		(11.47)%
Net assets, at end of period (000s)	\$	48,961	\$ 34,898	\$	36,619	\$	30,845
Ratio of gross expenses to average net assets before expense reimbursement or recapture (4)(5) Ratio of net expenses to average net assets after expense		1.70%	 2.12% (10)		2.38% (9)		2.26% (8)
reimbursement or recapture (5) Ratio of net investment income (loss) to average net		1.60%	1.76% (10)		2.01% (9)		2.00% (8)
assets (5) Portfolio Turnover Rate (6)		0.71% 362%	(0.29)% (10) 189%		(0.21)% (9) 121%		0.96% (8) 133%

⁽¹⁾ AlphaCentric Symmetry Strategy Fund Class I commenced operations on September 1, 2014 and does not include performance prior to August 8, 2019 when Class I shares were previously shares of a private fund.

- (2) Per share amounts calculated using the average shares method.
- (3) Total return in the above table is historical in nature and represents the rate that the investor would have earned or lost on an investment in the Fund assuming reinvestment of dividends and capital gain distributions, if any, and does not reflect the impact of sales charges. Had the manager not waived a portion of the Fund's expenses, total returns would have been lower.
- (4) Represents the ratio of expenses to average net assets absent fee waivers and/or expense reimbursements by the manager.
- (5) Annualized for periods less than one year.
- (6) Not annualized for periods less than one year.
- (7) As required by SEC standard per share calculation methodology, this represents a rebalancing figure derived from other amounts in the financial highlights tables that captures all other changes affecting net asset value per share. This per share gain amount does not correlate to the aggregate of the net realized and unrealized loss in the Statement of Operations for the period ended March 31, 2020, primarily due to the timing of sales and repurchases of the Fund's shares in relation to fluctuating market values of the Fund's portfolio.
- (8) Includes 0.01% for the period ended March 31, 2020 attributable to margin expense on futures, which is not subject to waiver by the manager.
- (9) Includes 0.02% for the year ended March 31, 2021 attributable to margin expense on futures, which is not subject to waiver by the manager.
- (10) Includes 0.02% for the year ended March 31, 2022 attributable to margin expense on futures, which is not subject to waiver by the manager.

APPENDIX A:

INTERMEDIARY-SPECIFIC SALES CHARGE REDUCTIONS AND WAIVERS

Specific intermediaries may have different policies and procedures regarding the availability of sales charge reductions and waivers, which are discussed below. In all instances, it is the shareholder's responsibility to notify the Fund or the shareholder's financial intermediary at the time of purchase of any relationship or other facts qualifying the shareholder for sales charge reductions or waivers.

The information below was provided by the Financial Intermediary. The Fund is not responsible for the accuracy of the information.

MERRILL LYNCH

Shareholders purchasing Fund shares through a Merrill Lynch platform or account will be eligible only for the following load waivers (front-end sales charge waivers and contingent deferred, or back-end, sales charge waivers) and discounts, which may differ from those disclosed elsewhere in this Fund's prospectus or SAI.

Front-end Sales Load Waivers on Class A Shares available at Merrill Lynch

- Employer-sponsored retirement, deferred compensation and employee benefit plans (including health savings accounts) and trusts used to fund those plans, provided that the shares are not held in a commission-based brokerage account and shares are held for the benefit of the plan.
- Shares purchased by a 529 Plan (does not include 529 Plan units or 529-specific share classes or equivalents).
- Shares purchased through a Merrill Lynch affiliated investment advisory program.
- Shares exchanged due to the holdings moving from a Merrill Lynch affiliated investment advisory program to a Merrill Lynch brokerage (non-advisory) account pursuant to Merrill Lynch's policies relating to sales load discounts and waivers.
- Shares purchased by third party investment advisors on behalf of their advisory clients through Merrill Lynch's platform.
- Shares of funds purchased through the Merrill Edge Self-Directed platform.
- Shares purchased through reinvestment of capital gains distributions and dividend reinvestment when purchasing shares of the same fund (but not any other fund within the fund family).
- Shares exchanged from Class C (i.e., level-load) shares of the same fund pursuant to Merrill Lynch's policies relating to sales load discounts and waivers.
- Employees and registered representatives of Merrill Lynch or its affiliates and their family members.
- Directors or Trustees of the Fund, and employees of the Fund's investment adviser or any of its affiliates, as described in this prospectus.
- Eligible shares purchased from the proceeds of redemptions within the same fund family, provided (1) the repurchase occurs within 90 days following the redemption, (2) the redemption and purchase occur in the same account, and (3) redeemed shares were subject to a front-end or deferred sales load (known as Rights of Reinstatement). Automated transactions (i.e., systematic purchases and withdrawals) and purchases made after shares are automatically sold to pay Merrill Lynch's account maintenance fees are not eligible for reinstatement.

CDSC Waivers on A, B and C Shares available at Merrill Lynch

- Death or disability of the shareholder,
- Shares sold as part of a systematic withdrawal plan as described in the Fund's prospectus.
- Return of excess contributions from an IRA Account
- Shares sold as part of a required minimum distribution for IRA and retirement accounts pursuant to the Internal Revenue Code.
- Shares sold to pay Merrill Lynch fees but only if the transaction is initiated by Merrill Lynch.
- Shares acquired through a right of reinstatement.
- Shares held in retirement brokerage accounts, that are exchanged for a lower cost share class due to transfer to certain fee based

accounts or platforms (applicable to A and C shares only).

• Shares received through an exchange due to the holdings moving from a Merrill Lynch affiliated investment advisory program to a Merrill Lynch brokerage (non-advisory) account pursuant to Merrill Lynch's policies relating to sales load discounts and waivers.

Front-end load Discounts Available at Merrill Lynch: Breakpoints, Rights of Accumulation & Letters of Intent

- Breakpoints as described in this prospectus.
- Rights of Accumulation (ROA) which entitle shareholders to breakpoint discounts as described in the Fund's prospectus will
 be automatically calculated based on the aggregated holding of fund family assets held by accounts (including 529 program
 holdings, where applicable) within the purchaser's household at Merrill Lynch. Eligible fund family assets not held at Merrill
 Lynch may be included in the ROA calculation only if the shareholder notifies his or her financial advisor about such assets.
- Letters of Intent (LOI) which allow for breakpoint discounts based on anticipated purchases within a fund family, through Merrill Lynch, over a 13-month period of time.

RBC CAPITAL MARKETS, LLC ("RBC")

Front-end Sales Load Waivers on Class A Shares available at RBC

• Employer-sponsored retirement plans.

RAYMOND JAMES & ASSOCIATES, INC., RAYMOND JAMES FINANCIAL SERVICES, INC. & EACH ENTITY'S AFFILIATES ("Raymond James")

Effective March 1, 2019, shareholders purchasing fund shares through a Raymond James platform or account, or through an introducing broker-dealer or independent registered investment adviser for which Raymond James provides trade execution, clearance, and/or custody services, will be eligible only for the following load waivers (front-end sales charge waivers and contingent deferred, or backend, sales charge waivers) and discounts, which may differ from those disclosed elsewhere in this fund's prospectus or SAI.

Front-end sales load waivers on Class A shares available at Raymond James

- Shares purchased in an investment advisory program.
- Shares purchased within the same fund family through a systematic reinvestment of capital gains and dividend distributions.
- Employees and registered representatives of Raymond James or its affiliates and their family members as designated by Raymond James.
- Shares purchased from the proceeds of redemptions within the same fund family, provided (1) the repurchase occurs within 90 days following the redemption, (2) the redemption and purchase occur in the same account, and (3) redeemed shares were subject to a front-end or deferred sales load (known as Rights of Reinstatement).
- A shareholder in the Fund's Class C shares will have their shares converted at net asset value to Class A shares (or the
 appropriate share class) of the Fund if the shares are no longer subject to a CDSC and the conversion is in line with the policies
 and procedures of Raymond James.
- Death or disability of the shareholder.
- Shares sold as part of a systematic withdrawal plan as described in the fund's prospectus.
- Return of excess contributions from an IRA Account.
- Shares sold as part of a required minimum distribution for IRA and retirement accounts due to the shareholder reaching the qualified age based on applicable IRS regulations as described in the fund's prospectus.
- Shares sold to pay Raymond James fees but only if the transaction is initiated by Raymond James.
- Shares acquired through a right of reinstatement.

Front-end load discounts available at Raymond James: breakpoints, rights of accumulation, and/or letters of intent

- Breakpoints as described in this prospectus.
- Rights of accumulation which entitle shareholders to breakpoint discounts will be automatically calculated based on the
 aggregated holding of fund family assets held by accounts within the purchaser's household at Raymond James. Eligible fund

family assets not held at Raymond James may be included in the calculation of rights of accumulation only if the shareholder notifies his or her financial advisor about such assets.

• Letters of intent which allow for breakpoint discounts based on anticipated purchases within a fund family, over a 13-month time period. Eligible fund family assets not held at Raymond James may be included in the calculation of letters of intent only if the shareholder notifies his or her financial advisor about such assets.

JANNEY MONTGOMERY SCOTT LLC (Income Opportunities Fund, Premium Opportunity Fund and Robotics and Automation Fund only)

Effective May 1, 2020, if you purchase fund shares through a Janney Montgomery Scott LLC ("Janney") brokerage account, you will be eligible for the following load waivers (front-end sales charge waivers and contingent deferred sales charge ("CDSC"), or back-end sales charge, waivers) and discounts, which may differ from those disclosed elsewhere in this fund's Prospectus or SAI.

Front-end sales charge* waivers on Class A shares available at Janney

- Shares purchased through reinvestment of capital gains distributions and dividend reinvestment when purchasing shares of the same fund (but not any other fund within the fund family).
- Shares purchased by employees and registered representatives of Janney or its affiliates and their family members as designated by Janney.
- Shares purchased from the proceeds of redemptions within the same fund family, provided (1) the repurchase occurs within ninety (90) days following the redemption, (2) the redemption and purchase occur in the same account, and (3) redeemed shares were subject to a front-end or deferred sales load (i.e., right of reinstatement).
- Employer-sponsored retirement plans (e.g., 401(k) plans, 457 plans, employer-sponsored 403(b) plans, profit sharing and money purchase pension plans and defined benefit plans). For purposes of this provision, employer-sponsored retirement plans do not include SEP IRAs, Simple IRAs, SAR-SEPs or Keogh plans.
- Shares acquired through a right of reinstatement.
- Class C shares that are no longer subject to a contingent deferred sales charge and are converted to Class A shares of the same fund pursuant to Janney's policies and procedures.

CDSC waivers on Class A and C shares available at Janney

- Shares sold upon the death or disability of the shareholder.
- Shares sold as part of a systematic withdrawal plan as described in the fund's Prospectus.
- Shares purchased in connection with a return of excess contributions from an IRA account.
- Shares sold as part of a required minimum distribution for IRA and other retirement accounts due to the shareholder reaching age 70½ as described in the fund's Prospectus.
- Shares sold to pay Janney fees but only if the transaction is initiated by Janney.
- Shares acquired through a right of reinstatement.
- Shares exchanged into the same share class of a different fund.

Front-end sales charge* discounts available at Janney: breakpoints, rights of accumulation, and/or letters of intent

- Breakpoints as described in the fund's Prospectus.
- Rights of accumulation ("ROA"), which entitle shareholders to breakpoint discounts, will be automatically calculated based on the aggregated holding of fund family assets held by accounts within the purchaser's household at Janney. Eligible fund family assets not held at Janney may be included in the ROA calculation only if the shareholder notifies his or her financial advisor about such assets.
- Letters of intent which allow for breakpoint discounts based on anticipated purchases within a fund family, over a 13-month
 time period. Eligible fund family assets not held at Janney Montgomery Scott may be included in the calculation of letters of
 intent only if the shareholder notifies his or her financial advisor about such assets.
- * Also referred to as an "initial sales charge."

STIFEL, NICOLAUS & COMPANY, INCORPORATED ("Stifel")

Effective July 1, 2020, shareholders purchasing Fund shares through a Stifel platform or account or who own shares for which Stifel or an affiliate is the broker-dealer of record are eligible for the following additional sales charge waiver.

Front-end Sales Load Waiver on Class A Shares

• Class C shares that have been held for more than seven (7) years will be converted to Class A shares of the same Fund pursuant to Stifel's policies and procedures.

All other sales charge waivers and reductions described elsewhere in the Fund' Prospectus or SAI still apply.

ROBERT W. BAIRD & CO. ("Baird")

Effective June 15, 2020, shareholders purchasing fund shares through a Baird platform or account will only be eligible for the following sales charge waivers (front-end sales charge waivers and CDSC waivers) and discounts, which may differ from those disclosed elsewhere in this prospectus or the SAI.

Front-End Sales Charge Waivers on Investors A-shares Available at Baird

- Shares purchased through reinvestment of capital gains distributions and dividend reinvestment when purchasing shares of the same fund
- Shares purchase by employees and registers representatives of Baird or its affiliate and their family members as designated by Baird
- Shares purchased using the proceeds of redemptions from a xxxx Fund, provided (1) the repurchase occurs within 90 days following the redemption, (2) the redemption and purchase occur in the same accounts, and (3) redeemed shares were subject to a front-end or deferred sales charge (known as rights of reinstatement)
- A shareholder in the Funds Investor C Shares will have their share converted at net asset value to Investor A shares of the same fund if the shares are no longer subject to CDSC and the conversion is in line with the policies and procedures of Baird
- Employer-sponsored retirement plans or charitable accounts in a transactional brokerage account at Baird, including 401(k) plans, 457 plans, employer-sponsored 403(b) plans, profit sharing and money purchase pension plans and defined benefit plans. For purposes of this provision, employer-sponsored retirement plans do not include SEP IRAs, Simple IRAs or SAR-SEPs

CDSC Waivers on Investor A and C shares Available at Baird

- Shares sold due to death or disability of the shareholder
- Shares sold as part of a systematic withdrawal plan as described in the Fund's Prospectus
- Shares bought due to returns of excess contributions from an IRA Account
- Shares sold as part of a required minimum distribution for IRA and retirement accounts due to the shareholder reaching the qualified age based on applicable Internal Revenue Service regulations as described in the Fund's prospectus
- Shares sold to pay Baird fees but only if the transaction is initiated by Baird
- Shares acquired through a right of reinstatement

Front-End Sales Charge Discounts Available at Baird: Breakpoints and/or Rights of Accumulations

- Breakpoints as described in this prospectus
- Rights of accumulations which entitles shareholders to breakpoint discounts will be automatically calculated based on the
 aggregated holding of xxxx assets held by accounts within the purchaser's household at Baird. Eligible xxxx assets not held
 at Baird may be included in the rights of accumulations calculation only if the shareholder notifies his or her financial advisor
 about such assets
- Letters of Intent (LOI) allow for breakpoint discounts based on anticipated purchases of xxxx through Baird, over a 13-month period of time

MORGAN STANLEY WEALTH MANAGEMENT

Effective July 1, 2018, shareholders purchasing Fund shares through a Morgan Stanley Wealth Management ("Morgan Stanley") transactional brokerage account will be eligible only for the following front-end sales charge waivers with respect to Class A shares, which may differ from and may be more limited than those disclosed elsewhere in this Funds' Prospectus or SAI.

Front-end Sales Charge Waivers on Class A Shares available at Morgan Stanley

- Employer-sponsored retirement plans (e.g., 401(k) plans, 457 plans, employer-sponsored 403(b) plans, profit sharing and money purchase pension plans and defined benefit plans). For purposes of this provision, employer-sponsored retirement plans do not include SEP IRAs, Simple IRAs, SAR-SEPs or Keogh plans
- Morgan Stanley employee and employee-related accounts according to Morgan Stanley's account linking rules
- Shares purchased through reinvestment of dividends and capital gains distributions when purchasing shares of the same fund
- Shares purchased through a Morgan Stanley self-directed brokerage account
- Class C (i.e., level-load) shares that are no longer subject to a contingent deferred sales charge and are converted to Class A shares of the same fund pursuant to Morgan Stanley Wealth Management's share class conversion program
- Shares purchased from the proceeds of redemptions within the same fund family, provided (i) the repurchase occurs within 90 days following the redemption, (ii) the redemption and purchase occur in the same account, and (iii) redeemed shares were subject to a front-end or deferred sales charge.

The information disclosed in the appendix is part of, and incorporated in, the prospectus

PRIVACY NOTICE

MUTUAL FUND SERIES TRUST

Rev. August 2021

FACTS

WHAT DOES MUTUAL FUND SERIES TRUST DO WITH YOUR PERSONAL INFORMATION?

Why?

Financial companies choose how they share your personal information. Federal law gives consumers the right to limit some, but not all sharing. Federal law also requires us to tell you how we collect, share, and protect your personal information. Please read this notice carefully to understand what we do.

What?

The types of personal information we collect and share depends on the product or service that you have with us. This information can include:

- Social Security number and wire transfer instructions
- account transactions and transaction history
- •investment experience and purchase history

When you are *no longer* our customer, we continue to share your information as described in this notice.

How?

All financial companies need to share customers' personal information to run their everyday business. In the section below, we list the reasons financial companies can share their customers' personal information; the reasons Mutual Fund Series Trust chooses to share; and whether you can limit this sharing.

Reasons we can share your personal information:	Does Mutual Fund Series Trust share information?	Can you limit this sharing?
For our everyday business purposes - such as to process your transactions, maintain your account(s), respond to court orders and legal investigations, or report to credit bureaus.	YES	NO
For our marketing purposes - to offer our products and services to you.	NO	We don't share
For joint marketing with other financial companies.	NO	We don't share
For our affiliates' everyday business purposes - information about your transactions and records.	NO	We don't share
For our affiliates' everyday business purposes - information about your credit worthiness.	NO	We don't share
For our affiliates to market to you	NO	We don't share
For non-affiliates to market to you	NO	We don't share

PRIVACY NOTICE

MUTUAL FUND SERIES TRUST

What we do:	
How does Mutual Fund Series Trust protect my personal information?	To protect your personal information from unauthorized access and use, we use security measures that comply with federal law. These measures include computer safeguards and secured files and buildings.
	Our service providers are held accountable for adhering to strict policies and procedures to prevent any misuse of your nonpublic personal information.
How does Mutual Fund Series Trust collect my personal information?	 We collect your personal information, for example, when you: open an account or deposit money direct us to buy securities or direct us to sell your securities seek advice about your investments We also collect your personal information from others, such as credit bureaus, affiliates, or other companies.
Why can't I limit all sharing?	 Federal law gives you the right to limit only: sharing for affiliates' everyday business purposes – information about your creditworthiness. affiliates from using your information to market to you. sharing for non-affiliates to market to you.
	State laws and individual companies may give you additional rights to limit sharing.

Definitions	
Affiliates	Companies related by common ownership or control. They can be financial and non-financial companies. • Mutual Fund Series Trust does not share with affiliates.
Non-affiliates	Companies not related by common ownership or control. They can be financial and non-financial companies.
	Mutual Fund Series Trust doesn't share with non-affiliates so they can market to you.
Joint marketing	A formal agreement between nonaffiliated financial companies that together market financial products or services to you.
	Mutual Fund Series Trust doesn't jointly market.

QUESTIONS? CALL	Alpha Centric	844-223-8637
	Catalyst	866-447-4228
	Day Hagan	877-329-4246
	Empiric	888-839-7424
	Eventide	877-771-3836
	JAG	855-552-4596

FOR MORE INFORMATION

Several additional sources of information are available to you. The Statement of Additional Information ("SAI"), incorporated into this Prospectus by reference, contains detailed information on Fund policies and operations, including policies and procedures relating to the disclosure of portfolio holdings by the Funds' affiliates. Annual and semi-annual reports contain management's discussion of market conditions and investment strategies that significantly affected each Fund's performance results as of the Fund's latest semi-annual or annual fiscal year end.

Call the Funds at 1-844-ACFUNDS (1-844-223-8637) to request free copies of the SAI, the annual report and the semi-annual report, to request other information about the Funds and to make shareholder inquiries. You may also obtain this information from the Funds' internet site at www.AlphaCentricFunds.com.

You may obtain reports and other information about the Funds on the EDGAR Database on the SEC's Internet site at http://www.sec.gov, and copies of this information may be obtained, after paying a duplicating fee, by electronic request at the following e-mail address: publicinfo@sec.gov, or by writing the SEC's Public Reference Section, Washington, D.C. 20549-0102.

Investment Company Act File No. 811-21872